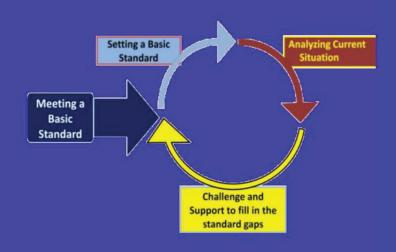
Minimum Service Standards (MSS)



Checklist to Identify the Gaps in Quality Improvement of Secondary Hospitals with Basic Services



Government of Nepal
Ministry of Health and Population
Quality Standards and Regulation Division

Government of Nepal



Ministry of Health and Population

262987 262590 Phone: 4. 262802 262706 262935 262862





Ramshahpath, Kathmandu Nepal



Date: 2075, Paush

MESSAGE

The Constitution of Nepal 2072 has promulgated health as a fundamental human right. The Ministry of Health and Population (MoHP) is responsible for overall policy formulation, planning, organization and coordination in the health sector. The National Health Policy 2014, the Nepal Health Sector Strategy 2015-2020 and the Public Health Service Act 2018 provisions for quality health care delivery.

Ensuring quality health care is a major concern for the MoHP. Various initiatives have been implemented in the past to improve quality of care. The Minimum Service Standards (MSS), a self-assessment tool for hospitals will be an effective tool to ensure the enabling environment for both service providers and service users to achieve the goal of quality health care for all. The MSS focuses on the holistic aspect of hospital strengthening through improved Governance and Management, Clinical Service Management and Hospital Support Services. The MoHP in coordination with Provincial and Local governments including partners will implement MSS across all levels of health facilities for ensuring quality of health care to all citizens. The implementation of MSS demands integrated planning and budgeting in the components demanded for any service provision.

I acknowledge the leading role of Quality Assessment and Regulation Division in development of the MSS and the support provided by the partners. The MoHP remains committed in leading the successful implementation of MSS throughout the hospitals in the country.

Upendra Yadav


Deputy Prime Minister and

Minister of Health and Population

Government of Nepal



Ministry of Health and Population



Ramshahpath, Kathmandu Nepal

Phone: 4.





Date: 2075, Paush

The Constitution of Nepal 2015 has promulgated health as a fundamental human right. The Nepal Health Sector Strategy 2015-2020 is the guiding document for the health sector and emphasizes quality as an integral component of health service. The Public Health Service Act 2018 has also provisions of quality health care including delivery of quality Basic Health Care Services to all.

For the Ministry of Health and Population (MoHP), it is therefore essential to have the readiness standards to ensure availability for quality health care services at the point of delivery. The Minimum Service Standards (MSS) for health facilities has been instrumental in this regard. Since 2014, the MSS has been successfully implemented in all districts level hospitals which is now being planned for all levels of health facilities. Therefore, the updated standards for Primary hospitals and development of MSS for Secondary and Tertiary Hospitals will be helpful to improve the readiness for quality health services at all levels of health care. The MSS will also be an important monitoring tool for all three levels of government to plan and budget accordingly for improvement in quality of care.

I acknowledge the leading role of Quality Assessment and Regulation Division of MoHP and support of all the partners in developing the MSS. Implementing MSS and continuous monitoring will help to ensure enabling environment for quality service provision. Therefore, expansion of MSS at all levels of hospital is a priority of MoHP and I look forward for the continued support and commitment of partners in implementing the MSS.

Hon. Dr. Surendra Kumar Yadav

State Minister

Ministryof Health and Population



Government of Nepal Ministry of Health and Population

262987 262590 Phone: 4. 262802 262706 262935 262862

Ramshahpath, Kathmandu Nepal



PREAMBLE

In line with the National Health Policy 2014, the Nepal Health Sector Strategy 2015-20 and its implementation plan and the Public Health Service Act 2018; the Minimum Service Standards (MSS) for Hospitals will be a milestone in improving the readiness of the hospitals to deliver quality health care service. The MSS tries to bring together the existing standards, protocols, guidelines and tools into a comprehensive document for assessment of all levels of hospitals in order to improve quality of care. The self-assessment through MSS provides information on existing gaps to be addressed in order to prepare the hospitals to deliver quality health services. It will also serve as a continuous monitoring tool for all levels of government which is crucial in ensuring quality health care in hospitals.

The standards are organized in three aspects, namely; Governance and Management, Clinical Service Management and Hospital Support Services. I hope our hospital management committees, medical superintendents, related staffs and partner organizations will use these standards for strengthening hospitals in order to improve the overall quality of care.

The contribution of Dr Dipendra Raman Singh, Chief Quality Assessment and Regulation Division and his team, and all staff involved in developing this important document is noteworthy. I would also like to acknowledge the support of the partners involved in finalizing these standards, particularly the Nick Simon's Institute, the DFID/Nepal Health Sector Support Program, and WHO Nepal for their constant effort to bring this document into its current form. I look forward for the successful implementation of MSS throughout the hospitals in the country.

Dr. Justina Chaudhary Secretary

Date: 2075, Paush

Government of Nepal



Ministry of Health and Population

Phone: 4. 262987 262590 262802 262706 262935 262862



Ramshahpath, Kathmandu Nepal



Date: 2075, Paush

PREFACE

The National Health Policy, the Nepal Health Sector Strategy 2015-20 and the Public Health Service Act emphasizes delivery of quality health care. The learnings from the implementation of MSS since 2014 at district level hospitals have been encouraging and therefore, Ministry of Health and Population (MoHP) was committed to develop MSS for all levels of hospitals. The development of the MSS for hospitals has been done through extensive consultations with MSS implementing hospitals, experts and partners. I hope that implementation of MSS will not only help to strengthen the hospital management but will also be an effective tool for monitoring the hospitals by each level of government.

The implementation of MSS will take into account evidence based planning and budgeting for the identified gaps of the hospitals. These planned investments must be aligned with each other to make the hospitals ready for the services from holistic dimension of governance, clinical service and support service management. The MoHP stays committed in supporting hospitals as relevant in addressing the gap areas and urges the financial and technical support from all level of the government. And being a rolling document the revisions and update will be regulated as per need.

I extend my heartfelt gratitude to the contribution of Dr. Dipendra Raman Singh, Chief Quality Assessment and Regulation Division and his team, provincial health directorate and all the other divisions of MoHP and DoHS for their contribution. I would also like to acknowledge the contribution of experts and partners in supporting MoHP in developing this document and hope for the continued support of all in the implementation of MSS.

Mr. Kedar Bahadur Adhikari

Kalukari

Secretary

Ministry of Health and Population

Government of Nepal



Ref.:

Ministry of Health and Population

262987 262590 Phone: 4. 262802 262706 262935





Ramshahpath, Kathmandu Nepal

FOREWORD



The Minimum Service Standards for Hospitals is a milestone for overall health system that sets in the basics for the readiness and availability of services claimed to provide. The MSS tries to bring together the existing, guidelines, tools, standards, protocols and advocates for readiness in order to improve quality care in the hospitals and thus utilization of its services.

The Minimum Service Standards (MSS) for hospitals will be an important milestone for strengthening the hospital management and health services to realize the policy commitments of Ministry of Health and Population to ensure quality health care for all. The MSS for primary hospital is the revision of the MSS for District level hospitals, while those of Secondary and Tertiary have been developed in line with the commitment in the Nepal Health Sector Strategy 2015-20.

Minimum Service Standards is a self-assessment tool to identify the readiness gaps to deliver quality health services. Following the identification of gap the action plans is developed by the hospitals for improvement. Thus developed action plans demand both financial and technical support and require proper planning and budgeting. The investments made need to be integrated to see the overall dimensions of management as structured in MSS including the Governance and Management, Clinical Service Management and Hospital Support Services.

I would like to acknowledge the contribution of Chief Quality Assessment and Regulation Division, the members of the Technical Working Group, subject experts, reviewers and technical coordinator in developing this important document. I look forward for the successful implementation of MSS throughout the hospitals in the country and hope that the learnings will be documented to inform the revision of MSS in due course of time.

Date: 2075, Paush

Dr. Sushil Nath Pyakurel

Chief Specialist

Ministry of Health and Population



Government of Nepal Ministry of Health & Population

DEPARTMENT OF HEALTH SERVICES

Tel. : 4261436 : 4261712 Fax : 4262238

Pachali, Teku Kathmandu, Nepal





PREFACE

The Minimum Service Standards for Hospitals was pioneered in 2014 as Minimum Service Standards for District Hospital under the Hospital Management Strengthening Program of Ministry of Health and Population (MoHP) with support from Nick Simons Institute. During inception of Minimum Service Standards (MSS), it was taken up as a living document which will be updated and revised after being rolled out nationwide, till date the MSS for District Hospitals has been rolled successfully in 83 district level hospitals. With the revision envisioned from the very beginning, the available learnings from the implementation and the federal context, the MSS for District Hospitals has been given the present shape of MSS for Primary Hospitals, while MSS for Secondary and Tertiary Hospitals have been developed.

As a person involved since the inception of the Minimum Service Standards, I can see the positive changes that MSS has brought which is visible in the MSS implementing hospitals. The change was possible only through evidence informed action plans developed from assessments which were supported by holistic dimensions of governance, clinical services and support services management covered by budgeting and regular follow up. In the development of MSS these learnings have been incorporated through robust consultations with implementing hospitals, subject experts and Technical Working Group members. Their contribution in bringing the document to its current shape is admirable. MSS is based on the principle of evidence-based activities in itself, it will be revised as per required updates.

I would like to thank Chief of Quality Assessment and Regulation Division, all the other departments of DoHS who contributed their technical expertise in developing this document. I also acknowledge the support of partners particularly, the Nick Simons Institute, DFID/ Nepal Health Sector Support Program and WHO Nepal for their assistance in this important undertaking and look forward for their continued support in implementing the MSS at all levels of Hospitals.

Date:2075,Paush

Dr. Guna Raj Lohani Director General

Department of Health Services

Executive Summary

Minimum Service Standards (MSS) for hospitals is the service readiness and availability of tool for optimal requirement of the hospitals to provide minimum services that are expected from them. This tool entails for preparation of service provision and elements of service utilization that are deterministic towards functionality of hospital to enable working environment for providers and provide resources for quality health service provision. MSS for hospitals reflect the optimally needed minimum criteria for services to be provide but in itself is not an "ideal" list of the maximum standards. This checklist of MSS is different than a program specific quality improvement tool as it will outline the equipment, supplies, furniture, human resource required for carrying out service but not detail out the standards operating procedures of any service.

The results of Nepal Health Facility Survey 2015 showed that among the health facilities that were assessed only 13 percent of them had all seven basic equipment items- adult weighing scale, child weighing scale, infant weighing scale, thermometer, stethoscope, blood pressure apparatus and a light source for service provision. The availability of all supplies and equipments defined for standard precaution control was as low as 0.2%, all basic laboratory services in 12% and only 3% facilities had client feedback mechanism in place. This was an alarming situation. During that period, minimum service standards was rolled out in 83 district level hospitals and was evident to contribute in quality of services provided by hospitals with instances of improved governance, management, clinical and support services. This encouraged MoHP to put on its efforts on setting the minimum service standards for hospitals secondary and tertiary levels and at the same time contextual revision of MSS for district hospitals to set MSS for primary level hospitals. The revision and development of the tool took into series of steps beginning with formulation of Technical Working Group and selection of subject experts and technical coordinator and consultative workshops and meetings (Figure: Process of MSS revision and development). The key guiding documents are Constitution of Nepal 2072, National Health Policy 2014, Policy on Quality Assurance in Health Care Services, 2064, Public Health Service Act 2075, Nepal Integrated Health Infrastructure Development Standards 2073/74, Nepal Health Sector Strategy 2015-2020 and Guideline on Health Institution Establishment, Operation and Upgrading Standards, 2070 but not limited to them.

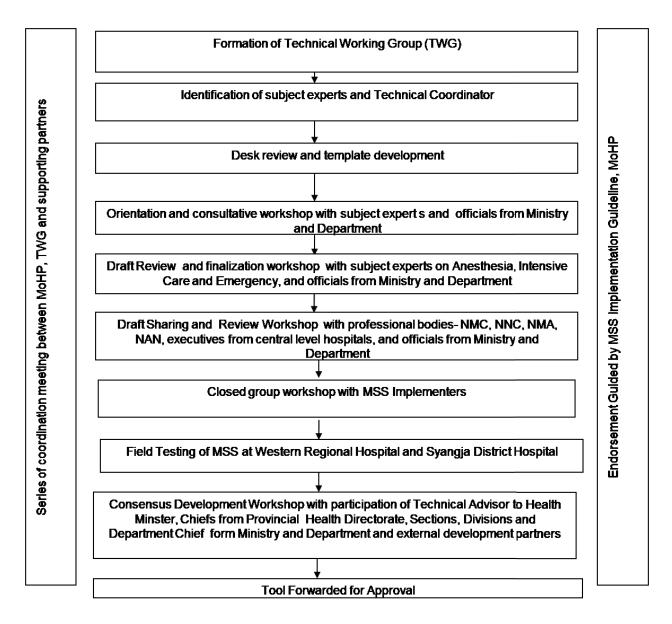


Figure Process of Revision and Development of Minimum Service Standards for Hospitals

Thus prepared MSS is a comprehensive tool for optimal preparation of the hospitals for the minimum services that are needed to be provided by these health facilities and has potential to bring a positive change. The health sector needs are dynamic and revision of the services and standards in due course is anticipated. The revision of MSS for hospitals is planned to be done every 2-3 years (completion of cycle of MSS in all targeted government hospitals) to incorporate the learning and adapt the documents to the emerging context.

The MSS tool has been organized in three major sections: Governance and Management, Clinical Service Management and Hospital Support Service Management. It has been prepared in the form of checklist that thrives for the preparedness and utilization that are fundamental to establish services towards quality. For primary hospitals with specialized services, 717 set of standards with total score of 911, out of which-105 standards for measuring governance and management and has weightage of 20%, 475 standards for measuring clinical service management and has weightage of 60%, and 137 standards for measuring support service management and has weightage of 20%. Governance and management section includes the minimum standards for six subsections, clinical service management has fifteen sub sections and hospital support service management has eleven subsections.

After assessment of all the sections of the standards, for overall scoring, each section is then weighed. The section of the governance and management (Section I) is weighed in 20%, that of clinical service management (Section II) is weighed in 60% and that of hospital support service management (Section III) is weighed in 20%. The sum of these weighed percentage of the subsections give the overall MSS score of the hospitals and based on it color code will be provided. This MSS Score for hospitals measure the existing situation and enables to identify the gap areas that are to be addressed through the development of the actions plan that demands both technical and financial inputs and managerial commitments. The overall process is guided by its implementation guideline that describes on sequences of self assessment and follow up workshops and gap identification for action plan development and striving for optimal MSS Score.

Ministry of Health and Population strives to implement MSS in hospitals for establishing enabling environment at service delivery point through preparedness and availability for quality service provision to the users. Not being an exhaustive list of facilities and services, hospitals are encouraged to strive for betterment and go beyond the defined set of minimum standards whenever their resources support.



Table of Contents

Executive Summary		vii
Hospital Identification Sheet		xiii
Background		1
Introduction		1
Process of Minimum Se	rvice Standards Development	3
Organization of the Star	ndards	6
How to use this Checklis	st?	7
Section I: Governance and Ma	anagement Standards	10
Summary Sheet for Star	ndards and Scores	10
Governance		11
Organizational Manage	ment	12
Human Resource Mana	gement and Development	13
Financial management		17
Medical Records and In	formation Management	18
Quality Management		19
Section II: Clinical Service Ma	nagement	21
Summary Sheet Standa	rds and Scores	21
OPD Service		22
Special Clinics		27
Emergency Service		36
Dressing and Injections,	, Routine Procedures (DIRP)	45
Hospital Pharmacy Serv	rice	48
Inpatient Service		51
Maternity Services		60
Surgery / Operation Ser	vices	75
Diagnostics and laborat	ory	90
Dental Service		102
Postmortem		107
Medico-legal services		109
One stop crisis manage	ment center (OCMC)	111
Physiotherapy (Physical	Rehabilitation)	116

Sec	tion III: Hospital Support Services Standards	119
	Summary Sheet Standards and Scores	119
	CSSD	120
	Laundry	122
	Housekeeping	124
	Repair, Maintenance and Power system	126
	Water supply	126
	Hospital Waste Management	127
	Safety and Security	128
	Transportation and Communication	130
	Store (Medical and Logistics)	130
	Hospital Canteen	131
	Social Service Unit	132
Anr	nex I: List of Subject Experts	134
Anr	nex II: List of Reviewers	135

Hospital Identification Sheet

1.
2.
3.

Background

Introduction

Minimum Service Standards (MSS) for hospitals is the service readiness and availability of tool for optimal requirement of the hospitals to provide minimum services that are expected from them. This tool entails for preparation of service provision and elements of service utilization that are deterministic towards functionality of hospital to enable working environment for providers and provide resources for quality health service provision. MSS for hospitals reflect the optimally needed minimum criteria for services to be provide but in itself is not an "ideal" list of the maximum standards. This checklist of MSS is different than a program specific quality improvement tool as it will outline the equipment, supplies, furniture, human resource required for carrying out service but not detail out the standards operating procedures of any service.

The results of Nepal Health Facility Survey 2015 showed that among the health facilities that were assessed only 13 percent of them had all seven basic equipment items- adult weighing scale, child weighing scale, infant weighing scale, thermometer, stethoscope, blood pressure apparatus and a light source for service provision. The inception of minimum service standards started with the realization to improve the curative services in rural hospitals with focus on hospital management. It began as piloting in 4-hospital in 2013 in partnership with Nick Simons Institute to support district hospital for assessment of minimum service standards using "MSS Checklist to Identify the Gaps in Quality Improvement of District Hospitals". This has been rolled out successfully nationwide in 83 district level hospitals.

The availability of all supplies and equipments defined for standard precaution control was as low as 0.2%, all basic laboratory services in 12% and only 3% facilities had client feedback mechanism in place. This was an alarming situation. During that period, minimum service standards was rolled out in 83 district level hospitals and was evident to contribute in quality of services provided by hospitals with instances of improved governance, management, clinical and support services. This encouraged MoHP to put on its efforts on minimum service standards for hospitals.

Following the learning from the implementation of MSS and considering the current Federal context, MoHP has updated MSS for the district hospitals to make it applicable to Primary Hospitals. At the same time, MoHP has also developed the MSS for secondary and tertiary hospitals in line with the intervention planned in the NHSS-Implementation plan (2016-2021).

In developing the Minimum Service Standards for hospitals, following documents were key references:

- 1. National Health Policy 2071
- 2. Policy on Quality Assurance in Health Care Services, 2064
- 3 Public Health Service Act, 2075
- 4. Governance (Management and Operation) Act, 2064
- 5. Financial Procedure Regulation, 2064
- Nepal Health Service Regulation, 2055
- 7. Civil Service Regulation, 2050

- 8. Basic Health Service Package 2075. Ministry of Health and Population, GoN
- 9. Nepal Health Sector strategy 2015 -2020. Ministry of Health and Population, GoN.
- 10 Nepal Integrated Health Infrastructure Development Standards 2073/74
- 11. Quality Improvement Tool for Health Facility, 2074
- 12. Guideline on Health Laboratory Establishment and Operation Standards, 2073
- 13. Implementation Guideline for Social Audit in Health Sector, 2070 Revised 2073
- 14. Hospital Pharmacy Service Guideline, 2070 Amended 2072
- 15. National List of Essential medicines 2066/67 Revised 2072/73
- Minimum Service Standards (MSS) Checklist to Identify the Gaps in Quality Improvement of District Hospitals, Curative Service Division, MoHP, GoN, 2071/72
- 17. Guideline on Health Institution Establishment, Operation and Upgrading Standards, 2070
- 18. Transaction Accounting and Budget Control System (TABUCS) Users' Guide, 2070
- 19. Guideline for Heath Management Information System, Recording and Reporting, 2070
- Job Description of Staffs of Regional Health Directorate and District Health and Public Health Offices, 2070
- 21. Operational Procedure of Department of Health Services, 2068
- 22. Implementation Guideline Quality Improvement of Health Services, 2066
- 23. Infection Prevention Reference Manual (District Hospital and Health Facility), 2066
- 24. National Medical Standard for Reproductive Health, Vol. III, 2063/64
- National Safe Motherhood and Newborn Health Program District Maternal and Neonatal Health Need Assessment Toolkit Vo. 1, Hospital, 2063/64
- 26. Hospital management practices observed in 83 District and upgraded hospitals.
- Series of consultation Workshops, Technical Working Group meetings and consultation of subject experts.

Besides these, literature related to health facility readiness and availability, and quality of care were visited by the consultant, technical coordinator, subject experts and TWG members and contextual reality were given priority during the development of the MSS tools.

The Minimum Service Standards have been defined considering the existing organizational structure of the hospitals, provision of human resources and financing capacity. The defined standards basically focus on the readiness of hospitals towards ensuring the delivery of quality health services. However, hospitals are encouraged to strive for betterment and go beyond the defined set of minimum standards whenever their resources support. The health sector needs are dynamic and revision of the services and standards in due course is anticipated. The revision of MSS for hospitals is planned to be done every 2-3 years (completion of cycle of MSS in all targeted government hospitals) to incorporate the learning and adapt the documents to the emerging context.

Process of Minimum Service Standards Development

Formation of Technical Working Group (TWG)

A Technical Working Group was formed by MoHP to develop the Minimum Service Standards (MSS) for Hospitals with involvement of the then curative service division, related sections and departments and experts from the external development partners.

The TWG comprised of the following members as per previous MOHP structure and the members continued till finalization of the document:

- Chief, The then Curative Service Division, MoHP- Coordinator
- Chief, Public Health Administration, The then Monitoring and Evaluation Division, MoHP- Member
- Medical Generalist, MoHP- Member
- Executive Director, Health Insurance Board- Member
- Chief, The then Nursing Section, MoHP- Member
- Under Secretary, The then Curative Service Division, MoHP- Member
- Chief, The then Quality Section of Management Division- Member
- Representative, World Health Organization, Nepal- Member
- Representative, DFID/Nepal Health Sector Support Program- Member
- Representative, Nick Simons Institute- Member
- Section Chief, The then Curative Service Division, MoHP- Member Secretary

Identification of subject experts and technical coordinator

As per the agreement of the TWG members and the learning from MSS implementation in district hospitals, it was agreed to divide the MSS into three sections namely; Governance and Management, Clinical Service Management and Hospital Support Service Management. With series of meetings among the TWG members, subject experts (Annex I- List of Subject Experts) were identified for consultation in specific sections of the service standards under the leadership of the then Curative Service Division. They also developed term of reference for technical coordinator who would be a liaison among MoHP, partners and subject experts for the persecution of the task.

Desk review and template development

Technical coordinator (TC) for the work supported TWG for the development of the templates for revision of the minimum service standards for primary, secondary and tertiary hospitals with desk review of the key guiding documents (as listed in background) and service availability and readiness tool of World Health Organization (WHO). Thus developed templates were shared with the subject experts. All the subject experts were coordinated by TC for preparing the zero draft of the MSS and TWG moved on to the next step of consultative workshops.

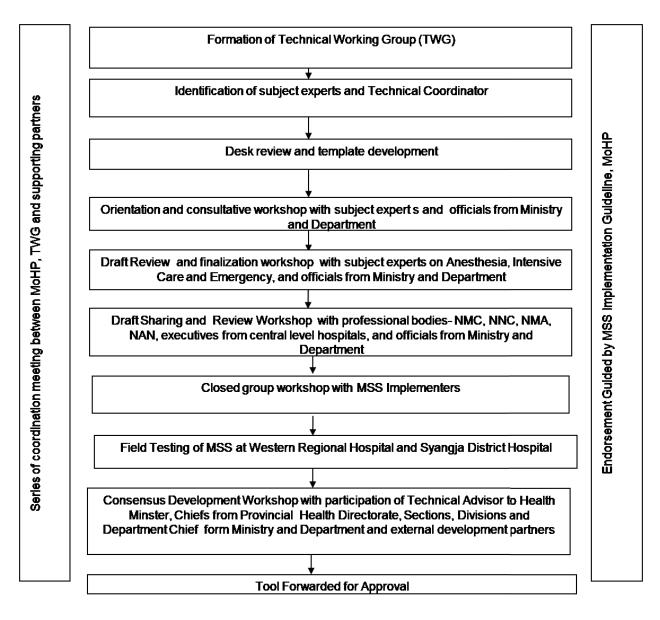


Figure Process of Revision and Development of Minimum Service Standards for Hospitals

Series of coordination meeting between MoHP, TWG and supporting partners

Series of coordination meeting were conducted by MoHP for the discussion of action points with TWG members and supporting partners for MSS. Being based on identified need the consultative workshops, their modality and participants were finalized.

Orientation and consultative workshop

For orientation and consultative workshop, participants were subject experts and consultant doctors, government officials from department, sections and divisions of MoHP, representatives from various academic institutions, different regional, zonal and district level hospitals and partner agencies. There were around 62 participants in the workshop addressed by Health Secretary, MoHP. Subject experts from tertiary center, regional, zonal and district hospitals of the country shared their valuable experience of understating and working for minimum service standards while being part of the district level hospitals during their service. From the workshop, revision of MSS for primary level and development of MSS for secondary and tertiary hospitals was guided to be service oriented leading to a comprehensive practical tool for institutionalizing readiness and

service availability in the hospitals. Technical coordinator shared the draft one with the TWG team and critical areas for intensive work out identified were- intensive care units, anesthesia, emergency and public health perspective. Being based on the critical areas identified, modality for further steps was contextualized and Review Workshop I was planned with experts for working in identified critical areas.

Draft review and finalization workshop

For review and finalization workshop, there were around 25 participants including members of TWG, government officials from the then Curative Service Division, Management Division, subject experts on intensive care, anesthesia and emergency services from academic institutions, professional bodies and hospitals, and experts from partner agencies. The inputs from the workshop on was on format of tool to arrange the supporting annex immediately followed by standards and sequence of the annexes used along with standards to be uniformly allocated as furniture, equipment, instrument and supplies for making it user friendly. The technical inputs were received in all three thematic areas with special inputs on intensive care, anesthesia and emergency services; also contextualization of the ratio of health workforce for services was done during the workshop. The feedback were incorporated by TC to develop draft second of the MSS. Technical coordinator shared the draft second with the TWG team and draft sharing review workshop II with the professional councils and associations, representatives from central level hospital was planned.

Draft sharing and review workshop

For draft sharing and review workshop, there were around 35 participants who were representatives from Nepal Medical Council, Nepal Nursing Council, executives from central level hospitals, representatives from Nepal Medical Association, Nepal Nursing Association and Society of Public Health Physician Nepal. It was identified during the workshop that there is requirement of division of the clinical service components of primary hospitals at least into two sections of less than 50 beds and 50 beds to 100 beds for the ease of the relevancy of the services available. Also final format for the tool was decided to be addressing- area, its component, verification having the service standards. Being based on the inputs from workshop, separate MSS for primary hospitals with general service and primary hospitals with specialized services were drafted. And additional consultation was done with identified nephrologist, neurologist, gastrologist and burn/plastic surgeon for additional services in tertiary hospitals who were consulted by TC for technical inputs and thus draft third of the MSS was prepared. Closed group workshop with MSS implementers for proof reading and appraisal of practical aspects of the MSS was planned.

Closed group workshop with MSS Implementers

For closed group workshop with MSS implementers, participants were members of TWG, team of implementers working as district health support program officers of partner organization who were working closely with the district hospitals for MSS implementation. In the workshop, each of the standards were reviewed and their practical experiences were shared and documented. The tool was assessed for user-friendliness and inputs were incorporated related to directions of use of the tool was added in places where there were checklists and annexes followed by the standards. Feedback were incorporated by TC to develop draft fourth of the MSS which was presented to TWG. This draft was then used for field testing.

Field Testing of MSS

For field testing, the working team was composed of TWG members and coordinated by TC. Field testing was done in Western Regional Hospital, Pokhara and Syangja District Hospital. The hospital staffs of both the hospitals were given brief presentation by TWG member and further facilitated with help of Hospital Director at Western Regional Hospital and Medical Superintendent at Syangja District Hospital respectively. The department/unit heads were consulted and the tool was thoroughly read by them and marked as agreeable to

them for assessing the readiness and availability of any services they are giving and asked about its practicable aspects. After incorporation of feedback, final draft were shared by TC with TWG and further shared with sections and department chiefs of MoHP and a consensus development workshop was planned.

Consensus Development Workshop

For consensus development workshop, the working team was composed of TWG members, TC and coordinated by Quality Assurance and Regulation Division (QARD). There were around 35 participants representing the different sections, Department of Health Service, Department of Drug Administration, Department of Ayurveda, and divisions of MoHP, representatives from province health directorate and representatives of partner organization. Consensus was developed in most of the content of the MSS and its implementation guideline was recommended to be in line with the federal context. Feedback received was focused on the practical aspect of the MSS and it was put forward as paving the road towards quality of care. After incorporation of feedback, final tools were shared by TC with TWG and further shared to Health Secretary of MoHP for further approval.

After approval from MoHP, the implementation of the MSS will be guided by "Minimum Service Standards Implementation Guideline 2075".

Organization of the Standards

The overall service standards are categorized in three major sections: governance and management, clinical service management and hospital support service management. There are total 702 set of standards with total score of 894, out of which- 104 standards for measuring governance and management and score of 108 and this has weightage of 20%, 461 standards for measuring clinical service management and score of 639 and this has weightage of 60%, and 137 standards for measuring support service management and score of 147 and this has weightage of 20%.

Section I: Governance and management

Strengthening Governance and Management is a key to provide the enabling environment in hospitals for service providers and users. This section includes the minimum standards for the following subsections:

- 1.1. Governance
- 1.2. Organizational management
- 1.3. HR management and development
- 1.4. Financial management
- 1.5. Medical records and information management
- 1.6. Quality improvement

Section II: Clinical Service Management

In order to ensure quality of care at the point of delivery, the implementation of clinical service standards is essential. As per IHIDP primary hospitals have been divided into different types based on the bed capacity ranging from 50-100 beds are include as primary with specialized services. Primary with specialized services has following clinical areas of service delivery:

- 2.1. Outpatient services (General Medicine, Obstetrics/gynecology, General Surgery, Pediatrics and Orthopedics)
- 2.2. Special Clinics (Immunization and growth monitoring; family planning; Anti-tubercular treatment (ATT), anti-retroviral treatment (ART), Safe Abortion Service)
- 2.3 Emergency Service
- 2.4 Dressing, Injection and Routine Procedure (DIRP)
- 2.5 Hospital Pharmacy Service

- 2.6 Inpatient Service (Medicine Ward, Surgery Ward and Pediatrics Ward)
- 2.7 Maternity Services (Delivery Service, Maternity Inpatient Ward)
- 2.8 Surgery/ Operation Service
- 2.9 Diagnostics and investigations (Laboratory and walking blood bank, X-ray, USG, ECG)
- 2.10 Dental Services
- 2.11 Postmortem Services
- 2.12 Medico-legal Services
- 2.13 One Stop Crisis Management Center (OCMC) Services
- 2.14 Physiotherapy

Section III: Hospital Support Service Management

Implementing the standards for Hospital Support Services is equally important to avail and support delivery of quality clinical services. This section includes minimum standards under the following subsections:

- 3.1. CSSD
- 3.2. Laundry
- 3.3. Housekeeping
- 3.4. Repair and maintenance, power system
- 3.5. Water supply
- 3.6. Hospital Waste Management
- 3.7. Safety and Security
- 3.8. Transportation and Communication
- 3.9. Hospital Canteen
- 3.10. Store (Medical and Logistics)
- 3.11 Social Service Unit (SSU)

How to use this Checklist?

The MSS for hospitals is a self- assessment tool. Each standard has set of dimensions with one or more verification criteria which is assessed. The checklist enables hospitals to measure the existing situation in through scoring and helps to identify the gap areas to be addressed through the development of the actions plans. This is a cyclical process and its details are explained in the implementation guideline and users' guide for further understanding of assessment, process of action plan development and follow up of improvement from baseline. The key steps are as follows:

Group discussion

 Conduct a group discussion in your hospital to see if the hospital really meets the given standards under each section.

Filling the checklist

- Read each section carefully and if your hospital meets the given standards, please score from 0 to 3
 in the column of the score based on the maximum score for that standard
- For areas where there is indication of checking annex, please calculate the percentage and follow the scoring chart for scoring from 0 to 3
- For areas where there is indication of checking the checklist, please use both the standard and checklist for getting the clear picture of that standard
- Please use individual copies for each department/unit wherever applicable so that there is least biasness in the assessment
- Complete this process for all the standards

Scoring the checklist

- In each sub-section, add the total score and convert it into percentage.
- Calculate the average of the percentages obtained in its sub-section to obtain the score of a section
- Do this to all three sections to obtain the scores of each section and then take the weightage for calculating the overall MSS score of the hospital

Sample of filling the tool

Area	Code	Verification		
CSSD	3.1	Verification		
Components		Service Standards	Obtained Score	Maximum Score
3.1.1 Space	3.1.1.1	Separate central supply sterile department (CSSD) is available. with running water facility	1	1
3.1.1.2		There are separate rooms/ space allocated for dirty and clean utility.	1	1
3.1.2 Staffing	3.1.2	Separate staffs assigned for CSSD under leadership of trained nursing staff	1	1
3.1.3 Equipment and supplies for CSSD	3.1.3	Equipment and supplies for sterilization available and functional round the clock (See Annex 3.1a CSSD Equipment and Supplies at the end of this standard)	2	3
3.1.4 Preparing consumables	3.1.4	Wrapper, gauze, cotton balls, bandages are prepared.	1	1
Standard 3.1		Total Score	6	7
		Percentage = Total Score / 7 x 100= 6/7x100	85.7%	

Annex 3.1a CSSD Equipment and Supplies

SN	Items	Required No.	Score	
1.	Working Table	3	1	
2.	Trolley for Transportation	2	0	
3.	Steel Drums	10	0	
4.	Autoclave Machine (250 liter, pre-vacuum, with horizontal outlet)	2	1	
	3			
	75			

Each row gets a score of 1 if all the required number is available otherwise 0.

Scoring Chart				
Total Percentage	Score			
0-50	0			
50-70	1			
70-85	2			
85-100	3			
Score for Standard 3.1.3	2			

Weightage of the sections and Overall MSS Score

After assessment of all the sections of the standards, for overall scoring, each section is then weighed. The section of the governance and management (Section I) is weighed in 20%, that of clinical service management (Section II) is weighed in 60% and that of hospital support service management (Section III) is weighed in 20%. For example:

If Section I has the overall score of 80%, Section II has 60% and Section III has 80%; the overall score of the hospital for MSS assessment is calculated as:

Overall MSS Score = (0.2xSectionI + 0.6X Section II + 0.2x Section III)%

Overall MSS Score = (0.2x80% + 0.6x60% + 0.2x80%)

Overall MSS Score= 68%

Interpretation of the MSS scores

The overall idea of the MSS score is that it is the minimally required optimal readiness of the hospitals to provide the available services. And moving towards the obtaining 100% in all individual sub-sections and overall MSS score is the requirement to thrive a step ahead towards quality service provision. The scores for any sub-sections being less than fifty (<50) is taken as very poor and alarming and needs to be addressed first. The scores from fifty to less than seventy (50 to<70) are taken as the state of improving status that needs specific targeted areas support. The scores from seventy to less than eighty five (70 to <85) indicate acceptance level that requires careful specific interventions. And from eighty five percentages onwards is optimal level of the readiness of the hospitals to provide the available services that requires sustained efforts to maintain the level and move towards 100%.

Overall MSS Score and Color Coding

Being based on the overall MSS score (%) obtained, the color coding of the health facilities will be done as follows:

MSS overall score (%)	Color Code	
Less than 50	White	
50-70	Yellow	
70-85	Blue	
85-100	Green	

In the above example the overall MSS score is 68%, thus health post will be categorized in yellow color zone. It will be provided with the yellow flag as its color code for MSS score.

Section I: Governance and Management Standards

Summary Sheet for Standards and Scores

Area	Total Number of Standards	Total Score	Total Obtained Score (Percentage)
Governance	27	27	
Organizational Management	15	15	
Human Resource Management and Development	17	19	
Financial Management	17	17	
Medical Records and Information Management	14	14	
Quality Management	15	17	
Total	105	109	
Score of Section I			
(Average of the percentage obtained = Su each sub-section/ Number of sub-section			

Area	Code	Verification		
Governance	1.1	verilication		
Components		Standards	Obtained Score	Maximum Score
1.1.1 Formation of Hospital Management Committee (HMC)	1.1.1	Hospital Management Committee is formed		1
1.1.2 Capacity building of HMC	1.1.2	All HMC members have received an orientation on HMC functions		1
1.1.3 Availability of Medical Superintendent	1.1.3	Medical Superintendent is fulfill as per organogram		1
	1.1.4.1	HMC meetings called upon by member secretary / Medical Superintendent headed by chairperson conducted at least 3 times per year or as per need		1
	1.1.4.2	HMC meetings have covered at least follominutes of last meetings):	wing agenda	a (See
	1.1.4.2.1	Hospital services and utilization		1
	1.1.4.2.2	Hospital's financial issues		1
1.1.4 Functional HMC	1.1.4.2.3	Patient rights issues e.g. patient facilities, analysis of complaints received, patient security		1
	1.1.4.2.4	Management issues- HR issues, security issues		1
	1.1.4.2.5	Infrastructure/ Equipment issues		1
	1.1.4.2.6	Coordination issues with local governance- rural municipality/ municipality, provincial, federal, DoHS, MoHP		1
	1.1.4.2.7	Review of decisions and recommendations of staff meeting and QI Committee meetings discussions		1
1.1.5 Support in	1.1.5.1	Hospital implements health insurance program		1
health financing	1.1.5.2	All targeted women receive Aama Surakhsya program incentives on time (in last quarter)		1
1.1.6 Annual plan & budget	1.1.6	Annual plan & budget is approved by HMC before the fiscal year starts		1
1.1.7Storage of HMC documents	1.1.7	There is a separate locker for HMC documents.		1

Standard 1.1		Percentage = Total Obtained Score / 27 x 100	
Standard 1.1		Total Obtained Score	27
1.1.12 Conduct social audit	1.1.12	Social audit is conducted for last year	1
1.1.11 Hospital produces an Annual Report	1.1.11	Hospital Annual Report is available in website	1
1.1.10 Hospital has operational manual	1.1.10	Hospital its own operational manual with clear information on how the hospital operates its' services	1
complain handling	1.1.9.2	Grievance and complains are effectively addressed	1
1.1.9 Grievance and	1.1.9.1	Mechanism for grievance and complain handling institutionalized	1
	1.1.8.7	Hospital has friendly environment for people with disability (like ramps)	1
	1.1.8.6	Hospital has geriatrics friendly infrastructure (like side rails for mobilization and support)	1
	1.1.8.5	Hospital has a website or social media account like- Facebook, Viber or Twitter-available and functional with latest information	1
1.1.8 Accountability	1.1.8.4	Information officer opens complaint box at least once a week and issues are timely addressed	1
	1.1.8.3	Complaint boxes are kept in a visible place	1
	1.1.8.2	Notices of public concern are displayed publicly	1
	1.1.8.1	Updated citizens charter is displayed	1

Area	Code			
Organizational Management	1.2	Verification		
Components		Standards	Obtained Score	Maximum Score
1.2.1 Organizational	1.2.1.1	Organogram of hospital showing departments/units with number of staffs is displayed		1
structure	1.2.1.2	Organogram of hospital is reviewed every 2 years and forwarded to higher authority		1
1.2.2 Work division and delegation of authorities	1.2.2	Written delegation of authorities is maintained		1
1.2.3 Maintaining client flow system	1.2.3	Navigation chart with services and departments guiding clients to access services		1
1.2.4 Queue system	1.2.4	Hospital implements token and / or queue system for users (separate for elderly, disable and pregnant)		1

1.2.5 E-Attendance	1.2.5	All staffs of hospital use electronic attendance	1
1.2.6 Dress code for	1.2.6.1	All clinical, technical and administrative staffs have apron / uniform which is worn on duty	1
all staffs	1.2.6.2	All hospital staffs carry personal ID cards when on duty	1
	1.2.7.1	Hand-over meetings are conducted daily and also in concerned department	1
	1.2.7.2	Morning conference is conducted everyday	1
	1.2.7.3	Regular meetings are conducted as follow	vs (see meeting minutes):
1.2.7 Maintaining	1.2.7.3.1	Intra- departmental meeting every two weeks	1
effective team work environment	1.2.7.3.2	Inter-departmental meeting once a month	1
	1.2.7.3.3	Staff meeting once a month	1
	1.2.7.4	Staff quarters are provided and adequate for the staffs	1
	1.2.7.5	Separate space allocated for breast feeding for staffs/ Separate space in duty room designated for breast feeding	1
		Total Obtained Score	15
Standard 1.2		Percentage = Total Obtained Score / 15 x 100	'

Area	Code			
Human Resource Management and Development	1.3	Verification		
Components		Standards	Obtained Score	Maximum Score
1.3.1 Personnel administration policy of hospital	1.3.1	Personnel administration guideline of HMC is available (for all staffs including locally hired staff) and practiced accordingly		1
1.3.2 Human resource records	1.3.2	Individual records of all staffs including contract staffs are maintained and updated.		1
1.3.3 Staffing	1.3.3.1	Staffs available for service in hospital as per organogram (See Annex 1.3a Functional Organogram Section I: At the end of this standard)		3
1.0.5 Stanning	1.3.3.2	Maaga Akriti form (ਗਾਹਾ आकृति फाराम) correspondence to fulfill vacant positions to concerned authority as per guideline		1
1.3.4 Job description	1.3.4	All staffs including HMC staffs are given a job description when they are recruited/ posted to the hospital (permanent and contract staff)		1

Standard 1.3		Percentage = Total Obtained Score / 19 x 100	
Ctondond 4 2		Total Score	19
	1.3.8.6	Access to internet facility with institutional access to at least one of the international health related domain like HINARI	1
1.3.8 Library facility available	1.3.8.3	Computers with printing and photocopy facility available	1
	1.3.8.2	A list of national health guidelines and treatment protocols available and inventory managed for readers accessing it	1
	1.3.8.1	Hospital has its own library with sitting arrangement for readers	1
(,	1.3.7.3	Separate space with furniture, audiovisual aids and internet for CPD/CME/meeting are available.	1
professional development (CPD)/ Continuous medical education (CME)	1.3.7.2	Written record of attendance, subjects presented and discussed during CPD/CME	1
1.3.7 Continuous	1.3.7.1	Hospital conducts CPD / CME classes to technical staff weekly	1
	1.3.6.4	Hospital has system for addressing occupational hazard like needle stick injury, radiation exposure, vaccination	1
and occupational safety	1.3.6.3	There is activity conducted to motivate staff (staff retreat, rewards, recognition of performances, etc.) at least once a year.	1
1.3.6 Motivating staff	1.3.6.2	For training and related activities, at any point of time, the acceptable work absenteeism is <10% of staff	1
	1.3.6.1	A training plan for the hospital is developed based on the training needs of the staff identified at the performance appraisal	1
1.3.5 Review of performance	1.3.5.1	Performance appraisal (का.स.सु.) of all staffs is done as per guideline	1

Fun	Functional Organogram for Primary Hospitals With Specialized Services			Maximum Score
For Governance and Management				
1.	Medical Superintendent	1		1
2.	Hospital Management officer	1		1

3.	Information officer	1		1
4.	Medical recorder	1		1
5.	Accountant for hospital financial management	1		1
6.	Health Insurance Team	As per health insurance board		1
For	Clinical Services			
7.	Doctor: OPD Patients	1:35-50		1
8.	Screening counter	1 paramedics: 4 OPDs (at least one nurse in gynae/obs OPD)		1
		2 mid-level health workers: 1 Special Clinic*		
9.	Special clinics	*For safe abortion services, at least one trained and certified medical officer/ MDGP for first trimester and second trimester safe abortion services	edical ster	1
10.	0. ER beds: Health Workers	5 ER Beds: Doctor on duty (1): Nurse (1): Paramedics (1): Office Assistant (1)		1
		There should be 1:1 nurse patient ratio in red area, 1:3 in yellow area and 1:6 in green area		
		At least one pharmacist is available		
11.	Pharmacy staffs as per pharmacy service guideline 2072	At least one assistant pharmacist with one helper in each shift with monthly duty roster to provide 24 hour service		1
12.	Nursing and support staff in inpatient per shift	Nurse patient ratio 1:6 in general ward, 1:4 in pediatric ward, 1:2 in high dependency or intermediate ward or post-operative ward with one trained ward attendant per shift in each ward		1
13.	Nursing staff in labor and maternity per shift	Nurse / SBA Trained/ Midwife and mother ratio 1:2 in pre-labor; 2:1 per delivery table and 1:6 in post-natal ward with at least ne ASBA trained medical officer on duty and one office assistant are available in each shift		1

14.	Surgery team per surgery	For one surgery, at least a team is composed of: MDGP/MS with one trained medical officer, two OT trained nurse (one scrub and one circulating), one Anesthesiologist / MDGP, one anesthesia assistant and one office assistant (for cleaning and helping) For overall management of operation theatre, there is one OT nurse (with minimum bachelors degree) assigned as OT in-charge At least one nurses in pre-anesthesia area for receiving and transferring of the patient At least one ICU trained nurses for post anesthesia care for receiving patient after OT		1
15.	Laboratory	At least 2 medical technologist, 3 lab staffs (1 Lab Technician, 1 Lab Assistant and 1 Helper) in each shift		1
16.	X-ray	At least 2 staff-1 Technician and 1 Helper in each shift		
17.	USG	USG trained medical practitioner and mid-level health worker in each USG room		1
18.	Dental services	Dental Hygienist/Dentist : OPD Patients- 1:20 per day for quality of care		1
19.	Mortuary and medico-legal Services	Trained medical officer for mortuary and medico-legal service at least one		1
20.	Physiotherapy	At least 1 physiotherapist trained in Bachelors in physiotherapy, 2 in Certificate in physiotherapy (CPT) or Diploma in physiotherapy (DPT) and 1 office assistant treating 20 OPD patients per day		1
		At least one Medical officer working in the hospital trained in medico-legal issues is available		
21.	One stop crisis management	At least three Staff nurse working in the hospital (including 1 trained psycho social counselor) assigned for OCMC		1
For I	For Hospital Support Services			
22.	CSSD	Separate staffs assigned for CSSD under leadership of trained nursing staff		1
23.	Laundry and housekeeping	There is a special schedule for collection and distribution of linens with visible duty roster for staffs of laundry and housekeeping		1

24.	вмет	Human resource trained in BMET or DBEE is designated for repair and maintenance of biomedical equipment		1
25.	Security	The hospital has trained security personnel round the clock.		1
26.	SSU	Facilitators at least 2 to 10 facilitators under unit chief		1
Total Score				26
	Total Percentage = Total Score/26x 100			

Each row gets a score of 1 in each row if is available otherwise 0

Scoring Chart		
Total Percentage	Score	
0-50	0	
50-70	1	
70-85	2	
85-100	3	
Score for Standard 1.3.3		

Area	Code	Verification		
Financial management	1.4			
Components		Standards	Obtained Score	Maximum Score
1.4.1 Account	1.4.1.1	Dedicated account department of hospital with space and furniture		1
department of hospital	1.4.1.2	At least one accountant available for hospital financial management		1
1.4.2 Formulation and approval of Annual Hospital	1.4.2.1	An annual hospital budget is developed incorporating the revenue from services, government grants, and support provided by other organizations.		1
Budget	1.4.2.2	Internal income is reviewed during budgeting every year.		1
1.4.3 Service fees	1.4.3	The service fees of the hospital are fixed by HMC every year.		1

Standard 1.4		Percentage = Total Obtained Score / 17 x 100	
		Total Score	17
1.4.9 Inventory inspection	1.4.9	Inventory inspection is done once in a year and managed accordingly	1
irregularities	1.4.8.2	Clearance of financial irregularities is done as per national target	1
1.4.8 Clearing financial	1.4.8.1	Financial irregularities are responded within 35 days	1
	1.4.7.3	Annual financial report is submitted to HMC.	1
prepares financial reports	1.4.7.2	Trimester financial report is produced (every 4 months) and financial status tracked and discussed in meetings	1
1.4.7 Hospital	1.4.7.1	The hospital prepares and keeps monthly financial report.	1
database	1.4.6.2	The hospital uses TABUCS/ LMBIS for accounting including local income and expenses by HMC.	1
1.4.6 Electronic	1.4.6.1	The hospital uses central electronic billing system	1
	1.4.5.3	Final audit/ external audited accounts are available for last year.	1
1.4.5 Financial review and audit	1.4.5.2	Internal audit, financial and physical progress review is done at least once each trimester (once in every 4 months).	1
	1.4.5.1	Budget absorption rate of last fiscal year is as per national target	1
1.4.4 Daily income	1.4.4	Daily income is deposited in the bank every day.	1

Area	Code	Verification		
Medical Records and Information Management	1.5			
Components		Standards	Obtained Score	Maximum Score
	1.5.1.1	Client registration is digitized using standard software		1
1.5.1 Managing medical records and use of electronic database	1.5.1.2	Referral in and out records are kept using the standard form (HMIS 1.4) and register.		1
	1.5.1.3	Electronic health record system that generates the HMIS monthly report (HMIS 9.4)is in place		1

1.5.2	1.5.2.1	There is a functional Medical Record Section	1
Infrastructure and supplies	1.5.2.2	All patients' records are kept in individual folders in racks or held digitally.	1
for information management	1.5.2.3	There is a set of functional computer and printer available for maintaining medical records.	1
	1.5.3.1	Hospital monthly reports (HMIS 9.4) of the last three months are shared to the national database	1
450 Evidence	1.5.3.2	Hospital services utilization statistics are analyzed at least every month and shared with all the HODs and in-charge via email, paper and/or dashboard. (Check last three months status)	1
1.5.3 Evidence generation and utilization	1.5.3.3	Statistics including OPD morbidity pattern data, IPD data, surveillance data are analyzed and discussed in staff meeting and CPD/CME (Check the status in the last meeting)	1
	1.5.3.4	Key statistics of service utilization is displayed in respective Departments/ Wards	1
	1.5.3.5	Medico-legal incidents and services are recorded	1
	1.5.4.1	Medical recorder is trained on ICD and DHIS2	1
1.5.4 Focal person for information	1.5.4.2	An information officer is specified to communicate with patients/clients, their relatives, media and other stakeholders.	1
management	1.5.4.3	Contact details of information officer is displayed in hospital premises with photo and phone number.	1
		Total Score	14
Standard 1.5		Percentage = Total Obtained Score / 14x 100	

Area	Code			
Quality Management	1.6	Verification		
Components		Standards	Obtained Score	Maximum Score
1.6.1 Hospital Quality Health Service Delivery	1.6.1.1	Hospital QHSDMS committee is formed according to MSS Implementation Guideline.		1
and Management Strengthening (QHSDMS) Committee	1.6.1.2	Hospital QHSDMS committee meetings are held at least every 4 months.		1
1.6.2 Display of patients' rights and responsibilities	1.6.2	The hospital has a statement of patient rights and responsibilities, which is posted in public places in the hospital.		1

1.6.3 Addressing issues in report of social audit	1.6.3	The findings of social audit like client exit interview are shared in whole staff meeting	1	
1.6.4 Assessing hospital quality	1.6.4	The hospital has assessed the hospital quality using the MSS tool at least every 4 months	1	
1.6.5 Planning to improving quality	1.6.5	The hospital has developed specific plans to improve quality based on the MSS assessment.		
1.6.6 Hospital uses QI tools	Hospital uses QI tools for assessment of the major priority government 1.6.6 programs (less than 50%=0, 50-70% =1, 70-85% = 2, 85-100% =3)		3	
1.6.7Implementing	1.6.7.1	Hospital has implemented the specific activities based on the MSS plan.	1	
1.6.7 Implementing QI plan 1.6.8 Clinical Audit	1.6.7.2	Hospital has implemented specific activities based on gap analysis of QI tools	1	
	1.6.8.1	The hospital has functional MPDSR committee (in program district)	1	
	1.6.8.2	There are regular reviews, reporting and dissemination of morbidity and mortality (M&M) including		
	1.6.8.2.1	Investigations and complications of treatment including medication error	1	
	1.6.8.2.2	Hospital acquired infections (HAI)	1	
	1.6.8.3	Mortality audit of every death in the hospital is done and reported	1	
	1.6.8.4	Hospital implements Robson's classification (hospitals with CEONC services)	1	
	1.6.8.5	Hospital implements baby friendly initiative	1	
		Total Obtained Score	17	
Standard 1.6		Percentage = Total Obtained Score/17 x 100	,	

Section II: Clinical Service Management

Summary Sheet Standards and Scores

Area	Total Number of Standards	Total Score	Total Obtained Score (Percentage)
OPD Service	31	73	
Special Clinic	67	73	
Emergency Services	36	44	
Dressing Injection and Procedure Room	12	20	
Pharmacy Service	35	39	
Inpatient Service	34	96	
Delivery Service	33	39	
Maternity Inpatient Service (General Ward)	27	33	
Surgery/Operation Service	44	60	
Diagnostics and Laboratory Services	70	80	
Dental Services	18	22	
Post-mortem and morturay service	14	16	
Medico-legal Services	11	13	
One stop crisis management services	27	29	
Physiotherapy Services	19	21	
Total	478	658	
Score of section II (Average of the percentage obtained = Sum of sub-section/ Number of sub-section (15))	f percentage obtair	ned in each	

Area	Code	Verification			
OPD Service ¹	2.1	To mound	Obtained	Marrian	
Standards		Standards	Obtained Score	Maximum Score	
2.1.1 Time for	2.1.1.1	OPD is open from 10 AM to 3 PM (See Checklist 2.1 At the end of this standard for scoring).		3	
patients	2.1.1.2	Tickets for routine OPD are available till 2 pm		1	
	2.1.1.3	EHS services from 3PM onwards and tickets available from 2PM onwards		1	
2.1.2.1 2.1.2.1		Doctor: OPD Patients- 1:35-50 per day for quality of care		1	
Staffing	2.1.2.2	One screening counter with 1 paramedics		1	
2.1.3 Maintaining patient privacy	2.1.3	Patient privacy maintained with separate rooms, curtains hung, maintaining queuing of patients with paging system in OPD (See Checklist 2.1 At the end of this standard for scoring).		3	
2.1.4 Patient counseling 2.1.4.1		Counseling is provided to patients about the type of treatment being given and its consequences (See Checklist 2.1 At the end of this standard for scoring).		3	
	2.1.4.2	Appropriate IEC materials (posters, leaflets etc.) as an IEC corner available in the OPD waiting area.		1	
	2.1.5.1	Adequate rooms and space for the practitioners and patients are available (See Checklist 2.1 At the end of this standard for scoring).		3	
	2.1.5.2	Light and ventilation are adequately maintained. (see checklist 2.1 At the end of this standard for scoring)		3	
	2.1.5.3	Required furniture, supplies and space are availa	able		
2.1.5 Physical	2.1.5.3.1	General Medicine OPD (See Annex 2.1aFurniture and supplies for OPD At the end of this standard)		3	
facilities	2.1.5.3.2	Obstetrics and Gynecology OPD (See Annex 2.1aFurniture and supplies for OPD At the end of this standard)		3	
	2.1.5.3.3	Pediatrics OPD (See Annex 2.1aFurniture and supplies for OPD At the end of this standard)		3	
	2.1.5.3.4	General Surgery OPD (See Annex 2.1aFurniture and supplies for OPD At the end of this standard)		3	
	2.1.5.3.5	Orthopedics OPD (See Annex 2.1aFurniture and supplies for OPD At the end of this standard)		3	

Separate set of sheets for standards, checklist and annexes should be used for assessment of each OPD and cumulative scoring is done after the assessment of all OPDs

	2.1.6	Equipment, instrument and supplies to carry out available and functioning	the OPD works are
	2.1.6.1	General Medicine OPD (See Annex 2.1b Basic Equipment and Instrument for OPD At the end of this standard)	3
2.1.6 Equipment,	2.1.6.2	Obstetrics and Gynecology OPD (See Annex 2.1b Basic Equipment and Instrument for OPD At the end of this standard)	3
instrument and supplies	2.1.6.3	Pediatrics OPD (See Annex 2.1b Basic Equipment and Instrument for OPD At the end of this standard)	3
	2.1.6.4	General Surgery OPD (See Annex 2.1b Basic Equipment and Instrument for OPD At the end of this standard)	3
	2.1.6.5	Orthopedics OPD (See Annex 2.1b Basic Equipment and Instrument for OPD At the end of this standard)	3
2.1.7 Duty rosters	2.1.7	Duty rosters of all OPDs are developed regularly and available in appropriate location.	1
	2.1.8.1	Availability of waiting space with sitting arrangement is available for at least 100 persons in waiting lobby (for total OPDs)	1
2.1.8 Facilities for patients	2.1.8.2	Safe drinking water is available in the waiting lobby throughout the day.	1
	2.1.8.3	There are four toilets with hand-washing facilities (2 for males and 2 for females separate, one each universal toilet)	1
	2.1.8.4	Hand-washing facilities are available for patients	1
2.1.9 Recording and reporting	2.1.9	OPD register available in every OPD and ICD 10 classification for diagnosis recorded (electronic health recording system) (See checklist 2.1At the end of this standard for scoring)	3
	2.1.10.1	Masks and gloves are available and used (See Checklist 2.1 At the end of this standard for scoring)	3
2.1.10 Infection prevention	2.1.10.2	There are well labelled colored bins for waste segregation and disposal as per HCWM guideline 2014 (MoHP) (See Checklist 2.1 At the end of this standard for scoring)	3
,	2.1.10.3	Hand-washing facility with running water and soap or hand sanitizer is available for practitioners (See Checklist 2.1 At the end of this standard for scoring)	3
	2.1.10.4	Needle cutter is used (See Checklist 2.1 At the end of this standard for scoring)	3
	2.1.10.5	Chlorine solution is available and utilized for decontamination (See Checklist 2.1 At the end of this standard for scoring).	3
Standard 2.1		Total Obtained Score	73
Glandaru Z. I		Total Percentage (Total Obtained Score/ 73 x100)	

Checklist 2.1 OPD Services (1= General Medicine, 2= Obstetrics/Gynecology, 3= Pediatrics, 4 General Surgery, 5= Orthopedics)

							Score			Direction
Code	Service Standards	1	2	3	4	5	Total Score	Percentage	Scoring	to use
2.1.1.1	OPD is open from 10 AM to 3 PM									Go to standard 2.1.1.2
2.1.3	Patient privacy maintained with separate rooms, curtains hung, maintaining queuing of patients with paging system in OPD									Go to standard 2.1.4.1
2.1.4.1	Counseling is provided to patients about the type of treatment being given and its consequences									Go to standard 2.1.4.2
2.1.5.1	Adequate rooms and space for the practitioners and patients are available									Go to standard 2.1.5.2
2.1.5.2	Light and ventilation are adequately maintained									Go to Standard 2.1.5.3
2.1.9	OPD register available in every OPD and ICD 10 classification for diagnosis recorded (electronic health recording system)									Go to standard 2.1.10
2.1.10.1	Masks and gloves are available and used									Go to standard 2.1.10.2
2.1.10.2	There are well labeled colored bins for waste segregation and disposal as per HCWM guideline 2014 (MoHP)									Go to standard 2.1.10.3
2.1.10.3	Hand washing facility with running water and soap or hand sanitizer is available for practitioners									Go to standard 2.1.10.4
2.1.10.4	Needle cutter is used									Go to standard 2.1.10.5
2.1.10.5	Chlorine solution is available and utilized for decontamination									Score Standard 2.1
Total perc	entage = Total obtained sco	re / I	No. c	of OF	PD x	100	;			

Scoring Chart					
Total Percentage	Score				
0-50	0				
50-70	1				
70-85	2				
85-100	3				

Plot score based on scoring chart in obtained marks of respective standards

Annex 2.1b Furniture and Supplies for OPD

	Deguined				Score		
SN	General Items	Required No.	General Medicine	Obstetric/ Gynecology	Pediatrics	General Surgery	Orthopedics
1	Working desk	1 for each practitioner					
2	Working Chairs	1 for each practitioner					
3	Patient chairs	2 for each working desk					
4	Examination table	1 in each OPD room					
5	Foot Steps	1 in each OPD room					
6	Curtain separator for examination beds	In each examination bed					
7	Shelves for papers	As per need					
8	Weighing scale	Adult and Child					
	Total Score						
Total Percentage = Total Score/8 X 100							

Scoring chart				
Total percentage	Score			
0-50	0			
50-70	1			
70-85	2			
85-100	3			
Score for Standard 2.1.5.3.1				
Score for Standard 2.1.5.3.2				
Score for Standard 2.1.5.3.3				
Score for Standard 2.1.5.3.4				
Score for Standard 2.1.5.3.5				

Annex 2.1b Basic equipment and instruments for OPD

Racio aquinment			Score					
S.No.	and instruments	Required No.	General Medicine	Obstetrics/ Gynecology	Pediatrics	General Surgery	Orthopedics	
1.	Stethoscope*	1 for each practitioner	Wedicine	Oynecology		ourgery		
2.	Sphygmomanometer* (non-mercury) (*Pediatric size in pediatric OPD)	1 for each practitioner						
3.	Thermometer (digital)	2 in each table						
4.	Jerk hammer	1 for each practitioner						
5.	Flash light	1 for each practitioner						
6.	Disposable wooden tongue depressor	As per need						
7.	Hand sanitizer	1 in each table						
8.	Examination Gloves	As per need						
9.	X-Ray View Box	1 in each OPD						
10.	Measuring tape	1 in each table						
11.	Tuning fork	1 in each table						
12.	Proctoscope	1						
13.	Otoscope	1						
14.	Duck's Speculum	1						
15.	Aeyer's Spatula/ Slides (Pap Smear/ VIA materials)	1						
16.	Betadine/Swab	1						
17.	Fetoscope	1						
18.	Abdominal drape for patients	As per need						
19.	Pediatric Paracetamol	At least one syrup						
20.	Oral Rehydration Solution	At least one sachet						
21.	Goniometer	1 in each table						
22.	Plaster cutter	1						
	Total score		13	16	13	13	13	
	Maximum Sco	re						
Tota	l percentage= Total Sc Score x 100							
	* For pediatrics OPD, pediatric size							

Scoring chart					
Total percentage	Score				
0-50	0				
50-70	1				
70-85	2				
85-100	3				
Score for Standard 2.1.6.1					
Score for Standard 2.1.6.2					
Score for Standard 2.1.6.3					
Score for Standard 2.1.6.4					
Score for Standard 2.1.6.5					

Area	Code			
Special Clinics	2.2			
Immunization and Growth Monitoring Clinic	2.2.1	Verification		
Components		Standards	Obtained Score	Maximum Score
2.2.1.1 Time for patients	2.2.1.1	Immunization and growth monitoring service is available from 10 AM to 3 PM.		1
2.2.1.2 Staffing	2.2.1.2	Adequate numbers of healthcare workers are available (at least 2 mid-level health workers are assigned)		1
2.2.1.3 Maintaining patient privacy	2.2.1.3	Appropriate techniques have been used to ensure the patient privacy (separate rooms, curtains hung, maintaining queuing of patients).		1
2.2.1.4 Patient counseling	2.2.1.4.1	Counseling is provided to caretaker about the type of vaccine, its schedule, nutritional status of child.		1
	2.2.1.4.2	Appropriate IEC/BCC materials on vaccine, schedule and child growth and nutrition are available in clinic		1

2.2.1.5 Instrument, equipment and supplies available	2.2.1.5	Immunization and growth monitoring instrument, equipment and supplies are available(See Annex 2.2.1a Immunization and growth monitoring At the end of this standard)	3
2.2.1.6 Physical facilities 2.2.1.6.1		Adequate rooms and space for health worker and patients are available with at least one working table, chair for health worker and two patients' chair	1
	2.2.1.6.2	Light and ventilation are adequately maintained.	1
2.2.4.7 December	2.2.1.7.1	Patient's card (Health card, growth chart) and register available and services recorded	1
2.2.1.7 Recording and reporting	2.2.1.7.2	An adverse event following immunization, complication, severe under-nutrition and referral to other sites recorded and reported	1
	2.2.1.8.1	Masks and gloves are available and used	1
2.2.1.8 Infection prevention	2.2.1.8.2	There are well labeled colored bins for waste segregation and disposal as per HCWM guideline 2014 (MoHP)	1
	2.2.1.8.3	Hand washing facility with running water and soap is available for practitioners.	1
	2.2.1.8.4	Needle cutter is used.	1
2.2.1.8.5		Chlorine solution is available and utilized.	1
		Total Obtained Score	17
Standard 2.2.1		Total Percentage (Total Obtained Score/ 17 x100)	

Annex 2.2.1a Instruments, equipment and Supplies for Immunization and Growth Monitoring

SN	Name	Required Quantity	Score				
1	Weighing scale (Infantometer and Secca Scale)	At least one each					
2	Stadiometer	At least one					
3	MUAC tape	2					
4	Cold chain box set	At least one set					
5	Immunization as per national immunization protocol	At least two vial/ampule each					
6	Different size syringe for immunization (1,2,3,5,10 ml)	At least 10 each					
7	Cotton in swab container	As per needed					
8	Container for clean water	As per needed					
	Total score						
	Percentage = Total score/ 8 x 100						

Scoring Chart				
Total Percentage	Score			
0-50	0			
50-70	1			
70-85	2			
85-100	3			
Score for Standard 2.2.1.5				

Area	Code	Verification		
Special Clinics	2.2			
Family planning Clinic	2.2.2			
Components		Standards	Obtained Score	Maximum Score
2.2.2.1 Time for patients	2.2.2.1	Family planning service is available from 10 AM to 3 PM.		1
2.2.2.2 Space	2.2.2.2	A separate area dedicated for FP counseling and services		1
2.2.2.3 Staffing	2.2.2.3	Adequate numbers of healthcare workers are available (at least 2 mid-level health workers are assigned)		1
2.2.2.4 Maintaining patient privacy	2.2.2.4	Appropriate techniques have been used to ensure the patient privacy (separate rooms, curtains hung, maintaining queuing of patients).		1
2.2.2.5 Patient counseling	2.2.2.5.1	Counseling is provided to users for family planning methods		1
	2.2.2.5.2	Appropriate IEC/BCC materials on family planning including DMT tool used for counseling		1
2.2.2.6 Supplies available	2.2.2.6	Supplies for Family Planning Services available (See Annex 2.2.2a Supplies for FP services At the end of this standard)		3
2.2.2.7 Equipment and supplies available	2.2.2.7	Functional BP set, stethoscope, thermometer, and weighing scale available		1
2.2.2.8 Physical facilities	2.2.2.8.1	Adequate rooms and space for health worker and patients are available with at least one working table, chair for health worker and two patients' chair and one examination bed		1
	2.2.2.8.2	Light and ventilation are adequately maintained.		1

2.2.2.0 Pagarding	2.2.2.9.1	Patient's health card and register available and services recorded	1
2.2.2.9 Recording and reporting	2.2.2.9.2	FP related complication, defaulter and contraceptive failure are recorded and reported	1
	2.2.2.10.1	Masks and gloves are available and used	1
2.2.2.10 Infection prevention	2.2.2.10.2	There are well labelled colored bins for waste segregation and disposal as per HCWM guideline 2014 (MoHP)	1
	2.2.2.10.3	Hand-washing facility with running water and soap is available for practitioners.	1
	2.2.2.10.4	Needle cutter is used.	1
2.2.2.10.5		Chlorine solution is available and utilized.	1
Standard 2.2.2		Total Obtained Score	19
		Total Percentage (Total Obtained Score/ 19 x100)	

Annex 2.2.2a Supplies for Family Planning

SN	Name	Required Quantity	Score
	Condoms	As per needed	
	Combined oral contraceptive pills	As per needed	
	IUD	As per needed	
	IUD Insertion and removal Set	At least 2	
	Implants	As per needed	
	Implants insertion and removal set	At least 2	
	Injection Depo provera	As per needed	
	Emergency contraceptive pills	As per need	
	Sterile surgical gloves (different sizes)	2 each of different size	
	Percentage = Total score/ 9 x 100		

Scoring Chart			
Total Percentage	Score		
0-50	0		
50-70	1		
70-85	2		
85-100	3		
Score for Standard 2.2.2.6			

Area	Code	Verification		
ATT, ART clinic	2.2.3			
Components		Standards Obtained Score		Maximum Score
2.2.3.1 Time for patients	2.2.3.1	Clinic is open from 10 AM to 3 PM.		1
2.2.3.2 Staffing	2.2.3.2	Adequate numbers of healthcare workers are available in OPD (at least 2 mid-level health workers are assigned)		1
2.2.3.3 Maintaining patient privacy	2.2.3.3	Appropriate techniques have been used to ensure the patient privacy (separate rooms, curtains hung, maintaining queuing of patients).		1
2.2.3.4 Patient counseling 2.2.3.4.1		Counseling is provided to patients about the type of treatment being given and its consequences.		1
	2.2.3.4.2	Appropriate IEC/BCC materials on TB, HIV/AIDS (posters, leaflets) are available in the OPD waiting area.		1
2.2.3.5 Medicine available	2.2.3.5	Medicines for TB, HIV/AIDS as per government treatment protocol available in OPD		1
2.2.3.6 Equipment and supplies available	2.2.3.6	OPD has functional BP set, stethoscope, thermometer and weighing scale		1
2.2.3.7 Physical facilities	2.2.3.7.1	Adequate rooms and space for health worker and patients are available with at least one working table, chair for health worker and two patients' chair		1
	2.2.3.7.2	Light and ventilation are adequately maintained.		1
2.2.3.8 Facilities	2.2.3.8.1	Safe drinking water with mug or glass is available for taking medicine		1
for patients	2.2.3.8.2	Hand-washing facilities are available for patients.		1

2.2.3.9 Recording	2.2.3.9.1	Patient's card (TB, ART) and register available and services recorded	1
and reporting	2.2.3.9.2	Drug resistance, complication and referral to other sites recorded and reported	1
	2.2.3.10.1	Masks and gloves are available and used	1
2.2.3.10 Infection prevention	2.2.3.10.2	There are well labeled colored bins for waste segregation and disposal as per HCWM guideline 2014 (MoHP)	1
	2.2.3.10.3	Hand washing facility with running water and soap is available for practitioners.	1
	2.2.3.10.4	Needle cutter is used.	1
2.2.3.10.5		Chlorine solution is available and utilized.	1
Otan dand 0 0 0		Total Obtained Score	18
Standard 2.2.3		Total Percentage (Total Obtained Score/ 18 x100)	,

Area	Code	Verification		
Special Clinics	2.2			
Safe Abortion Services	2.2.4			
Components		Standards	Obtained Score	Maximum Score
2.2.4.1 Time for patients	2.2.4.1	Safe abortion services is available from 10 AM to 3 PM.		1
2.2.4.2 Space	2.2.4.2	A separate area dedicated for Safe Abortion counseling and services, area is washable and has separate instrument processing space for decontamination		1
2.2.4.3 Staffing	2.2.4.3.1	At least one medical officer or gynecologist trained and certified in first trimester SAS is available		1
2.2.4.3 Stalling	2.2.4.3.1	For surgical abortion, at least one medical officer or gynecologist or MDGP trained and certified in second trimester SAS is available		
2.2.4.4 Maintaining patient privacy	2.2.4.4	Appropriate techniques have been used to ensure the patient privacy (separate rooms, curtains hung, maintaining queuing of patients).		1
2.2.4.5 Patient 2.2.4.5.1		Counseling is provided to users on Safe Abortion Services, complication and family planning post abortion along with clear discharge instructions		1
	2.2.4.5.2	Appropriate IEC/BCC materials on safe abortion services and post abortion family planning services –Medical Abortion Chart, CAC counseling flip chart, second trimester counseling flipchart, DMT Tools used for counseling		1

Standard 2.2.4		Total Percentage (Total Obtained Score/ 19 x100)	
04		Total Obtained Score	19
	2.2.4.10.5	Chlorine solution is available and utilized.	 1
	2.2.4.10.4	Needle cutter is used.	1
	2.2.4.10.3	Hand-washing facility with running water and soap is available for practitioners.	1
2.2.4.10 Infection prevention	2.2.4.10.2	There are well labelled colored bins for waste segregation and disposal as per HCWM guideline 2014 (MoHP)	1
	2.2.4.10.1	Utility Gloves, Gumboot, Mask, Plastic Apron, Caps are available and used	1
reporting and histological examination	2.2.4.9.2	Product of conception is sent for histopathlogical examination and reports followed up	1
2.2.4.9 Recording,	2.2.4.9.1	Patient's health card and register available and services recorded along with complications if any	1
	2.2.4.8.2	Light and ventilation are adequately maintained.	1
2.2.4.8Physical facilities	2.2.4.8.1	Adequate rooms and space for health worker and patients are available with at least one working table, chair for health worker and two patients' chair, one examination bed, one procedure table and one foot step	1
available	2.2.4.7.2	Functional BP set, stethoscope, thermometer, and weighing scale available	1
2.2.4.7 Instruments, equipments and Supplies	2.2.4.7.1	Instruments, equipments and supplies for Safe Abortion Services available (See Annex 2.2.2a Instruments, equipments and supplies for Safe Abortion services At the end of this standard)	3
2.2.4.6 WHO Safe Surgery Checklist available	afe Surgery necklist 2.2.4.6 WHO safe surgery checklist is available and used for safe abortion services including written informed consent.		

Annex 2.2.4a Instruments, equipments and supplies for Safe Abortion services

SN	Name	Required Quantity	Score
1.	Shelf for storage	At least 1	
2.	Reliable Light source (goose neck light)	At least 1	
3.	Oxygen concentrater/ Oxygen filled cylinder with flow meter and mask	At least 1 Set	
4.	Light view box with glass/ plastic container and sieve for POC check	At least 1 each	

5.	Intubation set adult	1 set
6.	IV stand	At least 1
7.	Surgical drum (2)	As per needed
8.	Sterilized Chettle forceps with jar	At least 2
9.	Bivalve Speculum (3 sized- small, medium and large)	At least 3 each
10.	Stainless steel container with cover for storing instruments	At least 2
11.	Cheatle's forceps with jar	At least 2
12.	Instrument trolley	At least 2
13.	Abdominal drapes	As per need
14.	MVA aspirator	At least 2
15.	MVA cannula sizes 4-12	At least 2 each
16.	MVA cannula number (14 & 16)	At least 2 each
17.	MVA set	At least 2 Set
18.	D&E set	At least 2 Set
19.	Suture set with Long needle holder	At least 2
20.	Combi-pack (Mifepristone and Misoprostol)	
21.	Misoprostol only to treat incomplete abortion	
22.	Antibiotics (Injection Metronidazole 500mg/100ml, Tab Azithromycin 500mg)	As per need
23.	Uterotonics (Injection Oxytocin, Tablet Misoprotol, Injection ergometrine)	As per need
24.	Injection Xylocaine 1% /2% without adrenaline	2 vail each
25.	Injection Atropine	10 ampules
26.	Injection Adrenaline	10 ampules
27.	Injection Hydrocortisone	At least 3 vail
28.	Injection Dexamethasone	At least 3 vail
29.	Distilled Water (100ml)	At least 2 bottles

30.	Gloves (disposable) for P/V examination	At least 2 box		
31.	Surgical gloves different size	At least 2 each		
32.	Betadine Solution	At least 1 bottle		
33.	Disposable syringes 2 ml, 5 ml, 10 ml, 20 ml	At least 5 each		
34.	ET tubes of different size	At least 2 of each size		
35.	IV fluids (Normal Saline 0.9%, Ringers; Lactate, Dextrose 5% Normal Saline 0.9%)	At least 5 each		
36.	IV Infusion set	At least 5		
37.	IV canula (18 Gz, 20Gz)	At least 2 each		
38.	Foley's catheter and Urobag,	At least 2 set		
39.	Sutures of different size	At least 5 each		
40.	Soft brush for cleaning equipments	At least 2		
41.	Bucket or Basin	2-3 each of different size		
42.	IP flex available for processing MVA aspirator and cannula	One		
	Total score			
	Percentage = Total score/ 42 x 100			

Scoring Chart				
Total Percentage	Score			
0-50	0			
50-70	1			
70-85	2			
85-100	3			
Score for Standard 2.2.3.7.1				

Area	Code	Verification		
Emergency Service	2.3			
Components		Standards	Obtained score	Maximum score
2.3.1 Time for patients	2.3.1	Emergency room/ward is open 24 hours		1
2.3.2 Staffing	2.3.2.1	For 5-10 ER beds (Doctor : Nurse: Paramedics: Office Assistant = 1:1:1:1)		1
(per shift in ER)	2.3.2.2	The doctor, nurse and paramedics are trained in PTC, ETM, BLS and ACLS ² training.		1
	2.3.3.1	10% of the total hospital beds are allocated for ER of which 1% for red, 2% for yellow, 3% for green and 1 % for black color coded		1
	2.3.3.2	Adequate furniture and supplies (See Annex 2.3a Furniture and General Supplies for ER At the end of this standard)		3
2.3.3 Physical	2.3.3.3	Light and ventilation are adequately maintained.		1
facilities	2.3.3.4	Designated area for nursing station centrally placed in ER and all beds visible from nursing station		1
	2.3.3.5	Space allocated for duty room and changing room separate for male and female staffs with facilities of tea room		1
	2.3.3.6	Separate toilets for staffs at least one each- male, female and universal		1
	2.3.3.7	Separate land line/ mobile phone for emergency		1
2.3.4 Instruments/ equipment	2.3.4	Instruments and equipment to carry out the ER works are available and functioning (See Annex 2.3b ER Instruments and equipment At the end of this standard)		3
2.3.5 Medicines and supplies	2.3.5.1	Medicines and supplies to carry out the ER works are available (See Annex 2.3c Medicines and supplies for ER At the end of this standard)		3
	2.3.5.2	Emergency stock of medicines and supplies for mass casualty management		1
	2.3.6.1	Hospital maintains a triage system in the ER with 24 hours triage service		1
2.3.6 Triage	2.3.6.2	Triage category board and information to the public (Red, Yellow, Green Board) (descriptive flex)		1

² PTC- Primary Trauma Care, ETM- Emergency Trauma Management, BLS- Basic Life Support, ACLS- Advanced Cardiac Life Support

2.3.7 Emergency	2.3.7.1	In red area one of the bed is Resuscitation bed with availability of emergency crash trolley with emergency lifesaving drugs, cardiac monitor, non-invasive ventilator, oxygen concentrator	1
	2.3.7.2	Development of 001 or Blue code call system whenever any patient visited in Emergency collapses and need immediate and urgent emergency care	1
protocol in place	2.3.7.3	Emergency disposition of the patient either in observation ward or definite care ward or referral or discharge within 3-6 hours	1
	2.3.7.4	Critical patient transfer from emergency to OT or Inter-hospital transfer is accompanied at least by paramedics or Nurse for handover of patient	1
2.3.8 Maintaining patient privacy	2.3.8	Appropriate methods have been used to ensure patient privacy (separate rooms, curtains hung)	1
2.3.9 Security	2.3.9	The hospital has maintained security system for ER for 24 hours with CCTV coverage	1
	2.3.10.1	The hospital has mass casualty management protocol, and all staffs are updated with well labelled direction, prepositioning clipboards	1
0.0.40.Ma.a.a	2.3.10.2	Disaster area identified with adequate furniture to carry out Triage in case of disaster	1
2.3.10 Mass casualty/ disaster preparedness	2.3.10.3	Hospital carries out at least one mock drill and disaster preparedness once a year	1
prepareuriess	2.3.10.4	There must be disaster store in ER with equipment, instrument, medicines and supplies (See Annex 2.3d List of equipment, instrument, medicine and supplies for Disaster Store At the end of this standard)	3
2.3.11 Duty rosters	2.3.11	Duty rosters of the ER are developed regularly and available in appropriate location	1
2.3.12 Maintaining inventory	2.3.12	Separate inventories for emergency lifesaving drugs/equipment and narcotics are maintained	1
2.3.13 Securing narcotic drugs	2.3.13	Narcotic drugs are kept separately and securely with mandatory recording system	1
	2.3.14.1	Safe drinking water is available 24 hours	1
2.3.14 Facilities for patients	2.3.14.2	Hand washing facility with running water and liquid soap	1
	2.3.14.3	There are at least 3 toilets with hand washing facilities (1 for males, 1 for females, and 1 universal) for every 10 ER beds and for additional beds increase proportionately for male and female	1
2.3.15 Decontamination area	2.3.15	Decontamination area specified and practiced	1

	2.3.16.1	Staff wear mask and gloves during work	1
2.3.16 Infection prevention	2.3.16.2	There are clearly labeled colored bins for waste segregation and disposal as per HCWM Guideline 2014 (MoHP)	1
	2.3.16.3	Needle cutter is used	1
	2.3.16.4	Chlorine solution is available and utilized for decontamination	1
Standard 2.3		Total Obtained Score	44
		Total Percentage (Total Obtained Score/ 44 x100)	,

Annex 2.3a Furniture and General Supplies for ER

S.No.	Furniture and General Supplies	Required Quantity	Score
1.	Wheel chair	2 for every 5 ER beds	
2.	Trolley	1 for every 5 ER beds	
3.	Stretcher	1 for every 5 ER beds	
4.	Information board	1	
5.	Foot Step	2 for every 5 ER beds	
6.	Working Table/Station with 2 chairs	1	
7.	Stool (for visitor) each bed	1	
8.	Medicine Rack	1	
9.	Supplies Rack	1	
10.	Waste Bins (color coded and labelled as per HCWM guideline 2014 (MoHP))	1 set for every 5 ER beds	
11.	Poisoning Chart	1	
12.	Telephone set/Mobile	1	
13.	Reference Books with cupboard	1	
14.	Cup Board for narcotics	1	
15.	Screen	As per need	
16.	Cart/Trolley with medicines for emergency procedures	1	
17.	IV stand	At least one per bed	
18.	Bed Pan	2 for every 5 bed	
19.	Urinal	2 for every 5 bed	
Total Score			
	Total Percentag	e =Total Score/19 X 100	

Scoring chart		
Total percentage	Score	
0-50	0	
50-70	1	
70-85	2	
85-100	3	
Score for Standard 2.3.3.2		

Annex 2.3b ER Equipment and Instrument

SN	Equipment /Instruments	Required No.	Score
1.	ECG machine (12 Leads)	1	
2.	Defibrillator	1	
3.	Foot / Electric Suction Machine	2	
4.	Portable ventilator/ Non-invasive ventilator	1	
5.	Positive Airway Pressure machine with accessories	1	
6.	Nebulizer set	1	
7.	Cardiac monitors with non-invasive BP cuffs	1 (For 5 beds)	
8.	BP set and Stethoscope (each treatment room)	2	
9.	Pulse oximeter	1	
10.	Glucometer with strips	1	
11.	Duck Speculum	2	
12.	Protoscope	2	
13.	Otoscope set	1	
14.	Nasal Speculum	1	
15.	Laryngoscope with batteries and blades	2	
16.	ET tubes of different sizes	At least 2 each	
17.	Torch Light	2	
18.	Geudel Airway	2	
19.	Ambu Bag (Adult and Pediatric)	2	
20.	Bougie	2	

21.	Endotracheal tube of different sizes	6
22.	Different size mask	6
23.	Laryngeal mask airway (Adult and Pediatric)	1 each
24.	Oxygen tubes and masks	10 each
25.	Suture Set	4
26.	Catheterization set	2
27.	Dressing set	2
28.	Water sealed drainage set	1
29.	N/G tube Aspiration set	1
30.	Ear Irrigation Set	1
31.	Cervical collar	4
32.	Spinal backboard	1
33.	Splints	3
34.	Arm Slings	3
35.	Portable Light	2
Total Score		
	Total Percentage	=Total Score/34X 100

Scoring chart		
Total percentage	Score	
0-50	0	
50-70	1	
70-85	2	
85-100	3	
Score for Standard 2.3.4		

Annex 2.3c Medicines and supplies for ER (required number proportionate to ER beds 1:2)

SN	Name	Score
1.	Atropine Injection	
2.	Adrenaline Injection	
3.	Xylocaine 1% and 2% Injections with Adrenaline	

4.	Xylocaine 1% and 2 % Injections without Adrenaline
5.	Xylocaine Gel
6.	Diclofenac Injection
7.	Hyoscine Butylbromide Injection
8.	Diazepam injection
9.	Morphine Injection / Pethidine Injection
10.	Hydrocortisone Injection
11.	Antihistamine Injection
12.	Dexamethasone Injection
13.	Ranitidine/Omeperazole Injection
14.	Frusemide Injection
15.	Dopamine injection
16.	Noradrenaline injection
17.	Digoxin injection
18.	Verapamil injection
19.	Amidarone injection
20.	Glyceryl trinitrate injection/ tab
21.	Labetolol injection
22.	Magnesium Sulphate injection (loading dose)
23.	Sodium bicarbonate injection
24.	Calcium Gluconate injection
25.	Ceftriaxone Injection
26.	Metronidazole Injection
27.	Charcoal Power
28.	Normal Saline Injection
29.	Ringers' Lactate Injection
30.	Dextrose 5% Normal Saline Injection
31.	Dextrose 5% Injection
32.	Dextrose 25%/50% Injection (ampoule)
33.	IV Infusion set (Adult/Pediatric)
34.	IV Canula (16, 18, 20, 22, 24, 26 Gz)

35.	Foley's Catheter (different French)	
36.	Disposable syringes (1 ml, 3 ml, 5 ml, 10 ml, 20 ml, 50 ml)	
37.	Disposable Gloves (Size- 6, 6.5, 7, 7.5)	
38.	Distilled Water	
39.	Sodium chloride-15%w/v and Glycerin-15% w/v (for enema)	
	Total Score	

Scoring chart		
Total percentage	Score	
0-50	0	
50-70	1	
70-85	2	
85-100	3	
Score for Standard 2.3.5.1		

Annex 2.3d List of equipment, instrument, medicine and supplies for Disaster Store

S.No.	Equipment and Instruments	Required Number	Score
1.	Stretcher/ trolley	5	
2.	Spinal boards	5	
3.	Wheel chairs	5	
4.	Medicine trolley	2	
5.	Portable suction machine	2	
6.	Nebulizer machine	2	
7.	Fluid warmer	2	
8.	Bp instrument	10	
9.	Stethoscope	10	
10	Saturation probe	5	
11.	Thermometer	5	
12.	Suture sets	5	
13.	Dressing sets	5	
MEDICINES			

15. Diclofenac Paracetamol Injection 50 16. Tramadol Injection 50 17. Ondensterone Injection 50 18. Cefazoline Injection 20 19. Metronidazole Injection 20 20. Ketorolac Injection 20 21. Transemic Acetate Injection 20 22. Atropine Injection 50 23. Adrenaline Injection 50 24. Midazolam Injection 20 25. Xylocaine 2% Injection 20 26. Vitamin B-complex Injection 20 27. Succinylcholine Injection 20 28. Normal Saline /Ringers' Lactate/ Dextrose 5% Normal Saline Injection 20 each 29. Hemaecel Injection 5 1ntubation articles 30. Ambu bag (adult,paed.) 10 31. Resuscitation masks (adult, pediatric, newborn) 10 each 32. Endo-tracheal (ET) tubes different size 5 each		Tetanus Toxoid Injection	50
17. Ondensterone Injection 50 18. Cefazoline Injection 20 19. Metronidazole Injection 20 20. Ketorolac Injection 20 21. Transemic Acetate Injection 50 22. Atropine Injection 50 23. Adrenaline Injection 50 24. Midazolam Injection 20 25. Xylocaine 2% Injection 20 26. Vitamin B-complex Injection 20 27. Succinylcholine Injection 20 28. Normal Saline /Ringers' Lactate/ Dextrose 5% Normal Saline Injection 50 10. Hemaecel Injection 50 Intubation articles 30. Ambu bag (adult,paed.) 10 31. Resuscitation masks (adult, pediatric, newborn) 10 each	15.	Diclofenac Paracetamol Injection	50
18. Cefazoline Injection 20 19. Metronidazole Injection 20 20. Ketorolac Injection 20 21. Transemic Acetate Injection 20 22. Atropine Injection 50 23. Adrenaline Injection 50 24. Midazolam Injection 20 25. Xylocaine 2% Injection 20 26. Vitamin B-complex Injection 20 27. Succinylcholine Injection 20 28. Normal Saline /Ringers' Lactate/ Dextrose 5% Normal Saline Injection 50 10 Let Memaecel Injection 50 11 Let Memaecel Injection 50 12 Let Memaecel Injection 50 13 Ambu bag (adult, paed.) 10 31 Resuscitation masks (adult, pediatric, newborn) 10 each	16.	Tramadol Injection	50
19. Metronidazole Injection 20 20. Ketorolac Injection 20 21. Transemic Acetate Injection 20 22. Atropine Injection 50 23. Adrenaline Injection 20 24. Midazolam Injection 20 25. Xylocaine 2% Injection 20 26. Vitamin B-complex Injection 20 27. Succinylcholine Injection 20 28. Normal Saline /Ringers' Lactate/ Dextrose 5% Normal Saline Injection 5 Intubation articles 30. Ambu bag (adult, paed.) 10 31. Resuscitation masks (adult, pediatric, newborn) 10 each	17.	Ondensterone Injection	50
20. Ketorolac Injection 20 21. Transemic Acetate Injection 20 22. Atropine Injection 50 23. Adrenaline Injection 50 24. Midazolam Injection 20 25. Xylocaine 2% Injection 20 26. Vitamin B-complex Injection 20 27. Succinylcholine Injection 20 28. Normal Saline /Ringers' Lactate/ Dextrose 5% Normal Saline Injection 5 Intubation articles 30. Ambu bag (adult,paed.) 10 31. Resuscitation masks (adult, pediatric, newborn) 10 each	18.	Cefazoline Injection	20
21. Transemic Acetate Injection 20 22. Atropine Injection 50 23. Adrenaline Injection 50 24. Midazolam Injection 20 25. Xylocaine 2% Injection 20 26. Vitamin B-complex Injection 20 27. Succinylcholine Injection 20 28. Normal Saline /Ringers' Lactate/ Dextrose 5% Normal Saline Injection 5 Intubation articles 30. Ambu bag (adult,paed.) 10 31. Resuscitation masks (adult, pediatric, newborn) 10 each	19.	Metronidazole Injection	20
22.Atropine Injection5023.Adrenaline Injection5024.Midazolam Injection2025.Xylocaine 2% Injection2026.Vitamin B-complex Injection2027.Succinylcholine Injection2028.Normal Saline /Ringers' Lactate/ Dextrose 5% Normal Saline Injection20 each29.Hemaecel Injection5Intubation articles30.Ambu bag (adult,paed.)1031.Resuscitation masks (adult, pediatric, newborn)10 each	20.	Ketorolac Injection	20
23. Adrenaline Injection 50 24. Midazolam Injection 20 25. Xylocaine 2% Injection 20 26. Vitamin B-complex Injection 20 27. Succinylcholine Injection 20 28. Normal Saline /Ringers' Lactate/ Dextrose 5% Normal Saline Injection 5 Intubation articles 30. Ambu bag (adult,paed.) 10 31. Resuscitation masks (adult, pediatric, newborn) 10 each	21.	Transemic Acetate Injection	20
24. Midazolam Injection 20 25. Xylocaine 2% Injection 20 26. Vitamin B-complex Injection 20 27. Succinylcholine Injection 20 28. Normal Saline /Ringers' Lactate/ Dextrose 5% Normal Saline Injection 20 each 29. Hemaecel Injection 5 Intubation articles 30. Ambu bag (adult, paed.) 10 31. Resuscitation masks (adult, pediatric, newborn) 10 each	22.	Atropine Injection	50
25. Xylocaine 2% Injection 20 26. Vitamin B-complex Injection 20 27. Succinylcholine Injection 20 28. Normal Saline /Ringers' Lactate/ Dextrose 5% Normal 20 each Saline Injection 5 Intubation articles 30. Ambu bag (adult,paed.) 10 31. Resuscitation masks (adult, pediatric, newborn) 10 each	23.	Adrenaline Injection	50
26. Vitamin B-complex Injection 20 27. Succinylcholine Injection 20 28. Normal Saline /Ringers' Lactate/ Dextrose 5% Normal 20 each Saline Injection 5 Intubation articles 30. Ambu bag (adult,paed.) 10 31. Resuscitation masks (adult, pediatric, newborn) 10 each	24.	Midazolam Injection	20
27. Succinylcholine Injection 20 28. Normal Saline /Ringers' Lactate/ Dextrose 5% Normal 20 each Saline Injection 5 Intubation articles 30. Ambu bag (adult,paed.) 10 31. Resuscitation masks (adult, pediatric, newborn) 10 each	25.	Xylocaine 2% Injection	20
28. Normal Saline /Ringers' Lactate/ Dextrose 5% Normal 20 each 29. Hemaecel Injection 5 Intubation articles 30. Ambu bag (adult,paed.) 10 31. Resuscitation masks (adult, pediatric, newborn) 10 each	26.	Vitamin B-complex Injection	20
Saline Injection 29. Hemaecel Injection 5 Intubation articles 30. Ambu bag (adult,paed.) 31. Resuscitation masks (adult, pediatric, newborn) 10 each	27.	Succinylcholine Injection	20
Intubation articles 30. Ambu bag (adult,paed.) 31. Resuscitation masks (adult, pediatric, newborn) 10 each	28.		20 each
30. Ambu bag (adult,paed.) 31. Resuscitation masks (adult, pediatric, newborn) 10 each	29.	Hemaecel Injection	5
31. Resuscitation masks (adult, pediatric, newborn) 10 each	Intubat	tion articles	
	30.	Ambu bag (adult,paed.)	10
32. Endo-tracheal (ET) tubes different size 5 each	31.	Resuscitation masks (adult, pediatric, newborn)	10 each
	32.	Endo-tracheal (ET) tubes different size	5 each
33. Airways 5	33.	Airways	5
34. Laryngoscope 5	34.	Laryngoscope	5
35. ECG Leads 30	35.	ECG Leads	30
SUPPLIES	SUPPL	LIES	
36. Triage tags 100	36.	Triage tags	100
37. Extra I/V stand 20	37.	Extra I/V stand	20
38. Portable oxygen cylinder 5	38.	Portable oxygen cylinder	5
39. Plastic aprons 10	39.	Plastic aprons	10
40. Gowns 10	40.	Gowns	10
41. Extra Mattress 50	41.	Extra Mattress	50
42. Blankets 50	42.	Blankets	50
43. Screens 3	43.	Screens	3
44. Scissors 5	44.	Scissors	5
45. Splints 15	45	Splints	15
46. Cervical collar(hard/soft) 20	45.		

47.	Arm slings	20
48.	Pelvic binder	5
49.	Bandages	50
50.	Crepe bandage	20
51.	Elastoplast	20
52.	Leuckoplast	20
53.	Nebulizer kit set	2
54.	Oxygen masks	10
55.	Pressure Monitoring (PMO) line (for infusion)	10
56.	Chest tube set (No.28,32)	10
57.	Drainage bag	20
58.	Foleys catheter/ Urobag	20 each
59.	Surgical gloves Different Size	30 of each size
60.	Examination gloves	2 boxes
61.	Utility gloves	10
62.	Betadine /spirit	10
63.	IV Canula of all size, IV set and Buret Set	20 each
64.	Syringes of different size (3ml,5ml, and 10ml) / (20ml, 50ml)	50 each/ 20 each
65.	Suction tubes different size	5 each
66.	Yanker suction	1
67.	Sterile gauze, cotton, dressing pads.	1 medium size steel drum each
68.	Hand Sanitizer	20
69.	Torch lights	5
70.	Note book	10
71.	Ball pens	10
Total s	core	
Total p	ercentage = Total Score/ 71 x100	

Scoring chart		
Total percentage	Score	
0-50	0	
50-70	1	
70-85	2	
85-100	3	
Score for Standard 2.3.14.4		

Area	Code			
Dressing and Injections, Routine Procedures (DIRP)	2.4	Verification		
Components		Standards	Obtained Score	Maximum Score
2.4.1 Working space	2.4.1	A separate room for routine dressing and injection service is available.		1
2.4.2 Furniture & general Adequate furniture and general supplies are available (See Annex 2.4a Furniture and General Supplies for		Adequate furniture and general supplies are available (See Annex 2.4a Furniture and General Supplies for DIRP At the end of this standard).		3
2.4.3 Services available 2.4.3 Minimum dressing services and routine procedures are available (See Annex 2.4b List of Minimum Services for DIRP At the end of this standard).			3	
2.4.4 Disposable 2.4.4 supplies		Medicines and supplies needed for dressing, injection and routine procedures are available (See Annex 2.4c Medicine and Supplies for DIRP At the end of this standard).		3
2.4.5 Sterile supplies	2.4.5.1	Adequate quantity of sterilized packs for wound dressing are available (See Annex 2.4d Sterile Supplies for DIRP At the end of this standard).		3
	2.4.5.2	Separate containers for sterile gauze and cotton balls are available.		1
	2.4.6.1	Mask, gloves, plastic apron, boots and goggles are available and used whenever required.		1
2.4.6 Infection prevention and	2.4.6.2	At least three color coded waste bins as per HCWM guideline 2014 (MoHP) are available and used		1
waste disposal	2.4.6.3	Supplies trolley with needle cutter is available and used		1
	2.4.6.4	Hand-washing facility with running water and soap		1
	2.4.6.5	Chlorine solution is available and utilized for decontamination		1
2.4.7 Documentation	2.4.7	Proper records of all procedures are kept and reported.		1
Standard 2.4		Total Obtained Score		20
		Total Percentage (Total Obtained Score/ 20 x100)		

Annex 2.4a Furniture and General Supplies for DIRP

SN	General Items	Required No.	Score
1.	Treatment Beds (Mattress/ Pillow)	1	
2.	Working Table	1	
3.	Chairs	1	
4.	Bowl with chlorine solution (set)	1	
5.	Bucket with soap water	1	
6.	Needle cutter	1	

7.	Flash light	1	
8.	Portable Lamp	1	
9.	Wall Clock	1	
Total Score			
Total Percentage = Total Score/9 X 100			

Scoring chart		
Total percentage	Score	
0-50	0	
50-70	1	
70-85	2	
85-100	3	
Score for Standard 2.4.2		

Annex 2.4b List of Minimum Services for DIRP

S. No.	Services/ Procedures Available	Score	
1.	Simple dressing change		
2.	Skin suture removal		
3.	Splinting		
4.	Multiple wound dressing		
5.	Large wounds requiring padding		
6.	Dressing change under local anesthesia		
7.	Incision and drainage		
8.	Catheterization (insertion and removal)		
Total Score			
	Total percentage = Total Score/8 x100		

Scoring Chart		
Total Percentage	Score	
0-50	0	
50-70	1	
70-85	2	
85-100	3	
Score for Standard 2.4.3		

Annex 2.4c Medicines and Supplies for DIRP

SN	Supplies	Required No.	Score
1.	Lignocaine Hydrochloride 1%	2-3	
2.	Lignocaine Hydrochloride 2%	2-3	
3.	Lignocaine Hydrochloride 2% with adrenaline	2-3	
4.	Povidine Iodine Solution	2-3	
5.	Hydrogen Peroxide Solution	1	
6.	Cotton bandages	As per need	
7.	Silk 2-0	As per need	
8.	Polypropylene (Prolene) 2-0, 3-0, 4-0	As per need (2-3)	
9.	Catheter of different size	2 of each size	
10.	Sprit	2	
11.	Disposable syringes 1 ml, 3 ml,t 5 ml, 10 ml	As per need	
12.	Sterile gloves different size	As per need	
13.	Disposable Gloves	As per need	
14.	Masks	As per need	

Scoring Chart		
Total Percentage	Score	
0-50	0	
50-70	1	
70-85	2	
85-100	3	
Score for Standard 2.4.4		

Annex 2.4d Sterile Supplies for DIRP

SN	General items	Required No.	Score
1.	Sterile Dressing Set (must be in wrapper)	5-10	
2.	Sterile Suture Sets (must be in wrapper)	2-3	
3.	Sterile Suture Removal Set (must be in wrapper)	2-3	
4.	Sterile Catheter Set (must be in wrapper)	2-3	
5.	Sterile Cheatle Forceps with Jar	2	

6.	Sterile cotton balls in steel drum	1 drum					
7.	Sterile gauze pieces in steel drum	1 drum					
8.	Sterile gauze pads	1 drum					
9.	Sterile extra instruments in separate tray	As per need					
	Total Score						

Scoring Chart							
Total Percentage	Score						
0-50	0						
50-70	1						
70-85	2						
85-100	3						
Score for Standard 2.4.5.1							

Area	Code	Verification						
Hospital Pharmacy Service	2.5							
Components		Standards	Obtained Score	Maximum Score				
2.5.1 Pharmacy unit available	2.5.1	Hospital has designated pharmacy unit		1				
2.5.2 Governance committee	2.5.2.	Governance committee for hospital are formed pharmacy-service guideline:	based on hos	spital				
for hospital pharmacy	2.5.2.1	Drug and Therapeutic committee (DTC)		1				
services	2.5.2.2	Hospital pharmacy operation committee		1				
2.5.3 Hospital	2.5.3.1	Hospital has prepared formulary list based on Nepalese National Formulary (NNF) approved by DTC		1				
formulary Heading: Availability of medicines and	2.5.3.2	Hospital formulary list includes all medicines and supplies as per services provided by hospital		1				
supplies	2.5.3.3	Hospital has all ,medicines and supplies available as per approved hospital formulary list		1				

	1		
	2.5.4.1	Annual procurement plan for medicines and supplies for pharmacy services is available	1
	2.5.4.2	Procurement is done based on public procurement guideline	1
2.5.4 Good	2.5.4.3	Product specification for each medicine and related supplies of approved formulary list is available	1
procurement practice	2.5.4.4	Technical criteria on quality assurance of procured medicines is included in tender document	1
	2.5.4.5	Certificate of analysis (CoA) from manufacturer of each batch of procured medicine is available	1
	2.5.3.4	Selling price of the drugs does not exceed 20% of the procurement price	1
2.5.4 Pharmacy service hours	2.5.4	The pharmacy is open 24x7	1
2.5.5 Staffing	2.5.5.1	Pharmacy unit is led by at least one pharmacist	1
as per hospital pharmacy service guideline 2072	2.5.5.2	Pharmacy has at least one assistant pharmacist and one office assistants in each shift	1
garasimo zor z	2.5.5.3	Duty roster of pharmacy to cover 24 hours service is prepared and visibly placed	1
2.5.7 Display of list of free medicines	2.5.7	The list of free medicines is displayed in a clearly visible place.	1
2.5.8 Availability of medicines for specific programs	2.5.8	All of the required medicines and supplies for specific programs are available in pharmacy (less than 50%= 0; 50-70 =1, 70-85=2 85-100= 3)	3
2.5.9 Inpatient pharmacy services available	2.5.9	Hospital pharmacy directly supplies inpatient medicine and supplies to wards and OT	1
2.5.10 Electronic record keeping	2.5.10	Pharmacy uses computer with software for inventory management and medicine use	1
2.5.12 Pharmacy stock available			3
2.5.13 Display	2.5.13.1	All the medicines and supplies are displayed in clean racks following either alphabetical orders and generic names or grouping as use	1
and storage of medicines	2.5.13.2	Temperature of pharmacy is monitored and recorded and is maintained in range of (25+/-2°C)	1
	2.5.13.3	Functional freeze +/-4°C for thermolabile medicine	1

Standard 2.5	2.5.20	surplus drugs, vaccines or sera, etc) management is done based on HCWM guideline 2014 (MoHP) or returned to the supplier on time Total Obtained Score	39
	2.5.20	surplus drugs, vaccines or sera, etc) management is done based on HCWM guideline 2014 (MoHP) or returned to the	1
2.5.20 Pharmaceutical waste disposal		Pharmaceutical waste (expired or unused pharmaceutical products, spilled contaminated pharmaceutical products	
and quantification of data	2.5.19.2	Pharmacy department conducts studies on drug utilization and quantification	1
2.5.19 Drug utilization review	2.5.19.1	Pharmacy department operates pharmacovigilance activities and adverse drug reaction (ADR) Reporting	1
2.5.18 Pharmacy Inventory	2.5.18	Every month, all medicines and supplies are counted, out- of-date discarded, and tallied with the medical store.	1
2.5.17 First Expiry First Out (FEFO)	Expiry First Out 2.5.17 FEFO system is maintained using standard		1
medicines	2.5.16.2	Each medicine is given with written instructions on how to take	1
2.5.16 Dispensing	2.5.16.1	Medicine is dispensed using electronic billing with barcode system	1
2.5.15 Generic prescription	2.5.15	Hospital has pre-printed list of medicines for generic prescription available	1
pationic	2.5.14.3	IEC materials (posters, leaflets, national hospital formulary) about the appropriate use for medicines are available in the pharmacy area.	1
2.5.14 Information to patients	2.5.14.2	Information regarding the medicines is provided to the patients.	1
	2.5.14.1	Pharmacy department has its allocated separate information and counseling unit with reference books or e-books	1

Area Code		- Verification					
Inpatient Service ³	2.6	Vermication					
Components		Standards	Obtained Score	Maximum Score			
	2.6.1.1	Separate space for nursing station is available in each ward (See Checklist 2.6 At the end of this standard for scoring)		3			
2.6.1 Space for work	2.6.1.2	Separate changing room available for male and female staffs (See Checklist 2.6 At the end of this standard for scoring)		3			
	2.6.1.3	Separate store room is available (See Checklist 2.6 At the end of this standard for scoring)		3			
	2.6.2	Furniture and supplies to carry out the inpatie functioning	ent services ar	e available and			
	2.6.2.1	Medicine Ward (See Annex 2.6a furniture and supplies for inpatient wards At the end of this standard)		3			
2.6.2 Furniture and supplies available and	2.6.2.2	Surgery Ward (See Annex 2.6a furniture and supplies for inpatient wards At the end of this standard)		3			
functioning	2.6.2.3.1	Pediatrics Ward (See Annex 2.6a furniture and supplies for inpatient wards At the end of this standard)		3			
	2.6.2.3.2	Separate area dedicated for play room with play materials for different pediatric age groups		1			
	2.6.3	Medicine and supplies to carry out the inpatie wards	ent services ar	e available in			
2.6.3 Medicine	2.6.3.1	Medicine Ward (See Annex 2.6b medicine and supplies for inpatient wards At the end of this standard)		3			
and supplies available	2.6.3.2	Surgery Ward (See Annex 2.6b medicine and supplies for inpatient wards At the end of this standard)		3			
	2.6.3.3	Pediatrics Ward (See Annex 2.6b medicine and supplies for inpatient wards At the end of this standard)		3			
2.6.4 Nursing station 2.6.4 There is a set of at least one table and two chairs in the nursing station and shelves for storage of charts and inpatient forms and formats (See Checklist 2.6 At the end of this standard for scoring)			3				
2.6.5 Nursing and support staff for inpatient service	2.6.5	Adequate numbers of nursing staff are available in ward per shift (nurse patient ratio 1:6 in general ward) and at least one trained office assistant/ward attendant per shift in each ward(See Checklist 2.6 At the end of this standard for scoring)		3			

Separate Set of Sheets for Assessment of Service Standards including - Checklist and Annexes, should be used for Each Ward Allocated for Inpatient Service and scoring of cumulative standards is done at end of all inpatient wards' assessment

2.6.6 Duty rosters	2.6.6	Duty roster of doctors, nurses, paramedics and support staffs kept visibly in nursing station (See Checklist 2.6 At the end of this standard for scoring)	3
2.6.7 Communication	2.6.7	Telephone facility is available with list of important contact numbers and hospital codes visibly kept (See Checklist 2.6 At the end of this standard for scoring)	3
	2.6.8.1	All staffs in wards are trained for BLCS and oriented about emergency code 001 or blue code (See Checklist 2.6 At the end of this standard for scoring)	3
	2.6.8.2	At least one emergency trolley with emergen (See Annex Emergency Trolley for Inpatient)	cy medicine available in ward
2.6.8 Emergency	2.6.8.2.1	Medicine Ward (See Annex 2.6c Emergency Trolley for Inpatient At the end of this standard)	3
management of inpatients	2.6.8.2.2	Surgery Ward (See Annex 2.6c Emergency Trolley for Inpatient At the end of this standard)	3
	2.6.8.2.3	Pediatrics Ward (See Annex 2.6c Emergency Trolley for Inpatient At the end of this standard)	3
	2.6.8.3	At least one defibrillator in immediate accessible area (See Checklist 2.6 At the end of this standard for scoring)	3
2.6.9 Safe Abortion Service (SAS) available	2.6.9	Safe abortion service (SAS) is available as per National SAS Implementation Guideline	1
	2.6.10.1	Separate area designated for admission of male and female inpatients in wards (See Checklist 2.6 At the end of this standard for scoring)	3
2.6.10 Physical facilities for	2.6.10.2	There are adequate separate toilets for male and female patients in each ward (1 for 6 female bed and 1 for 8 male beds) (See Checklist 2.6 At the end of this standard for scoring)	3
patient	2.6.10.3	Safe drinking water is available 24 hours for inpatients(See Checklist 2.6 At the end of this standard for scoring)	3
	2.6.10.4	Hours/ Time allocated for visitors to meet the inpatients and followed accordingly (See Checklist 2.6 At the end of this standard for scoring)	3
	2.6.10.5	Separate space is available for patients' visitors (Kuruwa Ghar).	1
2.8.11 Communication	2.6.11	Basic information regarding admitted patients is displayed in a separate board (See Checklist 2.6 At the end of this standard for scoring)	3

Standard 2.6		Total Percentage (Total Obtained Score/ 96 x100)	,
Ctondovd 2.C		Total Obtained Score	96
	2.6.14.6	Chlorine solution is available and utilized for decontamination (See Checklist 2.6 At the end of this standard for scoring)	3
	2.6.14.5	Needle cutter is used (See Checklist 2.6 At the end of this standard for scoring)	3
	2.6.14.4	Hand-washing facility with running water and liquid soap is available and being practiced (See Checklist 2.6 At the end of this standard for scoring)	3
2.614 Infection prevention	2.6.14.3	There are well labelled color-coded bins for waste segregation and disposal as per HCWM ⁵ guideline 2014 (MoHP) (See Checklist 2.6 At the end of this standard for scoring)	3
	2.614.2	Each ward has hand sanitizer in visible place for health workers to use before and after touching patients (See Checklist 2.6 At the end of this standard for scoring)	3
	2.6.14.1	PPE ⁴ are available and used whenever required(See Checklist 2.6 At the end of this standard for scoring)	3
2.613 Recording and reporting	2.613	Admission and discharge registers are available and are being filled completely (HMIS 8.1 and 8.2) (See Checklist 2.6 At the end of this standard for scoring)	3
2.6.12 IEC/BCC Materials 2.6.12		Appropriate IEC/BCC materials (posters, leaflets etc.) are available in the inpatient ward with focus on infection prevention. (See Checklist 2.6 At the end of this standard for scoring)	3

Checklist 2.6 Inpatient Services (1= Medicine Ward 2= Surgery ward 3= Pediatrics Ward)

Code	Standards	1	2	3	Total Score	Percentage	Scoring	Direction of use
2.6.1.1	Separate space for nursing station is available in each ward							Go to Standard 2.6.1.2
2.6.1.2	Separate changing room available for male and female staffs							Go to Standard 2.6.1.3
2.6.1.3	Separate store room is available							Go to Standard 2.6.2

⁴ PPE = Personal Protective Equipment

⁵ HCWM = Health Care Waste Management

2.6.4	There is a set of at least one table and two chairs in the nursing station and shelves for storage of charts and inpatient forms and formats				Go to Standard 2.6.5
2.6.5	Adequate numbers of nursing staff are available in ward per shift (nurse patient ratio 1:6 in general ward) and at least one trained office assistant/ward attendant per shift in each ward				Go to Standard 2.6.6
2.6.6	Duty roster of doctors, nurses, paramedics and support staffs kept visibly in nursing station				Go to Standard 2.6.7
2.6.7	Telephone facility is available with list of important contact numbers and hospital codes visibly kept				Go to Standard 2.6.8
2.6.8.1	All staffs in wards are trained for BLCS and oriented about emergency code 001 or blue code				Go to Standard 2.6.8.2
2.6.8.3	At least one defibrillator in immediate accessible area				Go to Standard 2.6.10
2.6.10.1	Separate area designated for admission of male and female inpatients in ward				Go to Standard 2.6.9.2
2.6.10.2	There are adequate separate toilets for male and female patients in each ward (1 for 6 female bed and 1 for 8 male beds)				Go to Standard 2.6.10.3
2.6.10.3	Safe drinking water is available 24 hours for inpatients				Go to Standard 2.6.10.4
2.6.10.4	Hours/ Time allocated for visitors to meet the inpatients and followed accordingly				Go to Standard 2.6.10.5
2.6.10.5	Separate space is available for patients' visitors (Kuruwa Ghar).				Go to Standard 2.6.11
2.6.11	Basic information regarding admitted patients is displayed in a separate board				Go to Standard 2.6.12
2.6.12	Appropriate IEC materials (posters, leaflets etc.) are available in the inpatient ward with focus on infection prevention				Go to Standard 2.6.13
2.6.13	Admission and discharge registers are available and are being filled completely (HMIS 8.1 and 8.2)				Go to Standard 2.6.14
2.6.14.1	PPE are available and used whenever required				Go to Standard 2.6.14.2

2.6.14.2	Each ward has hand sanitizer in visible place for health workers to use before and after touching patients			Go to Standard 2.6.14.3
2.6.14.3	There are well labelled color-coded bins for waste segregation and disposal as per HCWM guideline 2014 (MoHP)			Go to Standard 2.6.14.4
2.6.14.4	Hand-washing facility with running water and liquid soap is available and being practiced			Go to Standard 2.6.14.5
2.6.114.5	Needle cutter is used			Go to Standard 2.6.14.6
2.6.14.6	Chlorine solution is available and utilized for decontamination			Score Standard 2.6

Each row gets a score of 1 if available otherwise 0.

Total Percentage = Total Score/ No of wards (3) x100

Plot the scoring based on the scoring chart and fill in the respective standards in tool and checklist

Scoring Chart			
Total Percentage	Score		
0-50	0		
50-70	1		
70-85	2		
85-100	3		

Annex 2.6a Furniture and Supplies for inpatient wards (1= Medicine Ward 2= Surgery ward 3= Pediatrics Ward)

SN	General Items	Required Number	Score			
			1	2	3	
1.	Working table	1-2				
2.	Chairs	2				
3.	Cup board	2				
4.	Shelves	1				
5.	Bed side table	per bed-1				
6.	Stools (for visitor)	per bed 1				
7.	Patient Beds (Metal bed / adjustable head/ mechanical ratchet, 3 X 6 ft.)	As per sanctioned bed				

8.	IV stand	As per bed			
9.	Medicine trolley	1			
10.	Dressing trolley	1			
11.	Wall Clock	2			
12.	Oxygen Concentrator	1 per 5 bed			
13.	Suction machine (foot/electric)	1			
14.	Laryngoscope with blade and batteries	1			
15.	Self-inflating bag air mask – adult, child, neonate size	1 set			
16.	BP set and stethoscope (Non-Mercury)	2 sets			
17.	Thermometer	3-5			
18.	Baby and adult weighing scale	1 each			
19.	Steel drum with sterile cotton	1			
20.	Steel drum with sterile gauze and pad	1			
21.	Scissors	2			
22.	Cheatle Forceps with Jar	2			
23.	Catheter set	2			
24.	Dressing set	2			
25.	Mattress with bedcover, pillow with pillow cover, blanket with cover	1 set per bed			
26.	Torch with extra batteries and bulb	2-3			
27.	Inpatient register as per ICD code	As per need			
28.	Inventory Records	As per need			
29.	Cardex files	As per bed			
30.	Waste bins color coded based on HCWM guideline 2014 (MoHP)	1 set per room			
	Total Score				
	Total percentage= Total Score/30 x 100				

Each row gets a score of 1 if the mentioned medicines are available otherwise 0.

Scoring Chart			
Total Percentage	Score		
0-50	0		
50-70	1		
70-85	2		
85-100	3		
Score for standard 2.6.2.1			
Score for Standard 2.6.2.2			
Score for Standard 2.6.2.3.1			

Annex 2.6 b Medicine and Supplies for Inpatient Ward (1= Medicine Ward 2= Surgery ward 3= Pediatrics Ward)

	(1- Medicine Ward 2- Surgery		Score			
S.No.	Medicine and supplies		1	2	3	
1.	Normal Saline Injection	15				
2.	Dextrose 5% Injection	15				
3.	Ringers' Lactate Injection	15				
4.	Dextrose 5% Normal Saline Injection	15				
5.	Distilled Water	10				
6.	IV Infusion Set	10				
7.	IV set	5				
8.	IV Canula (16,18,20,22,24,26Gz)	5 each				
9.	Gloves (Utility)	1 box				
10.	Mask, Cap, Gowns	As per need				
11.	Disposable syringes 1 ml, 3 ml, 5 ml, 10 ml, 30 ml, 50 ml	As per need				
	Total Score					
	Total Percentage = Total Score/ 11x 100					

Each row gets a score of 1 if the mentioned medicines are available otherwise 0.

Scoring Chart			
Total Percentage	Score		
0-50	0		
50-70	1		
70-85	2		
85-100	3		
Score for Standard 2.6.3.1			
Score for Standard 2.6.3.2			
Score for Standard 2.6.3.3			

Annex 2.6c Medicines and Supplies for ER Trolley for Inpatient Ward 1= Medicine Ward, 2= Surgery Ward, 3= Pediatrics Ward

SN	Name	Required	_	Score		
	- Name	No	1	2	3	
1.	Atropine Injection	10				
2.	Adrenaline Injection	3				
3.	Xylocaine 1% and 2% Injections with Adrenaline	2				
4.	Xylocaine 1% and 2 % Injections without Adrenaline	2				
5.	Xylocaine Gel	2				
6.	Diclofenac Injection	5				
7.	Hyoscine Butylbromide Injection	5				
8.	Diazepam injection	2				
9.	Morphine Injection / Pethidine Injection	2				
10.	Hydrocortisone Injection	4				
11.	Pheramine Injection	4				
12.	Dexamethasone Injection	4				
13.	Ranitidine/Omeperazole Injection	4				
14.	Frusemide Injection	5				
15.	Dopamine injection	2				
16.	Noradrenaline injection	2				
17.	Digoxin injection	2				
18.	Verapamil injection	2				
19.	Amidarone injection	2				
20.	Glyceryltrinitrate injection	1				
21.	Labetolol injection	1				

22.	Sodium bicarbonate injection	2		
23.	Ceftriaxone Injection	4		
24.	Metronidazole Injection	4		
25.	Dextrose 25%/50% ampoule	2		
26.	IV Infusion set (Adult/Pediatric)	2		
27.	IV Canula (16, 18, 20, 22, 24, 26 Gz)	2 each		
28.	Disposable syringes 1 ml, 3 ml, 5 ml, 10 ml, 20 ml, 50 ml	5 each		
29.	Disposable Gloves (Size 6, 6.5, 7, 7.5)	3 each		
30.	Distilled Water	3		
31.	Sodium chloride-15%w/v and Glycerin-15% w/v (for enema)	5		
Total Score				
Total Percentage =Total Score/31 X100				

Each row gets a score of ${\bf 1}$ if all the required number is available otherwise ${\bf 0}$.

Scoring chart			
Total percentage	Score		
0-50	0		
50-70	1		
70-85	2		
85-100	3		
Score for Standard 2.3.8.2.1			
Score for Standard 2.3.8.2.2			
Score for Standard 2.3.8.2.3			

Area	Code			
Maternity Services	2.7	Verification		
Delivery Services	2.7.1			
Components		Standards	Obtained Score	Maximum Score
	2.7.1.1.1	Separate pre-labor room/ labor room with privacy is available.		1
	2.7.1.1.2	Delivery service is available round the clock		1
2.7.1.1 Availability of delivery service	2.7.1.1.3	At least one delivery bed is assigned for every 15 maternity beds		1
	2.7.1.1.4	Labor room has adequate space for accommodating team of health workers during emergencies and easy access to OT		1
	2.7.1.2.1 Hos	spital delivery service has adequate and trained	staffing	
2.7.1.2 Trained Human Resource	2.7.1.2.1.1	Nurse: pregnant women ratio 1:2 in pre-labor; 2:1 per delivery table and 1:6 in post-natal ward		1
for Delivery Services	2.7.1.2.1.2	At least one ASBA trained medical officer on duty		1
	2.7.1.2.1.3	At least one office assistant is available per shift		1
	2.7.1.2.2	All staffs- nursing, medical practitioner designated for delivery services are trained skilled birth attendants		1
2.7.1.3 Duty rosters	2.7.1.3	Duty roster to cover 24 hours shift is developed and placed in visible place		1
2.7.1.4 Appropriate use of partograph for decision making	2.7.1.4	Partograph available and being used rationally		1
2.7.1.5 KMC done for low birth weight babies	2.7.1.5	At least 2 KMC chairs available for providing KMC to premature and preterm babies		1
2.7.1.6 Birth certificate prepared and released	2.7.1.6	A formally signed standard birth certificate is issued.		1
	2.7.1.7.1	Pre-labor/ during labor patient and patients' family are adequately given counseling on labor, possible complications and written consent taken		1
2.7.1.7 Patient counseling	2.7.1.7.2	Health education on PNC, danger signs of mother and child, Immunization, nutrition, hygiene and family planning is given		1
	2.7.1.7.3	Postpartum family planning and breastfeeding- early, exclusive and extended counseling is done prior to discharge.		1
2.7.1.8 IEC/BCC ⁶ materials	Appropriate IEC/BCC materials (posters, leaflets etc.) on postnatal care, breastfeeding-		1	

 $^{{\}small 6\qquad \ \ \, IEC/BCC=Information \ Education \ and \ Communication/\ Behavior \ Change \ Communication}}$

Standard 2.7.1		Total Percentage = Total Obtained Score/ 39 x100	
Standard 2.7.1		Total Obtained Score	39
	2.7.1.11.10	Placenta pit is used to dispose placenta.	1
	2.7.1.11.9	Separate bowls/ bucket for placenta and plastic	1
	2.7.1.11.8	Dry gauze and cotton are stored separately in clean containers.	1
	2.7.1.11.7	Liquid sodium hypochoride (0.5% Chlorine solution) is available and utilized for decontamination.	1
	2.7.1.11.6	Needle cutter is used	1
	2.7.1.11.5	Hand-washing facility with running water and liquid soap is available	1
2.7.1.11 Infection prevention	2.7.1.11.4	There are at well labelled color-coded bins for waste segregation and disposal as per HCWM guideline 2014 (MoHP)	1
	2.7.1.11.3	Separate slipper designated for labor room and hand sanitizer placed in visible place for use	1
	2.7.1.11.2	Washable labor room	1
	2.7.1.11.1	Personal protective equipment are available and used whenever required.	1
for patients	2.7.1.10.3	There should be maternity waiting homes ⁸ where there is more than 20 deliveries per day and the waiting home must be taken round by every shift with at least one visit (by nurse)	1
2.7.1.10 Facilities	2.7.1.10.2	Separate toilet for patient is available in pre- labor room and accessible to patient after delivery	1
	2.7.1.10.1	Safe drinking water is available 24 hours.	1
	2.7.1.9.4	Labor room has emergency cart with medicines and supplies available (See Annex 2.7.1c Medicines and Supplies for ER ⁷ Trolley Labor Room At the end of this standard)	3
medicine and supplies for labor room	2.7.1.9.3	Labor room has medicines and supplies available for delivery services (See Annex 2.7.1bmedicines and supplies for Labor Room At the end of this standard)	3
2.7.1.9 Furniture, equipment, instrument,	2.7.1.9.2	The facility has adequate equipment, instrument and general supplies for delivery services (See Annex 2.7.1a Furniture, equipment, instrument and general supplies for labor room At the end of this standard)	3
	2.7.1.9.1	Separate store room for delivery service related logistics	1

⁷ ER= Emergency

⁸ Only for selected remote mountainous area as defined by government

Annex 2.7.1a Furniture, equipment, instrument and general supplies for labor room

S.No.	Items	Required Number	Score
1.	Delivery bed	At least 1 for every 15 beds	
2.	Clean bed linen	Each bed	
3.	Curtains	As per need	
4.	Clean surface (for alternative delivery position)	Available	
5.	Newborn Resuscitation table	1	
6.	Light source	1	
7.	Room Heater	1	
8.	Baby heater	1 per delivery bed	
9.	Refrigerator for labor room	1	
Equipment an	d Instruments		
10.	BP Set and Stethoscope	1	
11.	Body Thermometer (Non- mercury)	1	
12.	Room thermometer	1	
13.	Fetoscope	2	
14.	Fetal stethoscope	1	
15.	Baby weighing scale	1	
16.	Self-inflating bag air mask - neonatal size	1	
17.	Mucus extractor with suction tube/ (Penguin)	2	
18.	Doppler	1	
19.	Vaginal speculum (Sims)	2	
20.	Neonatal resuscitation kit	1	

21.	Adult resuscitation kit	1
22.	Sterile Delivery Instrument Set (Check each set)	4 sets per delivery beds
	Sponge forceps	2
	Artery forceps	2
	S/S bowl (Galli pot)	1
	S/S bowl (receive placenta) (1-2 litre)	1
	Cord cutting Scissors (blunt end)	1
	Cord ties/ cord clamp	2
	Plastic sheet/ rubber sheet	1
22.1	Gauze swabs	4
	Cloth squared	3
	Kidney tray	1
	Peripad/ big dressing pad	2
	Leggings	2
	Perineal sheet	1
	Baby receiving towel	1
	Sterile gown	1
3	Suture set (Check each set)	2 sets

	Needle holder	1	
	Sponge holder	1	
00.4	Suture cutting scissors	1	
23.1	Dissecting forceps (tooth and plain)	2	
	Artery forceps	1	
	Galliport	2	
24.	Episiotomy set (Check each set)	2 sets	
	Episiotomy scissors	1	
	Needle holder	1	
24.1	Suture cutting scissor	1	
	Dissecting forceps(tooth and plain)	2	
	Artery forceps	1	
25.	Vacuum set	2	
26.	Forceps set for delivery	1	
Total Score			
Total percentage= Total Score/26x100			

Each row gets a score of 1 if the mentioned medicines are available otherwise 0.

Scoring Chart			
Total percentage	Score		
0-50	0		
50-70	1		
70-85	2		
85-100	3		
Score for Standard 2.7.1.9.2			

Annex 2.7.1b Medicines and Supplies for Labor Room

S.No.	Medicines and supplies	Required No.	Score	
Medicines				
1.	Oxytocin injection (keep in 2-8°C)	20 amp		
2.	Tranexamic acetate injection	10 amp		
3.	Ergometrine injection	10 amp		
4.	Magnesium sulphate injection	50 amp		
5.	Calcium gluconate injection	10 amp		
6.	Diazepam injection	10		
7.	Labetolol injection	10		
8.	Ampicillin injection	10		
9.	Gentamycin injection	5		
10.	Metronidazole injection	5		
11.	Lignocaine injection	2		
12.	Adrenaline injection	5		
13.	Ringers' lactate injection	10		
14.	Normal saline injection	10		
15.	Dextrose 5% injection	10		
16.	Water for injection	5		
17.	Eye antimicrobial (1% silver nitrate or Tetracycline 1% eye ointment)	2		
18.	Povidone iodine	5		

19.	Tetracycline 1% eye ointment	2
20.	Paracetamol Tablet	20
21.	Nefidipine SL Tablet 5 mg	4 tab
22.	Misoprostol Tablet	5 tabs
Supplies		
23.	Syringes and needles	20
24.	IV set	10
25.	Spirit (70% alcohol)	1 bottle
26.	Steel drum with cotton	1
27.	Urinary catheter(plain and foley's)	5 each
28.	Sutures for tear or episiotomy repair (2.0 chromic catgut)	12 PC
29.	Bleach (chlorine-base compound)	2 packets
30.	Clean (plastic) sheet to place under mother	4
31.	Sanitary pads	1 box
32.	Peri-pads Sterile	As per need
33.	Clean towels for drying and wrapping the baby	5
34.	Cord ties (sterile)	50
35.	Blanket for the baby	5
36.	Baby feeding cup	3
37.	Impregnated bed net	2
38.	Utility Gloves	10 pairs
39.	Sterile Gloves	50 pairs
40.	Long plastic apron	2

41.	Goggles	2
42.	Container for sharps disposal	1
43.	Needle cutter	1
44.	Receptacle for soiled linens	1
45.	Bucket for soiled pads and swabs	2
46.	Bucket for placenta (5 ltr.)	2
47.	Well labelled color coded bins as per HCWM guideline 2014 (MoHP)	1 set
48.	Wall Clock	1
49.	Torch with extra batteries and bulb	1-2
50.	Maternity register	1-2
51.	Birth certificate	as per need
52.	Partograph	as per need
Total Score		
Total percentage= Total Score/52 x 100		

Each row gets a score of 1 if the mentioned medicines are available otherwise 0.

Scoring Chart		
Total percentage	Score	
0-50	0	
50-70	1	
70-85	2	
85-100	3	
Score for Standard 2.7.1.9.3		

Annex 2.7.1c Medicines and Supplies for ER Trolley Labor Room

SN	Name	Required No	Score
1.	Atropine Injection	10 amp	
2.	Adrenaline Injection	3vial	
3.	Xylocaine 1% and 2% Injections with Adrenaline	2vial	
4.	Xylocaine 1% and 2 % Injections without Adrenaline	2vial	
5.	Xylocaine Gel	2 tube	
6.	Diclofenac Injection	5 amp	
7.	Hyoscine Butylbromide Injection	5amp	
8.	Diazepam injection	2 amp	
9.	Morphine Injection / Pethidine Injection	2 amp	
10.	Hydrocortisone Injection	4vial	
11.	Chlorpheniramine meliate Injection	4amp	
12.	Dexamethasone Injection	4vial	
13.	Ranitidine/Omeperazole Injection	4 amp	
14.	Frusemide Injection	5 amp	
15.	Dopamine injection	2 amp	
16.	Noradrenaline injection	2 amp	
17.	Digoxin injection	2 amp	
18.	Verapamil injection	2 amp	
19.	Amidarone injection	2 amp	
20.	Glyceryl trinitrate/nitroglycerine injection	10 tab/ 5amp	
21.	Labetolol injection	5 amp	
22.	Magnesium sulphate injection	30 amp	
23.	Calcium gluconate injection	2 amp	
24.	Sodium bicarbonate injection	2 amp	
25.	Ceftriaxone Injection	4 vials	

26.	Metronidazole Injection	4 bottles	
27.	Dextrose 25%/ 50% Injection	2 ampoules each	
28.	IV Infusion set (Adult/Pediatric)	2	
29.	IV Canula (16, 18, 20, 22, 24, 26 Gz)	2 each	
30.	Disposable syringes 1 ml, 3 ml, 5 ml, 10 ml, 20 ml, 50 ml	5 each	
31.	Disposable Gloves (Size 6, 6.5, 7, 7.5)	3 each	
32.	Water for injection 10 ml	10 amp	
33.	Sodium chloride-15%w/v and Glycerin-15% w/v (for enema)	5	
34.	 PPH management Set (IV canula: 16/18G, IV fluids as per treatment protocol, IV set, Foley's catheter, Urobag) Condom tamponade set- Sponge holder:2, Sim's speculum:1, Foley's catheter:1, Condom:2, IV fluids: NS1, IV set, Thread, Cord Clamp), Inj Oxytocin, Tab Misoprostol, 	At least 1	
35.	Eclampsia management Set (Knee hammer, IV canula: 16/18G, IV fluids, IV set, Foley's catheter, Urobag, ambu bag, Oxygen, Inj MgSO4: 46 ampoules, Inj lignocaine 2%, Inj Calcium gluconate, Distilled water, Disposable syringe 20ml-1, 10ml-8, Cap Nifedipin- 5mg 4 Cap)	At least 1	
Total Score			
Total Percentage =Total Score/35X100			

Each row gets a score of ${\bf 1}$ if all the required number is available otherwise ${\bf 0}$.

Scoring chart		
Total percentage	Score	
0-50	0	
50-70	1	
70-85	2	
85-100	3	
Score Standard 2.7.1.9.4		

Area	Code			
Maternity Services	2.7	Verification		
Maternity Inpatient Service	2.7.2			
Components		Standards	Obtained Score	Maximum Score
	2.7.2.1.1	Separate space for nursing station is available		1
2.7.2.1 Space for	2.7.2.1.2	Separate changing room available for male and female staffs		1
work	2.7.2.1.3	Separate store room is available		1
	2.7.2.1.4	Separate space dedicated for pre-labor, labor and post-labor patients		1
2.7.2.2 Furniture and supplies available and functioning	2.7.2.2	Furniture and supplies to carry out the inpatient services are available and functioning (See annex 2.7.2a Furniture and supplies for maternity inpatient wards At the end of this standard) (including nursing station)		3
2.7.2.3 Medicine and supplies available	2.7.2.3	Medicine and supplies to carry out the inpatient services are available General Ward (See Annex 2.7.2bmedicine and supplies for maternity inpatient wards At the end of this standard) 3		3
2.7.2.4 Nursing and support	2.7.2.4.1	Adequate numbers of nursing staff are available in ward per shift (nurse patient ratio 1:6 in general ward)		1
staff for inpatient service	2.7.2.4.2	At least one trained office assistant per shift in each ward		1
2.7.2.5 Duty rosters	2.7.2.5	Duty roster of doctors, nurses, paramedics and support staffs kept visibly in nursing station		1
2.7.2.6 impo		Telephone facility is available with list of important contact numbers and hospital codes visibly kept		1
	2.7.2.7.1	All staffs in wards are trained for BLS and oriented about emergency code 001 or blue code		1
2.7.2.7 Emergency management of inpatients	2.7.2.7.2	At least one emergency trolley with emergency medicine available in ward (Annex 2.7.2c Medicine and Supplies for ER Trolley for Maternity In patient Ward At the end of this standard)		3
	2.7.2.7.3	At least one defibrillator in immediate accessible area		1

Standard 2.7.2		Total Percentage (Total Obtained Score/ 33 x100)	
Standard 2.7.2		Total Obtained Score	33
	2.7.2.12.6	Chlorine solution is available and utilized for decontamination	1
	2.7.2.12.5	Needle cutter is used	1
	2.7.2.12.4	Hand washing facility with running water and liquid soap is available and being practiced	1
prevention	2.7.2.12.3	There are well labelled color-coded bins for waste segregation and disposal as per HCWM guideline 2014 (MoHP)	1
2.7.2.12 Infection	2.7.2.12.2	Each ward has hand sanitizer in visible place for health workers to use before and after touching patients	1
	2.7.2.12.1	Personal Protective equipment are available and used whenever required	1
2.7.2.11 Recording and reporting Admission and discharge registers are available and are being filled completely (HMIS 8.1 and 8.2)		. , ,	1
2.7.2.10 IEC/BCC Materials 2.7.2.10		Appropriate IEC materials (posters, leaflets etc.) are available in the inpatient ward with focus on infection prevention	1
2.7.2.9 Communication	2.7.2.9	Basic information regarding admitted patients is displayed in a separate board	1
	2.7.2.8.5	Separate space is available for patients' visitors (Kuruwa Ghar).	1
	2.7.2.8.4	Hours/ Time allocated for visitors to meet the inpatients and controlled traffic to prevent cross infection	1
facilities for patient	2.7.2.8.3	Safe drinking water is available 24 hours for inpatients	1
2.7.2.8 Physical	2.7.2.8.2	There are adequate toilets for male and female patients in each ward (1 for 6 female bed)	1
	2.7.2.8.1	Separate area designated for admission of male and female inpatients in general ward	1

Annex 2.7.2a Furniture and Supplies for Maternity Inpatient wards

SN	General Items	Required No.	Score
1.	Working table	1-2	
2.	Chairs	2	
3.	Cup board	2	
4.	Shelves	1	
5.	Bed side table	per bed-1	

	T			
6.	Stools (for visitor)	per bed 1		
7.	Patient Beds (Metal bed / adjustable head/ mechanical ratchet, 3 X 6 ft.)	As per sanctioned bed		
8.	IV stand	As per bed		
9.	Medicine trolley	1		
10.	Dressing trolley	1		
11.	Wall Clock	2		
12.	Oxygen Concentrator	1 per 5 bed		
13.	Suction machine (foot/electric)	1		
14.	Laryngoscope with blade and batteries	1		
15.	ET tubes of different sizes	At least 2 each		
16.	Self-inflating bag air mask – adult, child, neonate size	1 set		
17.	BP set and stethoscope (Non-Mercury)	2 sets		
18.	Thermometer	3-5		
19.	Baby and adult weighing scale	1 each		
20.	Steel drum with sterile cotton	1		
21.	Steel drum with sterile gauze and pad	1		
22.	Scissors	2		
23.	Cheatle Forceps with Jar	2		
24.	Catheter set	2		
25.	Dressing set	2		
26.	Mattress with bedcover, pillow with pillow cover, blanket with cover	1 set per bed		
27.	Torch with extra batteries and bulb	2-3		
28.	Inpatient register as per ICD code	As per need (1)		
29.	Inventory Records	As per need (1)		
30.	Cardex files	As per bed		
31.	Waste bins color coded based on HCWM guideline 2014 (MoHP)	1 set per room		
		Total Score		
	Total percentage= To	otal Score/31 x 100		

Each row gets a score of 1 if the mentioned medicines are available otherwise 0.

Scoring Chart		
Total Percentage	Score	
0-50	0	
50-70	1	
70-85	2	
85-100	3	
Score for Standard 2.7.2.2		

Annex 2.7.2b Medicine and Supplies for Maternity Inpatient Ward

S.No.	Medicine and supplies	Required No.	Score
1.	Normal Saline Injection	15	
2.	Dextrose 5% Injection	15	
3.	Ringers' Lactate Injection	15	
4.	Dextrose 5% Normal Saline Injection	15	
5.	Distilled Water	10	
6.	IV Infusion Set	10	
7.	IV set	5	
8.	IV Canula (16G,18G,20G,22G,24G,26G)	5 each	
9.	Gloves (Utility)	1 box	
10.	Mask, Cap, Gowns	As per need	
11.	Disposable syringes 1 ml, 3 ml, 5 ml, 10 ml, 30 ml, 50 ml	As per need	
Total Score			
	Total Percentage = Total Score/ 11 x 100		

Each row gets a score of ${\bf 1}$ if the mentioned medicines are available otherwise ${\bf 0}$.

Scoring Chart		
Total Percentage	Score	
0-50	0	
50-70	1	
70-85	2	
85-100	3	
Score for Standard 2.7.2.3		

Annex 2.7.2c Medicines and Supplies for ER Trolley Maternity Inpatient Ward

SN	Name	Required No	Score
1.	Atropine Injection	10	
2.	Adrenaline Injection	3	
3.	Xylocaine 1% and 2% Injections with Adrenaline	2	
4.	Xylocaine 1% and 2% Injections without Adrenaline	2	
5.	Xylocaine Gel	2	
6.	Diclofenac Injection	5	
7.	Hyoscine Butylbromide Injection	5	
8.	Diazepam injection	2	
9.	Morphine Injection / Pethidine Injection	2	
10.	Hydrocortisone Injection	4	
11.	Antihistamine Injection	4	
12.	Dexamethasone Injection	4	
13.	Ranitidine/Omeperazole Injection	4	
14.	Frusemide Injection	5	
15.	Dopamine injection	2	
16.	Noradrenaline injection	2	
17.	Digoxin injection	2	
18.	Verapamil injection	2	
19.	Amidarone injection	2	
20.	Glyceryl trinitrate/ nitroglycerine injection	10tab/ 5 amp	
21.	Labetolol injection	1	
22.	Magnesium sulphate injection	30	
23.	Calcium gluconate injection	2	
24.	Sodium bicarbonate injection	2	
25.	Ceftriaxone Injection	4	
26.	Metronidazole Injection	4	
27.	Dextrose 25% / 50% Injection	2 ampoule each	
28.	IV Infusion set (Adult/Pediatric)	2	
29.	IV Canula (16, 18, 20, 22, 24, 26 Gz)	2 each	

30.	Disposable syringes 1 ml, 3 ml, 5 ml, 10 ml, 20 ml, 50 ml	5 each		
31.	Disposable Gloves 6, 6.5, 7, 7.5	3 each		
32.	Distilled Water	3		
33.	Sodium chloride-15%w/v and Glycerin-15% w/v (for enema)	5		
Total Score				
Total Percentage =Total Score/33 X100				

Each row gets a score of 1 if all the required number is available otherwise 0.

Scoring chart			
Total percentage	Score		
0-50	0		
50-70	1		
70-85	2		
85-100	3		
Score for Standard 2.7.2.8.2			

Area	Code			
Surgery / Operation Services	2.8	Verification		
Components		Standards	Obtained Score	Maximum Score
	2.8.1.1.1	Routine minor and intermediate surgeries available on scheduled days		1
2.8.1 Time for surgical services/	2.8.1.1.2	Routine major surgeries available on scheduled days		1
operations	2.8.1.2	Emergency surgeries available round the clock		1
	2.8.1.3	At least two functional operating rooms/ theater		1
	2.8.2.1	For one surgery, at least a team is composed of: MDGP/MS with one trained medical officer, two OT trained nurse (one scrub and one circulating), one Anesthesiologist /MDGP, one anesthesia assistant and one office assistant (for cleaning and helping)		1
2.8.2 Staffing	2.8.2.2	For overall management of operation theatre, there is one OT nurse (with minimum bachelors degree) assigned as OT in-charge		1
	2.8.2.3	At least one nurses in pre-anesthesia area for receiving and transferring of the patient		1
	2.8.2.4	At least one ICU trained nurses for post anesthesia care for receiving patient after OT		1

	2.8.3.1	General Surgeries (See Annex 2.8a List of Minimum Surgeries Available At the end of this standard)		3
2.8.3 Surgical	2.8.3.2	Caesarian section		1
services available	2.8.3.3	Orthopedic Surgeries (See Annex 2.8b List of Minimum Orthopedics Surgeries Available At the end of this standard)		3
	2.8.4.1	Indications and reviews the clinical history and physical examination is documented		1
2.8.4 Patient	2.8.4.2	Pre-anesthesia checkup done for routine surgeries and documented		1
counseling and	2.8.4.3	Informed consent is taken before surgery; patients and caretakers are given appropriate counseling about the surgery		1
2.8.5 WHO safe surgery checklist	2.8.5	The WHO Safe Surgery Checklist is available in OT and used		1
2.8.6 Patient preparation	2.8.6	Preoperative instructions for patient preparation are given and practiced with routine pre-anesthesia check up		1
	2.8.7.1	OT has appropriate physical set up (See Annex 2.8c Physical Set Up for OT At the end of this standard).		3
2.0.7 On archion	2.8.7.2	Each operating room has general equipment, instruments and supplies available (See Annex 2.8d Furniture, Equipment, Instruments and Supplies for OT At the end of this standard)		3
2.8.7 Operation Theatre/Room	2.8.7.3	Each operating room has medicines and supplies available (See Annex 2.8e General Medicine and Supplies for OT At the end of this standard)		3
	2.8.7.4	Surgical sets for minimum list of the surgical services available (See Annex 2.8f Surgical sets for Minimum list of the surgical procedures At the end of this standard)		3
	2.8.8.1	Anesthesia service is provided following the sprocedure	standards opera	ating
2.8.8.1 Availability	2.8.8.1.1	Local anesthesia		1
of anesthesia	2.8.8.1.2	Regional anesthesia		1
service	2.8.8.1.3	Spinal anesthesia		1
	2.8.8.1.4	General anesthesia		1
2.8.8.2 Equipment, instruments and supplies for anesthesia	2.8.8.2	Equipment, instrument and supplies for anesthesia available (See Annex 2.8g Equipment, Instrument and Supplies for Anesthesia At the end of this standard)		3
2.8.8.3 Medicine and supplies for anesthesia	2.8.8.3	Medicine and supplies for anesthesia available (See Annex 2.8h Medicine and Supplies for Anesthesia At the end of this standard)		3

2.8.8.4 Staffing and supervision	2.8.8.4.1	Anesthesia should be provided, led, or overseen by an anesthesiologist or trained MDGP	1
	2.8.9.1	Dedicated space for pre-anesthesia assessment and post-anesthesia recovery with patient bed, IV stand, IV cannula, fixing tapes, infusion sets, burette sets, syringes, three-way stop cocks and at least one cardiac monitor	1
	2.8.9.2	Separate area designated for post- operative care to stabilize the patient after surgery	1
2.8.9 Pre anesthesia and post-operative	2.8.9.3	Staffs are specified for the post-operative care including close monitoring of the vital signs and observation of patient	1
care	2.8.9.4	Patients' pain management is prioritized, measures well documented and analgesic effect followed up	1
	2.8.9.5	Patient undergoing surgical procedure is done pre- anesthetic check-up, continuously monitored during and at least 2 hours post- anesthesia	1
	2.8.9.6	Adequate information shared for patient care and patient followed by at least one nurse for hand over or transfer of patient within or outside the hospital	1
2.8.10.Recording	2.8.10.1	Recording is done for all surgeries procedure including observation, management and complications if any	1
	2.8.10.2	Records of all anesthetic procedures are kept and reported	1
2.8.11 Infection pre	vention protoc	ol is strictly followed by all staffs in operation th	neatre/room
2.8.11.1 Hand hygiene	2.8.11.1	Hand washing and scrubbing facility with running water and soap is available and being practiced with elbow tap	1
2.8.11.2 Appropriate PPE	2.8.11.2	Gowns and sterile drapes for patients and sterile gown for surgery team are available and used whenever required.	1
2.8.11.3 Fumigation	2.8.11.3	Fumigation is done at least once a week in OT on Saturdays and as per need.	1
2.8.11.4 Disinfection of instruments	2.8.11.4	High Level Disinfection (e.g. Cidex) facility is available and being practiced.	1
2.8.11.5 High wash	2.8.11.5	High wash is done once a month in OT	1

2.8.11.6 Appropriate segregation of waste	2.8.11.6	Separate colored waste bins based on HCWM guideline 2014 (MoHP) are available and used	1
2.8.11.7 Disposal of sharps	2.8.11.7	Needle cutter is used.	1
2.8.11.8 Cleaning	2.8.11.8	Chlorine solution is available and utilized for decontamination.	1
Oten devide 0		Total Obtained Score	60
Standard 2.8		Total Percentage= Total Obtained Score/ 60 x 100	

Annex 2.8a General Surgeries Available

S.No.	List of the surgeries available (minimum)	Score		
Minor				
1.	Incision & Drainage under Local Anesthesia			
2.	Excision of cysts, ganglion, lump, lymhnode, lipoma, skin papilloma, corn under LA			
3.	Excision of in growing toe nail under digital block			
4.	Breast Abscess aspiration			
5.	Wound debridement			
6.	Skin suturing < 5cm size			
7.	Foreign Body removal under LA			
8.	Repair split ear			
9.	True cut biopsy			
10.	Chest tube insertion under LA			
11.	Circumcision Under LA			
12.	Eversion of sac for hydrocele (EVS)			
13.	Haemorrhoid banding			
Intermediate				
14.	Herniotomy under IVA			
15.	Mesh Repair / Darn Repair (under LA/SA)			
16.	Amputation			

17.	Split Skin Graft(SSG)	
18.	Large wound dressing / debridement under IVA/SA	
19.	Chest tube insertion under IVA	
20.	Circumcision under IVA	
21.	I & D under IVA eg. Breast abscess, perineal abscess	
22.	Release of tongue tie	
23.	Fistulotomy	
24.	Haemorrhoidectomy	
25.	Vasectomy	
Major		
26.	Exploratory laparotomy	
27.	Appendectomy	
28.	Exploration for obstructed hernia	
29.	Mesh repair incisional hernia	
30.	Minilap	
31.	Vaginal hysterectomy	
32.	Abdominal hysterectomy	
33.	Open cholecystectomy	
	Total score	
	Total Percentage= Total score/33 x 100	

Each row gets a score of 1 if all the required number is available otherwise 0.

Scoring chart			
Total percentage	Score		
0-50	0		
50-70	1		
70-85	2		
85-100	3		
Score for Standard 2.8.3.1			

Annex 2.8b Orthopedic Surgeries Available

S.No.	List of the Orthopedic surgeries available (minimum)	Score
1.	POP + Immobilization without anesthesia	
2.	POP + cast under anesthesia	
3.	Hip Spica cast	
4.	Joint aspiration	
5.	Skin traction	
6.	Gallows traction	
7.	Skeletal Traction	
8.	Reduction of shoulder, elbow, small joints dislocation	
9.	Reduction of hip and knee dislocation	
10.	Trigger finger Release	
11.	DeQuervain's Release	
	Total score	
	Total Percentage= Total score/11 x 100	

Each row gets a score of 1 if all the required number is available otherwise 0.

Scoring chart			
Total percentage	Score		
0-50	0		
50-70	1		
70-85	2		
85-100	3		
Score for Standard 2.8.3.3			

Annex 2.8c Physical Set Up for OT

SN	Physical Set Up	Score
1.	Separate room designated for OT with recovery room	
2.	Space designated for changing room for male and female staffs separately	
3.	Lockers for storage of the belongings of staffs	
4.	Separate shelves for storage of clean and dirty shoes at the entrance of the OT area demarked with red line	
5.	Space designated with sink facilitated with elbow tap for scrubbing	
6.	Designated space for tea room	
7.	Separate bathroom with at least one universal toilet for OT	
8.	Scrub basins with running water	
9.	Utility basins (at least 4)	
	Total Score	
	Total percentage= Total Score/ 9 x 100	

Each row gets a score of ${\bf 1}$ if the mentioned test is available otherwise ${\bf 0}.$

Scoring chart		
Total percentage	Score	
0-50	0	
50-70	1	
70-85	2	
85-100	3	
Score for Standard 2.8.7.1		

Annex 2.8d Furniture, Equipment, Instruments and Supplies for OT

SN	General Equipment and Instruments for OT	Standard Quantity	Score
1.	Wheel chair foldable, adult size	1	
2.	Stretcher	1	
3.	Patient trolley	1	
4.	Cupboards and cabinets for store	1	
5.	Working desk for anesthesia, nursing station, gowning	1 each	
6.	OT Table- universal type/ with wedge to position patient	At least 2	
7.	Examining table	1	
8.	Mayo Stand with tray	2	
9.	Operation theatre lights	1	
10.	Ultra violet light source	1	
11.	Electronic suction machine/ Foot-operated suction machine	1/1	
12.	Refrigerator / cold box	1	
13.	Fumigation machine	1	
14.	Anesthesia machine with cardiac monitor	1	
15.	Defebrillator	1	
16.	Cautery/Diathermy machine	1	
17.	Oxygen concentrator/ Oxygen Cylinder	1	
18.	Baby warmer	1	
19.	Baby weight machine	1	
20.	Anesthesia trolley	2	
21.	Instrument trolley	2	
22.	BP instrument with stethoscope	1	
23.	Cardiac monitor	1 for each OT Table	
24.	Digital Thermometer	1	
25.	Steel Drum for gloves	1	

26.	Steel Drum for Cotton	1
27.	Tourniquet, latex rubber, 75 cm	2
28.	Kidney tray (600cc)	2
29.	Covered instrument trays	4
30.	Mackintosh sheet	1
31.	Lead gown	2 sets
32.	Bowl stand	2
33.	Cheatle forceps in jar	2
34.	Drapes for abdominal site (laparotomy sheet, table cover, hook towel, mayo cover, plastic sheet, tetra)	As per need
35.	Drapes for perineal region (Laparotomy sheet, table cover, hook towel, mayo cover, plastic sheet, tetra, leggings)	As per need
36.	Packing towel double wrapper	As per need
37.	Sterile gloves (6,6.5,7,7.5,8)	5/5/5/5/5
38.	Towels/ eye hole	As per need
39.	Masks and caps	As per need
40.	Torch light and batteries	1 set
41.	Foot steps	2
42.	Wall clock	1
43.	Waste bucket for scrub nurse	1
44.	IV stand	2
45.	Leak proof sharp container	1
46.	Generator back up for OT	1
47.	Color coded waste bins (based on HCWM guideline 2014 (MoHP))	1 set per OT table
48.	OT dress for staffs	At least 5 set
49.	OT slippers	At least 5 pairs
		Total Score
	Total perce	ntage= Total/ 49 x 100

Each row gets a score of 1 if the mentioned test is available otherwise 0.

Scoring Chart		
Total percentage	Score	
0-50	0	
50-70	1	
70-85	2	
85-100	3	
Score for Standard 2.8.7.2		

Annex 2.8e Medicine and Supplies for OT

SN	Emergency Drugs (including neonates) for OT	Standard Quantity for 1 patient	Score
1.	Midazolam Injection	5 vials	
2.	Hydrocortisone Powder for Injection	100ml 2 vial	
3.	Frusemide Injection	2 ampules	
4.	Dopamine Injection	5 vials	
5.	Transemic Acetate Injection	2 ampules	
6.	Hydralizine Injection	5 vials	
7.	Calcium Gluconate Injection	10ml X 2 ampules	
8.	Magnesium sulphate Injection	0.5 gms X 28	
9.	Oxytocin Injection	10 Ampules	
10.	Dextrose (25%) / (50%) Injection	2 ampules	
11.	Naloxone Injection	1 ampule	
12.	Aminophyline Injection	2 ampules	
13.	Chloropheniramine Injection	2 ampules	
14.	Mephentine Injection	1 vial	
15.	IV Fluids- Ringers Lactate / Normal Saline/ Dextrose 5% Normal Saline/ Dextrose 5%	6 bottles each	
16.	IV infusion Set	4	
17.	IV Canula 22G/20G/18G	4 each	
Total Score			
Total Percentage = Total Score/17 X 100			

Each row gets a score of ${\bf 1}$ if all the required number is available otherwise ${\bf 0}$

Scoring Chart		
Total percentage	Score	
0-50	0	
50-70	1	
70-85	2	
85-100	3	
Score for Standard 2.8.7.3		

Annex 2.8f Minimum List of Surgical Sets

S.No.	Items	Required number	Score
1.	Catheter set	At least 5	
2.	Suture set	At least 5	
3.	Dressing set of different size (small, medium, large)	At least 2 each	
4.	Incision and drainage set	At least 5	
5.	Appendectomy set	At least 2	
6.	Caesarian section set	At least 5	
7.	Manual Vacuum Aspiration Set with Canula and Aspirator of different size	At least 2	
8.	Hernia repair set	At least 2	
9.	Laparotomy set	At least 2	
10.	Vasectomy set	At least 2	
11.	Minilap set	At least 2	
12.	Open cholecystectomy set	At least 2	
13.	Orthopedics Basic Surgery Set	At least 2	
14.	Radioluscent OT table with orthopedic attachment including C-arm (for orthopedic surgeries)	1	
15.	K wire set: K-wires, SSW, plier, wire twister, wire cutter, wire bender, T-handle	1 set	
16.	Flash autoclave (for orthopedics)	1	
		Total Score	
	Total Percentage= Total Sc	ore/16x100	

Each row gets a score of 1 if all the required number is available otherwise 0

Scoring Chart		
Total percentage	Score	
0-50	0	
50-70	1	
70-85	2	
85-100	3	
Score for Standard 2.8.7.4		

Annex 2.8g Equipment, Instruments and Supplies for Anesthesia

S.No.	List of equipment, instruments and supplies for anesthesia	Required Number	Score
1.	Supply of oxygen (e.g., oxygen concentrator, cylinders or pipeline) with regulator and flow meter	At least 2 oxygen concentrator	
2.	Oropharyngeal airways (Size 000, 00, 0, 1, 2, 3, 4)	At least 2 each	
3.	Anesthesia face masks (Size 0, 1, 2, 3, 4)	At least 2 each	
4.	Laryngoscope, Mc Coy's curved blade and Miller's straight blade (small, medium and large sizes for both adult and pediatric patients)	At least two	
5.	Endotracheal tubes, cuffed, uncuffed, different sizes (Sizes 2.5 - 8.0 ID)	At least two of each size	
6.	Intubation aids (Magillsforcep of small and large size, bougie, stylets of small and large size)	As per need	
7.	Suction device and suction catheters of different sizes (Size 8 -16 Fr)	As per need	
8.	Adult and pediatric self inflating bags (Size 2L, 1L, 0.5L)	As per need	
9.	Bain's breathing circuit	At least 2	
10.	Pediatric breathing circuit: Ayre's T-piece	At least 2	
11.	Equipment for intravenous infusions and injection of medications for adult and pediatric patients (IV stand, IV canula, fixing tapes, infusion sets, blood transfusion sets, burette sets, syringes, three-way stop cocks)	As per need	
12.	Equipment for spinal anesthesia or regional blocks (e.g., a set of spinal needle 25/26 G, small bowl, 5-10ml syringe, sponge holding forceps, kidney tray, large eye towel, cotton pieces, gauze pieces)	As per need	
13.	Examination (non-sterile) gloves	As per need	

14.	Sterile gloves	As per need	
15.	Pulse oximeter	At least 2	
16.	Access to a defibrillator	At least 1	
17.	Stethoscope	At least 2	
18.	Sphygmomanometer with appropriate sized cuffs for adult and pediatric patients	As per need	
19.	Non-invasive blood pressure monitor with appropriate sized cuffs for adult and pediatric patients	As per need	
20.	Anesthesia machine with inspired oxygen concentration monitor, anti-hypoxia device to prevent delivery of a hypoxic gas mixture, system to prevent misconnection of gas sources (e.g., tank yokes, hose connectors), automated ventilator with disconnect alarm.	At least 1	
21.	Electrocardiogram - three leads	As per need	
22.	Temperature monitor (intermittent)	As per need	
		Total Score	
	Total percentage = Total score/ 22 x 100		

Each row gets a score of 1 if the mentioned test is available otherwise 0.

Scoring chart	
Total percentage	Score
0-50	0
50-70	1
70-85	2
85-100	3
Score for Standard 2.8.10.2	

Annex 2.8h Medicines for Anesthesia

S.No.	List of Medicines	Required Number	Score
Preope	erative medications		
1.	Ranitidine Injection	5	
2.	Metoclopramide Injection	5	
3.	Aluminium hydroxide or magnesium trisilicate suspension	5	
4.	Atropine Injection	10	
5.	Diazepam Tablet	5	
Intraoperative medications			

6.	Ketamine Injection	3
7.	Midazolam Injection	3
8.	Opioid analgesics injections (Morphine, Pethidine, Fentanyl)	2 each
9.	Lignocaine 2% Injection for IV infusion	2
10.	Lignocaine Inj 1%, 2% with or without Adrenaline 1:200000	2
11.	Thiopental Powder 500mg	As per need
12.	Propofol Injection	As per need
13.	Appropriate inhalational anesthetic (Halothane, Isoflurane, Sevoflurane)	As per need
14.	Succinylcholine Injection	As per need
15.	Appropriate non-depolarizing muscle relaxant (pancuronium, vecuronium, rocuronium, atracurium)	As per need
16.	Neostigmine Injection	As per need
17.	Atropine Injection / Glycopyrolate Injection	10/10
18.	Bupivacaine Heavy 0.5%	2
Intrav	enous fluids	
19.	Water for injection	As per need
20.	Normal saline / Ringer's lactate	As per need
21.	5% Dextrose / Dextrose normal saline	As per need
22.	1/5Dextrose 1/3Normal saline	As per need
23.	Mannitol 20% Injection	As per need
24.	Haemaccel Injection / Gelafusine Injection / Voluven Injection	As per need
Resus	scitative medications	
25.	Dextrose 25%/ 50% Injection	5 each
26.	Mephenteramine or Ephedrine Injection	5
27.	Dopamine injection	5
28.	Noradrenaline injection	5
29.	Amiodarone injection	5
30.	Hydrocortisone injection	5
31.	Dexomethasone injection	5
32.	Chlorpheniramine injection	5
33.	Calcium gluconate injection	5
34.	Beta-blockers (Metoprolol, Labetolol, Esmolol) Injection	As per need
35.	Naloxone Injection	5

Post-o	perative medications	
36.	Morphine Injection	As per need
37.	Pethidine Injection	As per need
38.	Tramadol Injection	As per need
39.	Pentazocine Injection	As per need
40.	Paracetamol Injection 1gm, Suppository 125mg	As per need
41.	Diclofenac Injection	As per need
42.	Ketorolac Injection	As per need
43.	Promethazine Injection	As per need
44.	Ondansetron Injection	As per need
45.	Gabapentin Injection	As per need
Other	medications	
47.	Magnesium Injection	As per need
48.	Salbutamol Injection (for inhalation)	As per need
49.	Ipratropium bromide Injection (for inhalation)	As per need
50.	Furosemide Injection	As per need
51.	Glyceryl trinitrate/nitroglycerine Injection	As per need
52.	Sodium nitroprusside Injection	As per need
53.	Heparin Injection	As per need
54.	Aminophylline Injection	As per need
		Total Score
	Total percentage = Total	score/ 53 x 100

Each row gets a score of 1 if the mentioned test is available otherwise 0.

Scoring chart	
Total percentage	Score
0-50	0
50-70	1
70-85	2
85-100	3
Score for Standard 2.8.10.3	

Area	Code			
Diagnostics and laboratory	2.9	Verification		
Laboratory and blood bank	2.9.1.1			
Components		Standards	Obtained Score	Maximum Score
	2.9.1.1.1.1	Laboratory is open from 10 AM to 3 PM and emergency laboratory services available round the clock		1
2.9.1.1.1Time for patients	2.9.1.1.1.2	Basic investigations are available (See Annex 2.9.1.a List of investigations for Laboratory At the end of this standard)		3
	2.9.1.1.1.3	Histopathology service in coordination with other health facilities		1
2.9.1.1.2 Staffing	2.9.1.1.2	At least 2 medical technologist, 3 lab staffs (1 Lab Technician, 1 Lab Assistant and 1 Helper) in each shift		1
2.9.1.1.3 Instruments and equipment	2.9.1.1.3	Instruments and equipment to carry out all parameters of tests are available and functioning (See Annex 2.9.1.1b Equipment and Instrument for Lab At the end of this standard)		3
2.9.1.1.4 Physical facilities	2.9.1.1.4.1	Separate space with working desk and chair designated for specific laboratory procedures like- hematology, biochemistry, microbiology, serology		1
	2.9.1.1.4.2	Light and ventilation are adequately maintained.		1
	2.9.1.1.4.3	Designated area well labelled for reception of sample and dispatch of reports		1
2.9.1.1.5 Duty rosters	2.9.1.1.5	Duty rosters of lab are developed regularly and available in appropriate location.		1
2.9.1.1.6 Facilities for	2.9.1.1.6.1	Waiting space with sitting arrangement is available for at least 15 persons in waiting lobby.		1
patients	2.9.1.1.6.2	At least one each male, female and universal toilet for patients using laboratory services		1
	2.9.1.1.6.3	Safe drinking water is available in the waiting lobby throughout the day.		1
	2.9.1.1.7.1	Sample is adequately recorded with requisition form with detail information of patients		1
2.9.1.1.7 Recording and reporting	2.9.1.1.7.2	Standard reporting sheets are being used and all reports are recorded in a standard register (HMIS 9.4).		1
	2.9.1.1.7.3	Report have adequate information of patient and checked by designated person before release		1

2.9.1.1.8	2.9.1.1.8.1	At least three months buffer stock of laboratory supplies is available.	1
Supplies storage and stock	2.9.1.1.8.2	Reagents are stored at appropriate temperature in store and lab	1
2.9.1.1.9 Blood storage and	2.9.1.1.9.1	Blood storage is done based on Nepal Blood Bank and Transfusion Service Guideline	1
supply (If hospital has its own blood bank Goto Standards 2.9.2)	2.9.1.1.9.2	Blood storage has required instrument and equipment (See Annex 2.9.1c At the end of this standard)	3
	2.9.1.1.10.1	Biohazard signs and symbols are used at appropriate places visibly	1
	2.9.1.1.10.2	All staffs know how to respond in case of spillage and other incidents	1
	2.9.1.1.10.3	Masks and gloves are available and used	1
2.9.1.1.10 Infection prevention	2.9.1.1.10.4	There are colored bins for waste segregation based on HCWM guideline 2014 (MoHP) and infectious waste is sterilized using autoclave before disposal	1
	2.9.1.1.10.5	Hand-washing facility with running water and soap is available for practitioners	1
	2.9.1.1.10.6	Needle cutter is used	1
	2.9.1.1.10.7	Chlorine solution and bleach is available and utilized for decontamination	1
Standard 2.9.1.1		Total Score	 32
Stallualu 2.3.1.1		Total Percentage (Total Score/ 31 x100)	

Annex 2.9.1.1a List of Investigations for Laboratory

S.N	Test	Routine
Hemato	ology	
1.	Hb	
2.	Total Leucocyte count	
3.	Differential leucocyte count	
4.	ESR	
5.	Blood grouping for non-transfusion	
6.	Blood grouping for transfusion	
7.	Bleeding time	
8.	PT	
9.	APTT	
10.	Platelet count	

11.	MCV	
12.	MCH	
13.	MCHC	
14.	Hematocrit (PCV)	
15.	Malaria RDT or microscopy	
16.	Absolute count	
17.	Reticulocyte	
18.	Peripheral smear examination	
Chemis	stry and Endocrinology	
19.	Blood Sugar	
20.	Urea	
21.	Creatinine	
22.	Billirubin total	
23.	Billirubin direct	
24.	Serum Uric acid	
25.	Total Protein	
26.	Serum albumin	
27.	SGOT	
28.	SGPT	
29.	Alkaline phosphatase	
30.	Triglyceride	
31.	Total Cholesterol	
32.	HDL	
33.	LDL	
34.	Serum sodium	
35.	Serum potassium	
36.	HbA1C	
37.	Urine micro-albumin	
38.	Urine albumin creatinine ratio	
39.	Cardiac Biomarkers (Troponin T/I, CK, CPK MB)	
40.	Thyroid function test	
Microb	ology	
41.	Sputum AFB	

44. Ar 45. Gr Serology 46. Rl 47. W 48. As 49. Rr 50. Cr 51. rk 52. M 53. Tr 54. Hi 55. Hi 56. Hi	outine bacteriology culture (blood, urine, pus, ody fluid, swab) Intibiotic susceptibility Iram stain PR Idal SO A factor RP (39 (kit)
45. G Serology 46. RI 47. W 48. AS 49. RA 50. CI 51. rK 52. M 53. TF 54. HI 55. HG 56. HI	ram stain PR /idal SO A factor RP
Serology 46. RI 47. W 48. AS 49. RA 50. CI 51. rK 52. M 53. TF 54. HI 55. HG 56. HI	PR /idal SO A factor RP
46. RI 47. W 48. AS 49. R/ 50. CI 51. rK 52. M 53. TF 54. HI 55. HG 56. HI	/idal SO A factor RP
47. W 48. AS 49. R 50. CI 51. rK 52. M 53. TF 54. HI 55. HG 56. HI	/idal SO A factor RP
48. AS 49. R 50. CI 51. rK 52. M 53. TF 54. HI 55. H6 56. HI	SO A factor RP
49. R. 50. Cl 51. rK 52. M 53. TF 54. HI 55. H6 56. HI	A factor RP
50. Cl 51. rK 52. M 53. TF 54. HI 55. H6 56. HI	RP
51. rK 52. M 53. TF 54. HI 55. H6 56. HI	
52. M53. TF54. HI55. Ho56. HI	(39 (kit)
53. TF 54. HI 55. H0 56. HI	
54. HI 55. He 56. HI	ontoux test
55. He 56. HI	PHA (rapid)
56. HI	bsAg (rapid)
	CV(rapid)
Misselless	IV(rapid)
Miscellane	eous
57. Ui	rine routine and microscopy
58. Uı	rine Pregnancy Test
59. St	tool routine and microscopy
60. St	tool for occult blood
61. St	tool for reducing substance
62. Uı	rine ketone bodies
n s	SF and body fluid examination (sugar, protein, tal and differential count)
64. Se	emen analysis (total count and motility)
65. Pa	ap smear examination
66. FI	uid cytology
67. Fi	ne Needle Aspiration Cytology (FNAC)
	Total Score

Scoring chart			
Total percentage	Score		
0-50	0		
50-70	1		
70-85	2		
85-100	3		
Score for Standard 2.9.1.1.1.2			

Annex 2.9.1.1b Equipment and Instrument for Laboratory

S.N.	Name of Instruments	Required Quantity	Score		
1.	Microscope	3			
2.	Fully-automated biochemistry analyser	1			
3.	Fully automated hematology analyser	1			
4.	ELISA/CLIA/ECL	1 for ELISA 2 for others			
5.	Incubator	1			
6.	Biosafety cabinet (for microbiology)	1			
7.	Chemical Balance	1			
8.	Electrolyte Analyzer	1			
9.	Hot air Oven	1			
10.	Refrigerator	1-2			
11.	Centrifuge	1-2			
12.	Counting Chamber	1-2			
13.	DLC counter	1-2			
14.	Pipettes, Glassware/kits	As per need			
15.	Computer with printer	1			
16.	Water Bath	1			
17.	Disposable test tubes	As per need			
18.	Different Closed Vacuum set (for sample)- hematology, biochemistry	As per need			
19.	Autoclave for waste disposal (250 liter, pre-vacuum with horizontal outlet)	1			
20.	Geimsa and PAP stain	As per need			
		Total Score			
	Total percentage = Total Score/ 20 x 100				

Scoring chart			
Total percentage	Score		
0-50	0		
50-70	1		
70-85	2		
85-100	3		
Score for Standard 2.9.1.1.3			

Annex 2.9.1.2c Equipment and Instrument for Blood Bank

S.N.	Name of Instruments	Required Quantity	Score	
1.	Blood bank refrigerator 2 to 4° C	2		
2.	Ordinary centrifuge	3		
3.	Deep freezer (-20°C to -30°C)	1		
4.	Generator 60 KVA	as per need		
	Total score			
Total percentage= Total Score/ 13 x 100				

Scoring chart			
Total Percentage	Score		
0-50	0		
50-70	1		
70-85	2		
85-100	3		
Score 2.9.1.1.9.2			

Area	Code			
Diagnostics and laboratory	2.9	Verification (*Applicable only if hospital has its own blood bank)		bank)
Blood Bank*	2.9.1.2			
Components		Standards	Obtained Score	Maximum Score
2.9.1.2.1 Time for patients	2.9.1.2.1	Blood bank is open / facility is available round the clock		1
2 . 9 . 1 . 2 . 2 Staffing	2.9.1.2.2	Adequate numbers of trained healthcare workers are available in blood bank (at least 2 blood bank staffs to cover shifts including ER)		1
	2.9.1.2.3.1	Adequate rooms and space for the staffs and patients are available (area of more than 10 meter squares)		1
2.9.1.2.3 Physical	2.9.1.2.3.2	Light and ventilation are adequately maintained.		1
facilities	2.9.1.2.3.3	The required furniture and supplies are available (See Annex 2.9.1.2a Blood Bank Furniture and Supplies At the end of this standard)		3
	2.9.1.2.3.4	Thermometers are attached to all equipment requiring temperature control and temperatures are recorded daily.		1
2.9.1.2.4 Instruments and equipment	2.9.1.2.4	Instruments and equipment are calibrated, available and functioning with record of smear kept (See Annex 2.9.1.2b Equipment and Instrument for Blood Bank At the end of this standard)		3
2.9.1.2.5 Duty rosters	2.9.1.2.5	Duty rosters of lab are developed regularly and available in appropriate location.		1
2.9.1.2.6 Facilities for	2.9.1.2.6.1	Waiting space with sitting arrangement is available for at least 15 persons in waiting lobby.		1
patients	2.9.1.2.6.2	Safe drinking water is available in the waiting lobby throughout the day.		1
	2.9.1.2.7.1	Sample is recorded with requisition form with detail information of patients		1
2.9.1.2.7 Recording and reporting	2.9.1.2.7.2	Standard reporting sheets are being used and all reports are recorded in a standard register or NBBTS software and computerized bill available to patients		1
	2.9.1.2.7.3	Report has essential information of patient and checked by designated person before release		1
	2.9.1.2.7.3	BTSC submits regular reports to NPHL/NBBTS of provided proficiency panels related to TTIs		1
2.9.1.2.8	2.9.1.2.8.1	At least three months buffer stock of laboratory supplies is available.		1
Supplies storage and stock	2.9.1.2.8.2	Blood bags, transfusion sets, blood and blood components, reagents are stored at appropriate temperature in store and lab		1

Standard 2.9.1.2		Total Percentage (Total Score/ 27x100)	
		Total Score	27
	2.9.1.2.9.7	Chlorine solution and bleach is available and utilized for decontamination	1
	2.9.1.2.9.6	Needle cutter is used	1
	2.9.1.2.9.5	Hand-washing facility with running water and soap is available for practitioners	1
Infection prevention	2.9.1.2.9.4	Bio-waste disposal is done based on HCWM guideline 2014 (MoHP)	1
2.9.1.2.9	2.9.1.2.9.3	Masks and gloves are available and used	1
	2.9.1.2.9.2	All staffs know how to respond in case of spillage and other incidents	1
	2.9.1.2.9.1	Biohazard signs and symbols are used at appropriate places	1

Annex 2.9.1.2a Blood Bank Furniture and Supplies

S.N.	Furniture and supplies	Required Quantity	Score	
1.	Working desk with two chairs	1 set		
2.	Patient chair for blood collection	1		
3.	Blood bag and transfusion set	As per need		
4.	IV Canula 16 G	As per need		
5.	BP cuff	1		
6.	Stethoscope	1		
7.	Weighing machine	As per need		
8.	Band aid, cotton and spirit	As per need		
9.	Needle cutter	as per need		
10.	Reagents Kits for ABO/Rh serology/ cross-matching requirement	as per need		
11.	Glass ware for blood grouping (ABO/Rh)	as per need		
Total score				
Total p	Total percentage= Total Score/ 11 x 100			

Scoring chart		
Total Percentage	Score	
0-50	0	
50-70	1	
70-85	2	
85-100	3	
Score for Standard 2.9.1.2.3.1		

Annex 2.9.1.2b Equipment and Instrument for Blood Bank

S.N.	Name of Instruments	Required Quantity	Score	
1.	Blood bank refrigerator 2 to 4° C	2		
2.	Ordinary centrifuge	3		
3.	Deep freezer (-20°C to -30°C)	1		
4.	Deep freezer (-80°C)	1		
5.	Platelet Shaker	1		
6.	Autoclave	1		
7.	Computer with printer	1		
8.	Gamma radiation chamber	1 (optional*)		
9.	Microscope	1		
10.	Auto pipettes (20, 50, 100 μl)	2 each		
11.	Incubator	2		
12.	Water Bath	3		
13.	Hot Air Oven	2		
14.	Generator 60 KVA	as per need		
Total so	Total score			
Total percentage= Total Score/ 18x 100				

Scoring chart				
Total Percentage Score				
0-50	0			
50-70	1			
70-85	2			
85-100	3			
Score 2.9.1.2.4				

Area Code				
Diagnostics and laboratory	2.9	Verification		
X-ray	2.9.2			
Components		Standards	Obtained Score	Maximum Score
2.9.2.1 Time	2.9.2.1.1	X-ray service is open from 10 AM to 3 PM		1
for patients	2.9.2.1.2	Emergency x-ray service is available round the clock		1
2.9.2.2 Staffing	2.9.2.2	Adequate numbers of trained healthcare workers are available in x-ray (at least 2 staffs to cover shifts including ER) with on call radiologist		1
2.9.2.3 Patient counseling	2.9.2.3	Counseling is provided to patients about radiation hazard, site and position for x-ray		1
2.9.2.4 Information education and communication materials for patients	2.9.2.4	Radiation sign, appropriate Radiation awareness posters, leaflets are available in the department and OPD waiting area.		1
2.9.2.5 Instruments	2.9.2.5.1	General X ray unit (with minimum 125KV and 300ma X-ray machine) with tilting table and vertical bucky		1
and equipment	2.9.2.5.2	Complete CR system with CR cassette at least 5 of 14 x 17 inch and 3 of 10x12inch.		1
2.9.2.6	2.9.2.6.1	X ray room of at least 4x4sqm with wall of at least 23cm of brick or 6cm RCC or 2mm lead equivalent.		1
Physical facilities	2.9.2.6.2	Light and ventilation are adequately maintained.		1
	2.9.2.6.3	The required furniture and supplies including radiation protective measures for patients, visitors and staffs are available including magnetic gown		1
2.9.2.7 Duty rosters	2.9.2.7	Duty rosters of X-ray are developed regularly and available in appropriate location.		1
2.9.2.8 Facilities for patients	2.9.2.8	Waiting space with sitting arrangement is available for at least 5 persons in waiting lobby.		1
2.9.2.9 Recording and reporting	2.9.2.9.1	X-ray is adequately recorded as per requisition form with detail information of patients, date of x-ray and site and view		1
	2.9.2.9.2	Report have adequate information of patient and checked by designated person before release		1
2.9.2.10 Information to patients	2.9.2.10	Biohazard signs and symbols are used at appropriate places		1

	2.9.2.11.1	Radiological waste is disposed based on HCWM guideline 2014 (MoHP)	1
2.9.2.11 Infection	2.9.2.11.2	Hand-washing facility with running water and soap is available for practitioners	1
prevention	2.9.2.11.3	Needle cutter is used	1
	2.9.2.11.4	Chlorine solution and bleach is available and utilized for decontamination	1
Standard 2.9.2		Total Score	19
		Total Percentage (Total Score/ 19 x100)	

Area	Code	Code		
Diagnostics and laboratory	2.9	Verification		
Ultrasonography (USG)	2.9.3			
Components		Standards	Obtained Score	Maximum Score
2.9.3.1 Time for patients	2.9.3.1	USG is open from 10 AM to 3 PM for obstetrics, abdominal, pelvic and superficial structure like testis, thyroid		1
2.9.3.2 Staffing	2.9.3.2	USG trained medical practitioner and mid- level health worker in each USG room		1
2.9.3.3 Patient counseling	2.9.3.3	Counseling is provided to patients about site and indication of USG		1
2.9.3.4 Maintaining patients' privacy	2.9.3.4	Appropriate techniques have been used to ensure the patient privacy (separate rooms, curtains hung, maintaining queuing of patients)		1
2.9.3.5 2Instruments and equipment	2.9.3.5	USG machine (advanced) with different probes, computer and printer with USG papers, gel and wipes is available and functional		1
2.9.3.6 Physical facilities	2.9.3.6.1	Adequate space for practitioner and patient for USG with working table and examination bed one per each USG machine		1
	2.9.3.6.2	Proper light and ventilation maintained.		1
2.9.3.7 Facilities for patients	2.9.3.7	Waiting space with sitting arrangement is available for at least 15 persons in waiting lobby.		1
	2.9.3.8.1	USG is adequately recorded as per requisition form with detail information of patients, date of USG		1
2.9.3.8 Recording and reporting	2.9.3.8.2	Report have adequate information of patient, information of area of examination and radiological opinion, further referral and checked by designated person before release		1

2.9.3.9 Infection	2.9.3.9.1	Hand-washing facility with running water and soap is available for practitioners	1
prevention	2.9.3.9.2	Chlorine solution and bleach is available and utilized for decontamination	1
Otan daniel O O O		Total Score	12
Standard 2.9.3		Total Percentage (Total Score/ 12 x100)	

Area Code				
Diagnostics and laboratory	2.9	Verification		
Electrocardiogram (ECG)	2.9.4			
Components		Standards	Obtained Score	Maximum Score
2.9.4.1 Service available	2.9.4.1	ECG service is available for patients in OPD, Emergency and Indoor		1
2.9.4.2 Space	2.9.4.2	Separate space is dedicated for ECG Service		1
2.9.4.3 Patient counseling	2.9.4.3	Counseling is provided to patients about procedure and indication of ECG		1
2.9.4.4 Maintaining patient privacy	2.9.4.4	Appropriate techniques have been used to ensure the patient privacy (separate rooms, curtains hung, maintaining queuing of patients)		1
2.9.4.5 Instruments, equipment and supplies	2.9.4.5	Functional ECG machine (12 lead with power back up), paper, gel, wipes and hand sanitizer are available in ECG trolley		1
	2.9.4.6.1	ECG is adequately recorded as per requisition form with detail information of patients, date of ECG		1
2.9.4.6 Recording and reporting	2.9.4.6.2	Reporting folder of ECG should have adequate information of patient, including analysis of 12 lead ECG with final impression of ECG diagnosis done by designated person before release		1
2.9.4.7 Infection	2.9.4.7.1	Hand-washing facility with running water and liquid soap is available for practitioners		1
prevention	2.9.4.7.2	Chlorine solution and bleach is available and utilized for decontamination		1
Standard 2.9.4		Total Score		9
		Total Percentage (Total Score/ 9 x100)		

Area	Code			
Dental Service	2.10.1	Verification		
Standards		Standards	Obtained Score	Maximum Score
	2.10.1.1	Dental service is available from 10 AM to 3 PM		1
2.10.1. Time for patients	2.10.1.2	Tickets for routine dental service are available till 2 pm		1
Tor patients	2.10.1.3	EHS services from 3PM onwards and tickets available from 2PM onwards		1
2.10.2 Adequate Staffing	2.10.2	Dental Hygienist/Dentist:OPD Patients- 1:20 per day for quality of care		1
2.10.3 Maintaining patient privacy	2.10.3	Patient privacy maintained with separate rooms, curtains hung, maintaining queuing of patients		1
2.10.4 Patient counseling	2.10.4.1	Counseling is provided to patients about the type of treatment being given and its consequences		1
	2.10.4.2	Appropriate IEC materials (posters, leaflets etc.) as an IEC corner available in the OPD waiting area		1
2.10.5 Physical	2.10.5.1	At least 1rooms with adequate space for the practitioners and patients is dedicated for Dental Service		1
facilities	2.10.5.2	Light and ventilation are adequately maintained		1
	2.10.5.3	Required furniture, supplies and space are available (See Annex 2.10a Furniture and Supplies for Dental Services At the end of this standard)		3
2.10.6 Equipment, out Dental S Equipment and supplies 2.10.6.1 Equipment and At the end of		Equipment, instrument and supplies to carry out Dental Services (See Annex 2.10b Basic Equipment and Instrument for Dental Services At the end of this standard)are available and functioning		3
2.10.7 Duty rosters	2.10.7	Duty rosters developed regularly and available in appropriate location.		1
2.10.8 OPE Recording and 2.10.8 ICD		OPD register available in every OPD and ICD 10 classification for diagnosis recorded (electronic health recording system)		1
	2.10.9.1	Masks and gloves are available and used		1
2.10.9 Infection prevention	2.10.9.2	There are well labelled colored bins for waste segregation and disposal as per HCWM guideline 2014 (MoHP)		1
	2.10.9.3	Hand-washing facility with running water and soap is available for practitioners		1
	2.10.9.4	Needle cutter is used		1
	2.10.9.5	Chlorine solution is available and utilized for decontamination		1
Otamal 0.40		Total Score		22
Standard 2.10		Total Percentage (Total Score/ 22 x100)		

Annex 2.10a Furniture and Supplies for Dental Services

SN	General Items	Required No.	Score	
1	Working desk	1 for each practitioner		
2	Working Chairs	1 for each practitioner		
3	Patient chairs	2 for each working desk		
4	Examination table	1 in each OPD room		
	Foot Steps	1 in each OPD room		
5	Curtain separator for examination beds	In each examination bed		
6	Shelves for papers	As per need		
7	Weighing scale	Adult and Child		
	Total Percenta	age = Total Score/7 X 100		

Each row gets a score of 1 in each row if is available otherwise 0

Scoring chart			
Total percentage	Score		
0-50	0		
50-70	1		
70-85	2		
85-100	3		
Score for Standard 2.10.1.5.3			

Annex 2.10b Basic Equipment and Instrument for Dental Services

S.No.	Instruments and Equipment for Dental OPD	Required numbers	Score
Diagno	stic		
1.	Mouth mirror	10	
2.	Explorer	10	
3.	St. Probe	5	
4.	Tweezers	10	
5.	Periodontal probe	2	
6.	Kidney tray small and large	5	
7.	Plastic tray	10	
Extraction forceps			

8.	Upper premolar	1	
9.	Upper molar (right)	2	
10.	Upper molar (left)	1	
11.	Upper third molar	1	
12.	Lower cowhorn forceps	3	
13.	Lower third molar	1	
14.	Lower root forceps	1	
Elevator	'S		
15.	Compland elevators (small and large)	10	
16.	Cryers	1 set	
17.	Pointed elevator	2	
18.	Apexoelevator	2	
Surgica	I		
19.	Bp handle	2	
20.	Needle holder	3	
21.	Artery forceps	2	
22.	Toothed forceps	2	
23.	Scissors (suture cutting)	1	
24.	21 no wire	2 packets	
25.	Wire cutter	1	
Restora	tive		
26.	Airotor handpiece	2	
27.	Burs		
28.	Round burs (smalland large)	5	
29.	Straight bur	2	
30.	Inverted cone bur	2	
31.	Composite finishing bur	1	
32.	Cement spatula	1	
33.	Plastic spatula	1	

34.	Glass slab	1			
35.	Mixing paper pad	1			
36.	Cement carrier	5			
37.	Condenser (round)	5			
38.	Ball burnisher	2			
39.	Spoon excavators	5			
40.	Toffle wire matrix retainer	1			
41.	Matrix band (steel)	2 packets			
42.	Matrix band (plastic)	1 packets			
43.	Wedge	1 packets			
44.	Dycal tip	2			
Dental r	naterials				
45.	Gic (restorative)	1 set			
46.	Miracle mix	1 set			
47.	Composite filling set				
48.	Etchant	1			
49.	Bonding agent	1			
50.	Composite = shades a ₁ a ₂ a ₃ b ₁ b ₂	1 each			
51.	Bonding agent applicator	1 packet			
52.	Dycal	1 set			
53.	Cavit(temporary restorative)	1			
54.	Zinc phosphate (restorative)	1 set			
55.	Vaseline	1			
Scaling					
56.	Suction tips	2 packets			
57.	Curette (universal curette)	3			
Pedo fo	orceps				
58.	Upper anterior	2			
59.	Upper root	1			

60.	Upper molar	2
61.	Lower anterior	2
62.	Lower molar	2
Addition	nal instruments/supplies	
63.	Local anesthesia (2% lidocane with adrenaline)	1 box
64.	Syringe 1ml 2ml 3ml	1 packet each
65.	Gauge	1 packet
66.	Cotton roll	1 packet
67.	Normal sline	1 bottle
68.	Betadine	1 bottle
69.	Micromotor (slow speed round bur)	1(2)
70.	H_2O_2	1 bottle
71.	Dental floss	1 packet
72.	Surgical gloves	As per need
73.	Loose gloves	As per need
Total sc		
Percent		

Each row gets a score of 1 in each row if is available otherwise 0

Scoring Chart			
Total Percentage	Score		
0-50	0		
50-70	1		
70-85	2		
85-100	3		
Score for Standard 2.10.6.1			

Area Code				
Postmortem	2.11	Verification		
Components		Standards	Obtained Score	Maximum Score
	2.11.1.2	Designated area for mortuary room, changing room and store room and bathroom		1
2.11.1 Physical	2.11.1.2	Body dissection table (at least one) is available and used		1
facility	2.11.1.3	Organ dissection table (at least one) is available and used		1
	2.11.1.4	Adequate ventilation and light and odor management		1
2.11.2 Availability of postmortem services	2.11.2	Examination of the dead body in any unnatural death and suspicious death (Post-mortem examination or autopsy) available from 9 am to 5pm		1
2.11.3 Staffing	2.11.3	Trained medical officer for mortuary service at least one		1
2.11.4 Supplies and instruments	2.11.4	Adequate supplies and instruments for forensic services (See Annex 2.11a Supplies and instrument for post mortem At the end of this standard) 3		3
2.11.5Mortuary van	2.11.5	Mortuary van is available 24 hours (at least one)		1
2.11.6 Recording and reporting 2.11.6 Standardized medico-legal examination formats available			1	
	2.11.7.1	Staff wear mask and gloves at work.		1
2.11.7 Infection prevention	2.11.7.2	There are colored bins for waste segregation and disposal based on HCWM guideline 2014 (MoHP)		1
prevention	2.11.7.3	Hand-washing facility with running water and soap is available and being practiced.		1
	2.7.11.4	Chlorine solution is available and utilized.		1
	2.11.7.5	Proper disposal of anatomical waste in placenta pit after autoclaving		1
04-11-15-11		Total Score		16
Standard 2.11		Total Percentage (Total Score/ 19 x100)		

Annex 2.11a Supplies and instrument for post mortem services

S.No.	Supplies and instrument	Required Number	Score
1.	Refrigeration chamber or cool room for body preservation	2-4 bodies capacity	
2.	Dissection set of instrument for autopsy	2 sets	
3.	Magnifying lens; 20 and 40 times	1 each	
4.	Measuring tape	2	
5.	Weighing machine for organs and if possible for dead body	1	
6.	Camera for photography	1	
7.	Glass tubes for blood collection and tissue collection; reasonable numbers for regular use	as per need	
8.	Glass slides; reasonable number for regular use	as per need	
9.	EDTA	as per need	
10.	Sodium Floride -200 or 500 gm	1	
11.	Formalin solution	as per need	
12.	Plastic made wide mouth containers of 500 ml capacity; reasonable numbers for regular need	as per need	
13.	Sodium chloride (table salt); reasonable amount for regular use	as per need	
14.	Autopsy gown	2 sets	
15.	Gum boots	2 pairs	
16.	Gloves and masks	as per need	
17.	Computer with printer for report preparation	1	
18.	Cleaning agents; soap, detergents	as per need	
19.	Sealing materials; specific seal tape or wax seal and seal print	as per need	
20.	Autopsy SOP, Reference Manual	as per need	
		Total score	
	Percentage= To	tal score/20 x 100	

Scoring		
Total Percentage	Score	
0-50	0	
50-70	1	
70-85	2	
85-100	3	
Score for Standard 2.11.4		

Area	Code			
Medico-legal services	2.12	Verification		
Components		Standards	Obtained score	Maximum Score
2.12.1 Physical facility	2.12.1	Designated area for medico-legal examination with examination bed and working desk with chair 1		1
2.12.2 Availability of medico-legal services	2.12.2	Medico-legal services are available 24 hours		1
2.12.3 Staffing	2.12.3	Trained medical officer for medico-legal services at least one		1
2.12.4 Supplies and	2.12.4.1	Adequate supplies and instruments for medico- legal services (See Annex 2.11a Supplies and instrument for medico legal services At the end of this standard)		3
instruments 2.12.4.2		Preservation of sample ensured before dispatching for test		1
2.12.5 Patient counseling	2.12.5	Post-traumatic counseling is done to the victims of medico-legal issues like sexual offence		1
2.12.6 Recording and reporting	2.12.6	Standardized medico-legal examination formats available		1
	2.12.7.1	Staff wear mask and gloves at work.		1
2.11.7 Infection prevention	2.12.7.2	There are well labelled colored bins for waste segregation and disposal based on HCWM guideline 2014 (MoHP)		1
	2.12.7.3	Hand-washing facility with running water and soap is available and being practiced.		1
	2.12.7.4	Chlorine solution is available and utilized.		1
Standard 2.12		Total Score		13
Stanuaru 2.12		Total Percentage (Total Score/ 13 x100)		

Annex 2.12a Supplies and instruments for clinical medico-legal services

S.No.	Supplies and instrument	Required number	Score
1.	Weight machine and height scale	1 each	
2.	BP set, stethoscope and torch light	1 each	
3.	Examination kits; sexual offence cases (rape victim examination kit)	as per need	
4.	Gloves and masks	as per need	
5.	Magnifying lens; 20 and 40 times	1 each	

	Percentage= Total score/16 x 100		
	Total score		
16.	SOPs and Reference Manuals for age estimation, sexual offence case examination, injury examination, drunkenness examination, mental state examination and torture victim examination.	1	
15.	Computer and printer for report preparation as in autopsy	1	
14.	Sealing materials as for autopsy room	as per need	
13.	Cupboards for store and necessary other furniture for examination room	as per need	
12.	Glass slides; reasonable number for regular use	as per need	
11.	EDTA and Sodium floride 500 gm	As per need	
10.	X ray plate view box	1	
9.	Glass tubes for collection of blood urine; reasonable number for regular use	as per need	
8.	Paper envelopes of different sizes for collection of samples and packing	as per need	
7.	Camera for photography	1	
6.	Measuring tape	As per need	

Scoring		
Total Percentage	Score	
0-50	0	
50-70	1	
70-85	2	
85-100	3	
Score for Standard 2.12.6.2		

Area	Code	Verification		
One stop crisis management center (OCMC)	2.13	Vernication		
Components		Standards	Obtained Score	Maximum Score
2.13.1 OCMC coordination committee exists (multi-sectoral)	2.13.1.	Quarterly meeting minute of coordination committee		1
2.13.2 Functionality of case management committee	2.13.2	Monthly meeting minute of case management committee		1
2.13.3 Timely	2.13.3.1	Prioritized services for GBV victims/survivors exits		1
service for patients	2.13.3.2	Treatment for GBV survivors/affected by GBV is available 24 hours		1
2.13.4 Physical facilities for OCMC services	2.13.4	Separate space allocated for OCMC services with adequate physical facilities (See Annex 2.13a Physical facilities for OCMC At the end of this standard)		3
2.13.5 Staffing	2.13.5.1	At least one Medical officer working in the hospital trained in medico-legal issues is available		1
2.13.3 Stailing	2.13.5.2	At least three Staff nurse working in the hospital (including 1 trained psycho social counselor)		1
2.13.6 Timely examination	2.13.6.1	Health check-up, medico-legal examination including documentation (See Annex2.13b Instruments and supplies for treatment in OCMC At the end of this standard)		3
from medico- legal aspects and treatment of GBV survivors/ affected by GBV	2.13.6.2	Preservation of samples as legal evidence done for future use (See Annex 2.10.3c Instruments and supplies for evidence collection in OCMC At the end of this standard)		3
	2.13.6.3	Pregnancy test and emergency contraceptive services, tests for HIV/HBV available		1
2.13.7 Use of	2.13.7.1	Whole site orientation on GBV clinical protocol conducted		1
GBV clinical protocol	2.13.7.2	Availability and use of the treatment as per the protocol and OCMC guideline		1
2.13.8 Psycho-	2.13.8.1	Mental health and psychosocial counselling services available		1
social counselling of GBV Survivors/ affected by GBV and rehabilitation	2.13.8.2	If the female survivor requires to stay more days or requires advance psychosocial counseling including livelihood training, she/he shall be referred to nearby appropriate safe home/ rehabilitation centers		1

		Provide required referral and other services	
2.13.9 Referral services in place	2.13.9.1	(as per the health service guideline and protocol). (Beyond health: security, legal, shelter, rehabilitation)	1
	2.13.9.2	Health related referral services e.g. Safe abortion services	1
2.13.10 Information, education and	2.13.10.1	Detailed information concerning the services being provided by OCMC to the survivors of GBV (Citizen charter, leaflets, community radio etc)	1
empowerment for GBV survivors/ affected by GBV	2.13.10.2	Information is being given in an integrated manner (Safe home related, OCMC, Police women children service unit)	1
	2.13.11.1	Details of the events registered in the OCMC, services (health and non-health) being provided to the survivors, listing of the referred organizations shall be documented to be classified and analyzed in due course.	1
2.13.11Recording and reporting	2.13.11.2	Confidentiality shall be maintained at all stages of documentation.	1
	2.13.11.3	Report to concerned authority (DCC and MoHP) in monthly report service format	1
	2.13.11.4	Documentation of the current status of GBV survivors of at least last 1 year is done	1
	2.13.12.1	Masks and gloves are available and used	1
2.13.12 Infection	2.13.12.2	There are colored bins for waste segregation and disposal based on HCWM guideline 2014 (MoHP)	1
prevention	2.13.12.3	Hand-washing facility with running water and soap is available for practitioners.	1
	2.13.12.4	Needle cutter is used	 1
	2.13.12.5	Chlorine solution is available and utilized.	1
Standard 2.13		Total Score	29
Standard 2.13		Total Percentage (Total Score/ 29 x100)	

Annex 2.13a Physical Facilities for OCMC

SN	General Items	Required No.	Score
1	Rooms for treatment room/examination room, office and guard room	1 each	
2	Toilet allocated for OCMC services	as per need	
3	Curtains to maintain confidentiality during the forensic examination	as per need	
4	Examination table	1	

5	Desk	1	
6	Chairs	3	
7	Cupboard to keep clients' information with filing cabinet	1	
8	Movable table lamp	1	
9	toilet and bathroom for clients' use (water, bucket, mug, soap, towel)	as per need	
10	Hand washing facility for service provider	as per need	
11	Refrigerator and lockable cupboard for specimen store	1	
12	Telephone	1	
13	Computer and printer	1set	
14	Boiler (for tea)	1 set	
	Total score		
	Percentage= Total score/14 x 100		

Scoring		
Total Percentage	Score	
0-50	0	
50-70	1	
70-85	2	
85-100	3	
Score for Standard 2.13.4		

Annex 2.13b Instruments and supplies for treatment in OCMC

SN	General Items	Required No.	Score
1	Sphygmomanometer (B.P. Instrument)	1	
2	Stethoscope	1	
3	Torch Light	1	

4	Tongue Depressor	as per need		
5	Tourniquet	1		
6	Sterilized Gloves as required	as per need		
7	Sterilized Syringe and Needles as required	as per need		
8	Cotton and Bandage as required	as per need		
9	Sterilized Vial for sample collection	as per need		
10	Different sized Reflecting Mirrors (big, medium and small)	1 each		
11	Sterilized Speculum	1		
12	Glutaradehylde solution for high level of infection prevention	as per need		
13	Chlorine powder to sterilize the used materials/tools	as per need		
14	Protoscope /Anscope	1		
15	Pregnancy Test Kit	as per need		
16	Specimen collection materials for communicable Sexually Transmitted Infections	as per need		
17	Lubricant, Clean Water, Normal Saline	as per need		
18	Tray for sharp instruments, such as scissors, knife etc.	as per need		
19	Height Measuring Scale	1		
20	Weight Measuring Scale	1		
Total score				
Total Percentage = Total Score/ 20 x 100				

Each row gets a score of ${\bf 1}$ if the mentioned test is available otherwise ${\bf 0}$.

Scoring			
Total Percentage	Score		
0-50	0		
50-70	1		
70-85	2		
85-100	3		
Score for Standard 2.13b			

Annex 2.13c Instruments and supplies for evidence collection in OCMC

SN	General Items	Required No.	Score			
1	Cotton/material to collect sperm, Blood, Saliva etc. from survivor	as per need				
2	Container/vessel to keep the collected specimen	as per need				
3	Materials to swab	as per need				
4	Microscope slide	as per need				
5	Vials for blood collection	as per need				
6	Vials to collect urine for pregnancy test	as per need				
7	Paper or plastic seat	as per need				
8	Paper bag to hold clothes and other items	as per need				
9	Air spatula and slide for pap smear	as per need				
10	Fixing solutions: hair spray, alcohol etc	as per need				
11	Analgesic : Normal medications like Paracetamol, Ibuprofen etc. for pain relief	as per need				
12	Emergency Contraceptives: Pills and IUCD	as per need				
13	Thread for Suturing	as per need				
14	Immunization for Tetanus and Hepatitis	as per need				
15	STI Preventive	as per need				
16	Bed Sheet and Blankets for examination table	as per need				
17	Towel	as per need				
18	Clothes for Survivor (if her clothes are torn or stained).	as per need				
19	Gown to be worn during the examination	as per need				
20	Sanitary Pads and Tampons for internal use	as per need				
21	Documentation forms and recording forms	as per need				
22	Camera and Film for evidence collection	1				
24	Colposcope or Magnifying Glass	1				
		Total score				
	Total Percentage = Total Score/ 24 x 100					

Scoring			
Total Percentage	Score		
0-50	0		
50-70	1		
70-85	2		
85-100	3		
Score for Standard 2.13.6.2			

Area	Code			
Physiotherapy (Physical Rehabilitation)	2.14	Verification		
Components		Standards	Obtained Score	Maximum Score
2.14.1 Space	2.14.1	Separate room for OPD physiotherapy with at least 3 examination beds, 3 electric beds and 2 exercise beds		1
	2.14.2.1	Physiotherapy OPD is open from 10 AM to 5 PM.		1
2.14.2Time for patients	2.14.2.2	Inpatient physiotherapy service is available based on the requisition		1
2.14.3 Staffing	2.14.3	At least 1 physiotherapist trained in Bachelors in physiotherapy, 2 in Certificate in physiotherapy (CPT) or Diploma in physiotherapy (DPT) and 1 office assistant treating 20 OPD patients per day		1
2.14.4 Maintaining patient privacy	2.14.4	Appropriate techniques have been used to ensure the patient privacy (separate rooms, curtains hung, maintaining queuing of patients).		1
2.14.5 Patient counseling	2.14.5	Counseling is provided to patients about the type of treatment being given and its consequences.		1
2.14.6 IEC/BCC materials	2.14.6	Appropriate IEC/BCC materials (posters, leaflets etc.) are available in the OPD waiting area.		1
2.14.7 Instruments and equipment	2.14.7	Instruments and equipment to carry out the Physiotherapy works are available and functioning (See Annex 2.14a Instruments and equipment physiotherapy At the end of this standard).		3
2.14.8 Physical facilities	Adequate rooms and space for the practitioners and patients are available.			1
	2.14.8.2	Light and ventilation are adequately maintained.		1
2.14.9 Duty rosters	2.14.9	Duty rosters of OPD are developed regularly and available in appropriate location.		1

2.14.10 Facilities for patients	2.14.10.1	Safe drinking water is available in the waiting lobby throughout the day.	1
	2.14.10.2	Hand-washing facilities are available for patients.	1
2.14.11 Recording and reporting 2.14.11.1		Recording and reporting throughout treatment and follow up is done	1
	2.14.12.1	Masks and gloves are available and used	1
	2.14.12.2	There are colored bins for waste segregation and disposal based on HCWM guideline 2014 (MoHP)	1
2.14.12 Infection prevention	2.14.12.3	Hand-washing facility with running water and soap is available for practitioners.	1
	2.14.12.4	Needle cutter is used	1
	2.14.12.5	Chlorine solution is available and utilized.	1
01		Total Score	21
Standard 2.14		Percentage = Total Score / 21 x 100	

Annex 2.14a Instruments and equipment physiotherapy

SN	Instruments and equipment	Required No.	Score
1	Traction unit	2	
2	IFT(Interferential treatment)	4	
3	Ultrasound(treatment) unit	4	
4	TENS (Transcutaneous nerve stimulation)	4	
5	Muscle stimulator	3	
6	Parallel bar	1	
7	Quadriceps Table	1	
8	Therabands	5 series set	
9	Heel exerciser	1	
10	CPM machine knee and elbow	1	
12	Physio ball 55" 65" and 90"	3	

Total Percentage= Total Score/21x100			
Total Score			
21	Mobilization bed	1	
20	Shortwave Diathermy	1	
19	Weight Cuff Set	1	
18	Static Cycle	1	
17	Dumb bell Set	1	
16	Shoulder Wheel	1	
15	Pulley Set	2	
14	Foot step	1	
13	Wax unit	1	
12	Moist heat unit	1	

Scoring			
Total Percentage	Score		
0-50	0		
50-70	1		
70-85	2		
85-100	3		
Score for Standard 2.14.7			

Section III: Hospital Support Services Standards

Summary Sheet Standards and Scores

Area	Total Number of Standards	Total Score	Total Obtained Score (Percentage)
Central Supply Sterile Department (CSSD)	17	19	
Laundry	17	19	
Housekeeping	13	15	
Repair, Maintenance and Power System	12	12	
Water Supply	4	4	
Hospital Waste Management	16	16	
Safety and Security	15	17	
Transportation and Communication	8	8	
Store (Medical and Logistics)	7	7	
Hospital Canteen	16	16	
Social Service Unit (SSU)	12	14	
Total	137	147	
Score of section III (Average of the percentage obtained = Su each sub-section/ Number of sub-section		tained in	

Area	Code	Verification		
CSSD	3.1	Vernication		
Components		Standards	Obtained Score	Maximum Score
3.1.1 Space	3.1.1.1	Separate central supply sterile department (CSSD) is available with running water facility		1
3.1.1 Space	3.1.1.2	There are separate rooms designated for dirty utility, cleaning, washing and drying and sterile area for sterilizing, packaging and storage		1
3.1.2 Staffing	3.1.2	Separate staffs assigned for CSSD and is led by CSSD trained personal		
3.1.3 Equipment and supplies for CSSD	3.1.3	Equipment and supplies for sterilization available and functional round the clock (See Annex 3.1a CSSD Equipment and Supplies Section III Page 3)		3
3.1.4 Preparing consumables	3.1.4	Wrapper, gauze, cotton balls, bandages are prepared.		0
	3.1.5.1	All used instruments are cleaned using brush chemical/detergents in a separate room.		1
3.1.5 Preparing for sterilization	3.1.5.2	All instruments and equipment are dried in a separate place		1
	3.1.5.3	Separate central supply sterile department (CSSD) is available with running water facility There are separate rooms designated for dirty utility, cleaning, washing and drying and sterile area for sterilizing, packaging and storage Separate staffs assigned for CSSD and is led by CSSD trained personal Equipment and supplies for sterilization available and functional round the clock (See Annex 3.1a CSSD Equipment and Supplies Section III Page 3) Wrapper, gauze, cotton balls, bandages are prepared. All used instruments are cleaned using brush chemical/detergents in a separate room. All instruments and equipment are dried in a	1	
3.1.6 Sterilization	3.1.6	thermal indicator and autoclaved in a separate		1
3.1.7 Storage	3.1.7			1
3.1.8 Collection	3.1.8.1	route for distribution of the sterile supply exist		1
and Distribution	3.1.8.2			1
3.1.9 Inventory	3.1.9	··		1
	3.1.10.1	· · · · · · · · · · · · · · · · · · ·		Score 1 1 1 1 1 1 1 1 1 1 1 1 1
3.1.10 Infection prevention	3.1.10.2	segregation and disposal based on HCWM9		1
	3.1.10.3			1
	3.1.10.4			1
Standard 3.1		Total Obtained Score		19
Glandalu 3. I		Percentage = Total Obtained Score / 19 x 100		

⁹ HCWM: Health Care Waste Management

Annex 3.1a CSSD Equipment and Supplies

SN	Items	Required No.	Score			
1.	Working Table	3				
2.	Trolley for Transportation	2				
3.	Steel Drums	10				
4.	Storage Shelves	2				
5.	Autoclave Machine (250 liter, pre-vacuum, with horizontal outlet)	2				
6.	Double Wrappers	As per need				
7.	Timer	2				
8.	Thermal Indicator Tape	As per need				
9.	Cap, Mask, Gown, Apron	As per need				
10.	Gloves	1 box				
11.	Cotton Rolls	As per need				
12.	Cotton Gauze	As per need				
13.	Scissors	2				
14.	Gauze cutter	2				
15.	Buckets	5				
16.	Scrub Brush	As per need				
17.	Hamper bag (cloth sack for collection of wrappers)	As per need				
	Total Score					
	Total Percentage = Total Score/17 X 100					

Scoring Chart				
Total Percentage	Score			
0-50	0			
50-70	1			
70-85	2			
85-100	3			
Score for Standard 3.1.3				

Area	Code	Verification		
Laundry	3.2			
Components		Standards	Obtained Score	Maximum Score
3.2.1 Space	3.2.1.1	Separate laundry room is available.		1
0.2.1 O paco	3.2.1.2	Separate space allocated for clean and dirty linens		1
3.2.2 Staffing	3.2.2	There is a special schedule for collection and distribution of linens with visible duty roster for staffs		1
3.2.3 Equipment/ Supplies	3.2.3	Adequate equipment and supplies are available for laundry (See Annex 3.2a Equipment and Supplies for Laundry Section III Page 4).		3
3.2.4 Segregation and	3.2.4.1	Linens are segregated (soiled, unsoiled, colorful, white, blood stained) before wash		1
decontamination of linens	3.2.4.2	Separated linens are decontaminated before wash		1
3.2.5 Cleaning	3.2.5	All linens are washed using a washing machine.		1
3.2.6 Drying	3.2.6.1	Space available for drying linens like blankets in direct sunlight.		1
0.2.0 2.yg	3.2.6.2	Linen dryer is available and used		1
3.2.7 Packing	3.2.7	All linens are ironed and packed properly.		1
3.2.8 Storage	3.2.8	Linens are properly stored in separate cupboard.		1
3.2.9 Distribution	3.2.9	All linens are distributed using a proper method (basket supply system and ondemand supply system).		1
3.2.10 Inventory	3.2.10	All linens are recorded and inventory maintained.		1
	3.2.11.1	Staff wear mask and gloves at work.		1
3.2.11 Infection	3.2.11.2	There are well labelled colored bins for waste segregation and disposal based on HCWM ¹⁰ guideline 2014 (MoHP)		1
prevention	3.2.11.3	Hand-washing facility with running water and soap is available and being practiced.		1
	3.2.11.4	Chlorine solution is available and utilized for decontamination		1
		Total Obtained Score		19
Standard 3.2		Percentage = Total Obtained Score/ 19 x 100		

Annex 3.2a Equipment and Supplies for Laundry

SN	List of equipment and supplies	Required No.	Score
1.	Working table	1	
2.	Ironing Table	1	
3.	Storage Shelves	2	
4.	Trolley for Transportation	2	
5.	Washing Machine (at least 10 kg capacity with semi/full dryer)	2	
6.	Iron Machine	1	
7.	Buckets/ Basins	5	
8.	Stirrer (wooden)	2	
9.	Boots	2 pairs	
10.	Cap, Mask, Gowns	As per need	
11.	Ropes (for drying)	As per need	
12.	Scrub Brush	As per need	
13.	House/ Utility Gloves	As per need	
14.	Washing Powder	As per need	
15.	Chlorine Liquid/ Powder	As per need	
	Т	otal Obtained Score	
	Total Percentage = Total Obtai	ined Score/15 X 100	
Each ro	ow gets a score of 1 if all the required number is a	vailable otherwise 0.	-

Scoring Chart				
Total Percentage	Score			
0-50	0			
50-70	1			
70-85	2			
85-100	3			
Score for Standard 3.2.3				

Area	Code	Verification		
Housekeeping	3.3	Verification	l	
Components		Standards	Obtained Score	Maximum Score
3.3.1 Space for storage	3.3.1	Separate space is allocated for storage of the housekeeping basic supplies		1
	3.3.2.1	Allocation of the staff for cleaning with visible duty roster		1
3.3.2 Staffing	3.3.2.2	There is checklist of cleaning in each department with contact number of assigned working personnel		1
3.3.3 Basic Supplies	3.3.3	Basic supplies are available (See Annex 3.3a Housekeeping Basic Supplies Section III Page 7).		3
	3.3.4.1.1	The hospital premises are visibly clean and dust free		1
	3.3.4.1.2.1	All hospital toilets are clean with no offensive smell		1
	3.3.4.1.2.2	All toilets are cleaned at least three times a day		1
3.3.4 Cleaning	3.3.4.3	All doors and windows of hospital are dust- free and cleaned once a day.		1
	3.3.4.4	All floors of the hospital are clean and cleaned at least twice a day (like- before registration in morning and after OPD closes)		1
	3.3.4.5	All walls of the hospital are clean and are tiled or painted with enamel up to 4 feet		1
	3.3.4.6	Every ward/unit must have high wash twice a month and fumigation as per need		1
3.3.5 Drainage of chlorine solution	3.3.5	Separate drainage system or pit is maintained for drainage of chlorine solution		1
3.3.6 Garden	3.3.6	Garden and trees should cover at least 25% of the hospital premises		1
Standard 3.3		Total Obtained Score		15
		Percentage = Total Obtained Score / 15 x 100		

Annex 3.3a Housekeeping Basic Supplies

SN	General Items	Required No.	Score
1.	Working Table and Chair	1	
2.	Telephone	1	
3.	Housekeeping Storage Room	1	
4.	Shelves	2	
5.	Cupboards	2	
6.	Log Book for Records	1	

7.	Vacuum Cleaner	1			
8.	Sickle	As per need			
9.	Spade	As per need			
10.	Shovel	As per need			
11.	Ropes	As per need			
12.	Scrub Brush	As per need			
13.	Broom	As per need			
14.	Buckets	As per need			
15.	Jars	As per need			
16.	Sprinkle Pipe	As per need			
17.	Soaps	As per need			
18.	Washing Powder	As per need			
19.	Additional Bed Covers for Replacement	As per need			
20.	Additional Pillow	As per need			
21.	Pillow cover	As per need			
22.	Blankets	As per need			
23.	Personal Protective Items	As per need			
24.	Window screens (jaali)	In all windows			
25.	Mosquito nets	As per need			
26.	Flower Pots	As per need			
	Total Score				
	Total Percentage = Total Score/26 X 100				

Scoring Chart			
Total Percentage	Score		
0-50	0		
50-70	1		
70-85	2		
85-100	3		
Score 3.3.3			

Area	Code	Verification		
Repair, Maintenance and Power system	3.4			
Components		Standards	Obtained Score	Maximum Score
3.4.1 Staffing	3.4.1.1	Human resource trained in biomedical engineer is designated for repair and maintenance		1
	3.4.1.2	Staffs assigned to cover 24 hours shift with visible duty roster for staffs.		1
	3.4.2.1	Hospital has regular preventive maintenance practices (calibration, servicing of equipment) and corrective maintenance)		1
3.4.2 Preventive Maintenance	3.4.2.2	Biomedical equipment inventory of all equipment and instrument is updated		1
Maintenance	3.4.2.3	Separate room for storage of repairing tools and instrument		1
	3.4.2.4	Availability of spare parts for repair and maintenance of biomedical equipment and instruments		1
	3.4.2.5	Record keeping of repair and maintenance of biomedical equipment and instruments		1
	3.4.2.6	Specification of annual maintenance cost of major equipment		1
	3.4.3.1	Hospital has main-grid power supply with three-phase line		1
3.4.3 Availability of power sources	3.4.3.2	Hospital has alternate power generator capable of running x-ray and other hospital equipment		1
	3.4.3.3	Proper inventory of fuel is maintained.		1
	3.4.3.4	Hospital has solar system installed (at least for essential clinical services and administrative function).		1
		Total Obtained Score		12
Standard 3.4		Percentage = Total Obtained Score / 12 x 100		

Area Water supply	Code 3.5	Verification			
Component		Standards	Obtained Score	Maximum Score	
3.5.1 Water supply	3.5.1	There is regular water supply system – boring or well or from drinking water supply dedicated for hospital		1	
3.5.2 Water Storage	3.5.2.1	Water storage tank is covered to prevent contamination and cleaned on a regular basis		1	
9	3.5.2.2	Water storage tank has the reserve capacity to supply water for two full days in case of interruptions in main water supply		1	

3.5.3 Water quality	3.5.3	Water quality test is done every year and report is available as per Nepal Drinking Water Quality Standards, 2005	1
		Total Obtained Score	4
Standard 3.5		Percentage = Total Obtained Score / 4 x 100	

Area	Code			
Hospital Waste Management	3.6	Verification		
Components		Standards	Obtained Score	Maximum Score
3.6.1 Work plan prepared and implemented	3.6.1	There is work plan prepared and implemented by hospital for hospital waste management		1
2.6.1 Stoffing	3.6.1.1	There is allocation of staff for HCWM from segregation to final disposal		1
3.6.1 Staffing	3.6.1.2	Whole site coaching/ orientation on health care waste management is done		1
3.6.2 Space	3.6.2	There is separate area/space designated for solid waste storage and management with functional hand washing facility		1
3.6.3 Segregation of waste on collection	3.6.3	Different colored bins (for risk and non risk waste) are used during collection of waste		1
3.6.4 Personal protection	3.6.4	Staff use cap, mask, gloves, boot, and gown while collecting waste.		1
3.6.5 Public information	3.6.5	Information regarding proper use of waste bins is displayed publicly and basic information of HCWM is displayed in hospital premises		1
3.6.6 Medication trolley with waste segregation buckets	3.6.6	Medication trolley has well labeled buckets for segregation of waste during procedures		1
3.6.7 Transportation of waste within the hospital	3.6.7	Hospital uses transportation trolleys separate for risk and non-risk waste		1
	3.6.8.1	Infectious waste is sterilized using autoclave before disposal		1
	3.6.8.2	Collection of recyclable/reusable items such as plastic bottles, paper, decontaminated sharps is practiced		1
0.07 Diamaga	3.6.8.3	Composting of bio-degradable waste is practiced		1
3.6.7 Disposal and recycle/reuse of waste	3.6.8.4	Collection of waste by the local municipality/ rural municipality after sterilization /decontamination		1
	3.6.8.5	Placenta pit used for disposal of human anatomical waste such as placenta, human tissue		1
	3.6.8.6	Biogas plant in place and energy generated used for hospital support services		1

Standard 3.6		Percentage = Total Obtained Score / 17 x 100	· · ·
		Total Obtained Score	17
3.6.10 Liquid waste management	3.6.10	Hospital liquid waste management is done	1
3.6.8 Pharmaceutical and radiological waste management	3.6.8	Pharmaceutical waste and radiological waste is disposed based on the HCWM guideline 2014 (MoHP)	1

Area	Code			
Safety and Security	3.7	Verification		
Component		Standards	Obtained Score	Maximum Score
0.7.4.01.55	3.7.1.1	Hospital has trained security personnel round the clock.		1
3.7.1 Staffing of security personnel	3.7.1.2	All security staffs are oriented with hospital codes like 001- call for help for crashing patients, 007- call for disaster in ER		1
	3.7.1.3	All security staffs have participated in emergency drills		1
3.7.2 Office space allocated for security personnel	3.7.2	A separate office for security with communication system is available		1
3.7.3 Amenities	3.7.3	Basic amenities for safety and security are available (See Annex 3.7a Safety and Security Basic Amenities Section III Page 10)		3
3.7.4 Patient safety	3.7.4	The hospital has replaced all mercury apparatus with other appropriate technologies.		1
3.7.5 Continuous surveillance of hospital premises	3.7.5	CCTV coverage of major areas and control under Medical Superintendent and security in-charge		1

	3.7.6.1	The hospital has fire extinguisher in all blocks including the fire extinguishing system	1
	3.7.6.2	The hospital has installed safety alarm system including smoke detector	1
3.7.6 Hospital has	3.7.6.3	The hospital has prevented lightening by ensuring earthing system in electrification.	1
disaster mitigation system	3.7.6.4	Disaster preparedness orientation has been given to all staff at least every six months.	1
	3.7.6.5	Exit signs are displayed to escape during disaster in all departments and wards	1
	3.7.6.6	An assembly zone has been specified for disaster	1
	3.7.6.7	Hospital has functional rapid response team	1
	3.7.6.8	Medicine stock for post disaster response is available	1
		Total Obtained Score	17
Standard 3.7		Percentage = Total Obtained Score / 17 x 100	

Annex 3.7a Safety and Security Basic Amenities

SN	General Items	Score			
1	Flash light	1			
2	Whistle	1			
3	List of Important Phone Numbers	1			
4	Key Box	1			
5	Emergency Alarm	1			
6	Fire extinguisher at least one in each block	1			
	Obtained Score				
	Total Percentage = Total Score/6 X 100				

Scoring Chart				
Total Percentage	Score			
0-50	0			
50-70	1			
70-85	2			
85-100	3			
Score for Standard 3.7.4				

Area	Code	Verification		
Transportation and Communication	3.8			
Components		Standards	Obtained Score	Maximum Score
	3.8.1.1	24-hour ambulance service is available.		1
3.8.1 Transportation	3.8.1.2	Hospital has its own well-equipped ambulance at least 2		1
	3.8.1.3	The hospital has access to utility van		1
	3.8.2.1	The hospital has telephone with intercom (EPABX) network.		1
	3.8.2.2	Internal communication (paging) system has been installed in all major service stations.		1
3.8.2 Communication	3.8.2.3	A notice board is available and being utilized.		1
	3.8.2.4	List of important phone numbers including emergency contacts like ambulance, fire brigade, blood banks, hospital administration, hospital staffs is available in the reception, emergency and administration office		1
	3.8.2.5	There should be a public contact or information center in prime location of hospital with 24 hours staff availability		1
		Total Obtained Score		8
Standard 3.8		Percentage = Total Obtained Score / 8 x 100		

Area	Code	Verification		
Store (Medical and Logistics)	3.9			
Components		Standards	Obtained Score	Maximum Score
3.9.1 Space	3.9.1	Separate space allocated for store for hospital- medicine and logistics		1
3.9.2 Buffer stock	3.9.2.1	A separate hospital medical store with 3 months' buffer stock is available		1
in medical store	3.9.2.3	Minimum and Maximum stock levels for each item are calculated and used when re-ordering stock		1
3.9.3 Inventory	3.9.3.1	Electronic database system is used in the hospital medical store.		1
	3.9.3.2	Hospital submits quarterly reports to LMIS utilizing either paper report or web-based (eLMIS-7)		1

3.9.4 Disposal of expired medicine	3.9.4	Disposal of expired medicine as per HCWM guideline 2014 (MoHP) practiced in every six month	1
3.9.5 Auction of logistics	3.9.5	Auction of identified old logistics is done annually	1
Otan daniel o o		Total Obtained Score	7
Standard 3.9		Percentage = Total Obtained Score / 7 x 100	

Area	Code	Verification		
Hospital Canteen	3.10			
Components		Standards	Obtained Score	Maximum Score
3.10.1 Time for patients/ visitors and staff	3.10.1	Hospital has canteen in its premises with 24 hours service		1
3.10.2 Information to patients/ visitors and staffs	3.10.2	A list of food items with price list approved by Hospital Management Committee is available		1
	3.10.3.1	Visibly clean floors and space allocated for cooking, cleaning and storage of stock		1
3.10.3 Physical	3.10.3.2	Light and ventilation are adequately maintained.		1
facilities	3.10.3.3	All walls of the canteen are clean and are tiled or painted with enamel up to 4 feet		1
	3.10.3.4	Safe drinking water is available 24 hours		1
3.10.4 Uniform for canteen staffs	3.10.4	Dress code is maintained		1
3.10.5 Food for inpatients	3.10.5	The inpatients who are identified needy or covered by SSU are provided with food at least four times a day and the food contains carbohydrate, fats, proteins and at least one vegetable item		1
3.10.6 IEC/ BCC materials	3.10.6	Appropriate IEC/ BCC materials (posters, leaflets, television) are available in the canteen for balanced diet		1
3.10.7 Facilities for staffs, patients and visitors	3.10.7	Comfortable space with sitting arrangement is available for at least 50 people		1

	3.10.8.1	Separate area designated for washing dishes and visibly clean.	1
3.10.8 Infection prevention and food hygiene	3.10.8.2	There are colored bins for waste segregation and disposal based on HCWM guideline 2014 (MoHP)	1
	3.10.8.3	Hand-washing facility with running water and soap is available	1
	3.10.8.4	Mesh/ net used to cover food	1
	3.10.8.5	Rat proofing and daily scrubbing of the canteen is done	1
	3.10.8.6	Use of refrigerator for storage of food	1
		Total Obtained Score	16
Standard 3.10		Percentage = Total Obtained Score / 16x 100	

Area	Code			
Social Service Unit	3.11	Verification		
Components		Standards	Obtained Score	Maximum Score
3.11.1 Time for	3.11.1.1	SSU open from 8am to 7pm		1
patients	3.11.1.2	Management committee to manage 24 hours SSU services for patients		1
3.11.2 Physical facilities for SSU services	3.11.2	Separate space allocated for SSU is accessible to patients (See Annex 3.11a Physical Facilities SSU Section III Page 14)		3
3.11.3 Staffing	3.11.3	Allocation of staffs for SSU under unit chief a team of 2 to 10 facilitators		1
3.11.4 Identify and display target group and services covered	3.11.4	Refer to 'deprived citizen treatment fund guideline 2071' to identify target group, and display target group and services covered		1
	3.11.5.1	Referral of patients based on treatment protocol		1
3.11.5 Referral mechanism in place	3.11.5.2	Documentation of referral based on 'deprived citizen treatment fund guideline 2071'		1
	3.11.5.3	SSU allocates fund for transportation for referral		1
	3.11.6.1	Meetings of SSU every two months to review and discuss problems		1
3.11.6 Recording	3.11.6.2	Daily display of names of persons receiving free and partially free services from the unit		1
and reporting	3.11.6.3	Record information on free and partially free service recipients on the formats to records section of the concerned hospital		1
	3.11.6.4	Prepare and submit monthly, trimester and annual report to concerned authority		1
		Total Obtained Score		14
Standard 3.11		Percentage = Total Obtained Score / 14 x 100		

Annex 3.11a Physical Facilities SSU

SN	General Items Required No.		Score		
1.	Separate space for SSU	Available			
2.	Desk	2			
3.	Chairs	3			
4.	Cupboard to keep clients' information with filing cabinet	1			
5.	Recording and reporting forms	as per need			
6.	Telephone	1			
7.	Computer and printer	1			
Total Score					
Percentage= Total Score / 7x 100					

Scoring Chart				
Total Percentage	Score			
0-50	0			
50-70	1			
70-85	2			
85-100	3			
Score for Standard 3.11.2				

Annex I: List of Subject Experts

- Roshani Laxmi Tuitui, Chief, Hospital Nursing Administrator, MoHP
- Dr Roshan Neupane, Chief Medical Superintendent, Myagdi District Hospital
- Dr Chuman Lal Das, Chief Medical Superintendent, Sagarmatha Zonal Hospital
- Ramkrishna Lamichhane, Under-Secretary, CSD/ MoHP
- Sangita Shah, Senior Drug Administrator, QARD, MoHP
- Krishna Subedi, Section Officer, CSD/MoHP
- Shrijana Shrestha, Chief, Environmental Health and HCWM Section, MD, DoHS
- Dr Runa Jha, Pathologist, National Public Health Laboratory, MoHP
- Uma Kumari Rijal, Nursing Officer, MoHP
- Bijaya Kranti Shakya, Sr. PHO, QARD, MoHP
- Kopila Shrestha Palikhey, Nursing Director, TUTH
- Dr Asha Thapa, Dental Surgeon, NAMS
- Dr Bhaskar M. M. Kayastha, Dermatologist, NAMS
- Dr Dhundi Paudel, ENT/ Audiologist, NAMS
- Dr Ravi Ram Shrestha, Chief Consultant Anesthesiologist, NAMS
- Dr Rajiv Jha, Neurosurgeon, NAMS
- Dr Saroj Sharma, Consultant Radiologist, NAMS
- Dr Peeyush Dahal, Consultant Burn/Plastic Surgeon, NAMS
- Dr Ashish Shrestha, Consultant Physician, PAHS
- Dr Rajesh Gangol, Palliative care specialist, PAHS
- Dr Ramesh Kandel, Consultant Geriatrician, PAHS
- Dr Nabees Man Singh Pradhan, Consultant Orthopedics, PAHS
- Dr Sanjay Paudel, Consultant Surgeon, PAHS
- Dr Anil Baral, Consultant Nephrologist, NAMS
- Dr Shanta Bir Maharjan, Consultant Surgeon, PAHS
- Mohan Poudel, Housekeeping and Laundary Incharge, PAHS
- Devi Shah, CSSD Incharge, PAHS
- Dr Ananta Adhikari, Psychiatrist, Patan Mental Hospital
- Dr Jageshowor Gautam, Director, Paropakar Maternity and Women's Hospital
- Asha Laxmi Prajapati, Nurse, Paropakar Maternity and Women's Hospital
- Dr Archana Amatya, Obstetrician and Gynecologist, TUTH/IOM
- Dr Harihar Wasti, Medico-legal Expert, TUTH/IOM
- Dr Ramesh Kumar Maharjan, Emergency Physician, TUTH/IOM
- Dr Ratna Mani Gajurel, Cardiologist, Manmohan Cardiovacular and Throcic Centre, TUTH/ IOM
- Dr Rakesh Verma, Urologist, Human Organ Transplant Center
- Subhadra Regmi, Hemodialysis Nurse, Human Organ Transplant Center
- Dr Amir Neupane, Physiotherapist, AASHAH Health Care
- Dr Ben Limbu, Ophthalmologist, Til Ganga Eye Hospital
- Amit Kumar Shah, Radiographer, District Hospital Dhankuta
- Ambika Thapa, Technical Coordinator for MSS, MoHP, WHO Nepal/NSI/NHSSP

Annex II: List of Reviewers

- Dr Krishna Kumar Rai, Technical Advisor to Minister of Health and Population
- Dr Sushil Nath Pyakurel, Chief Specialist, MoHP
- Dr Guna Raj Lohani, DG, DoHS
- Narayan Prasad Dahal, DG, DDA
- Dr Vasudev Upadhyaya, DG, DoA
- Santa Bahadur Shrestha, Former Secretary of MoHP
- Dr Taranath Poudel, Medical Generalist, MoHP
- Dr Dipendra Raman Singh, Chief, QARD, MoHP (Chief, The Then CSD, MoHP)
- Dr Bhim Singh Tinkari, Chief, The then PHAMED, MoHP
- Mohammad Daud, Chief, Federalism Implementation Unit, MoHP
- Dr Bikash Devkota, Chief, Management Division, DoHS, MoHP
- Dr Madan Kumar Upadhyaya, Executive Director, Health Insurance Board
- Mahendra Shrestha, Advocacy Officer to Minster of Health and Population
- Roshani Laxmi Tuitui, Chief, Hospital Nursing Administrator, MoHP
- Dr Roshan Neupane, Chief Medical Superintendent, Myagdi District Hospital
- Dr Chuman Lal Das, Chief Medical Superintendent, Sagarmatha Zonal Hospital
- Ramkrishna Lamichhane, Under-Secretary, The Then CSD/ MoHP
- Sangita Shah, Senior Drug Administrator, QARD, MoHP
- Krishna Subedi, Section Officer, The Then CSD/MoHP
- Shrijana Shrestha, Chief, Environmental Health and HCWM Section, MD, DoHS
- Dr Arjun Sapkota, Chief, The then Quality Section, MD, DoHS
- Dr Basudev Pandey, Director NCASC, DoHS
- Dr Runa Jha, Pathologist, National Public Health Laboratory, MoHP
- Dr Punya Paudel, The then FHD, DoHS
- Uma Kumari Rijal, Nursing Officer, MoHP
- Bijaya Kranti Shakya, Sr. PHO, QARD, MoHP
- Dipak Raj Bhatta, PHI, DoHS
- Krishna Shrestha, NHTC, DoHS
- Kopila Shrestha Palikhey, Nursing Director, TUTH
- Dr Asha Thapa, Dental Surgeon, NAMS
- Dr Bhaskar M. M. Kayastha, Dermatologist, NAMS
- Dr Dhundi Paudel, ENT/ Audiologist, NAMS
- Dr Ravi Ram Shrestha, Chief Consultant Anesthesiologist, NAMS
- Dr Raiiv Jha. Neurosurgeon, NAMS
- Dr Saroj Sharma, Consultant Radiologist, NAMS
- Dr Bhupendra Basnet, Director, Bir Hospital
- Dr Ganesh Rai, Director, Kanti Children's Hospital
- Dr Dilip Sharma, Registrar, Nepal Medical Council
- Dr Ganesh Shah, Consultant Pediatrician, PAHS
- Dr Ashish Shrestha, Consultant Physician, PAHS
- Dr Bishnu Prashad Sharma, Director, PAHS
- Dr Arjun Acharya, Director, WRH, Pokhara
- Dr Rajesh Gangol, Palliative care specialist, PAHS
- Dr Ramesh Kandel, Consultant Geriatrician, PAHS
- Dr Nabees Man Singh Pradhan, Consultant Orthopedics, PAHS
- Dr Sanjay Paudel, Consultant Surgeon, PAHS
- Dr Shanta Bir Maharjan, Consultant Surgeon, PAHS
- Mohan Poudel, Housekeeping and Laundary Incharge, PAHS
- Devi Shah, CSSD Incharge, PAHS
- Dr Ananta Adhikari, Psychiatrist, Patan Mental Hospital
- Dr Jageshowor Gautam, Director, Paropakar Maternity and Women's Hospital
- Asha Laxmi Prajapati, Nurse, Paropakar Maternity and Women's Hospital
- Dr Archana Amatya, Obstetrician and Gynecologist, TUTH/IOM
- Dr Harihar Wasti, Medico-legal Expert, TUTH/IOM
- Dr Ramesh Kumar Maharjan, Emergency Physician, TUTH/IOM
- Dr Ratna Mani Gajurel, Cardiologist, Manmohan Cardiovacular and Throcic Centre, TUTH/ IOM
- Dr Rakesh Verma, Urologist, Human Organ Transplant Center

- Subhadra Regmi, Hemodialysis Nurse, Human Organ Transplant Center
- Dr Amir Neupane, Physiotherapist, AASHAH Health Care
- Dr Ben Limbu, Ophthalmologist, Til Ganga Eye Hospital
- Dr Mukti Shrestha, Chairperson, Nepal Medical Association
- Dr Prakash Budhathoky, Sr. Dental Surgeon, NAMS; Treasurer, Nepal Medical Association
- · Raj Kumari Gyawali, Nursing Association of Nepal
- Amit Kumar Shah, Radiographer, District Hospital Dhankuta
- Dr Amrit Pokhrel, Medical Superintendent, Syaniga District Hospital
- Dr Shilu Aryal, Obgyn Expert
- Kabiraj Khanal, NHSSP
- Dr Indira Basnet, NHSSP
- Dr Sushil Chandra Baral, NHSSP
- Dr Kishori Mahat, NHSSP
- Dr Ghanshyam Gautam, NHSSP
- Pradeep Paudel, NHSSP
- Dr Maureen Dar lang, NHSSP
- Kamala Shrestha, NHSSP
- Dr Anil Bahadur Shrestha, Executive Director, NSI
- Dr Kashim Shah, NSI
- Rita Pokhrel, NSI
- Ian Chandwell, NSI
- Balsundar Chashi, NSI
- Bijay Dhakal, NSI
- Janardhan Pathak, NSI
- Jot Narayan Patel, NSI
- Sushma Lama, NSI
- Sharada Shah , NSI
- Prashanta Vikram Shahi, NSI
- Dr Meera Upadhayaya, WHO Nepal
- Kimat Adhikari, WHO Nepal
- Anjana Rai, WHO Nepal
- Ambika Thapa, Technical Coordinator for MSS, MoHP, WHO Nepal/NSI/NHSSP